

Ground Floor, Tower C unit 1. Panchshil Tech Park One, Loop road, Near Don Bosco School, Yerwada Pune – 411 006, India

Tel. +91 20 6603 6000

Independent Auditor's Review Report on the Quarterly and Year to date Unaudited Standalone Financial Information of the Trust Pursuant to Regulation 23 of the SEBI (Infrastructure Investment Trusts) Regulations, 2014, as amended

Review Report to
The Board of Directors of
Edelweiss Real Assets Managers Limited
(as Investment Manager of Anzen India Energy Yield Plus Trust)

- 1. We have reviewed the accompanying statement of unaudited standalone financial information of Anzen India Energy Yield Plus Trust (the 'Trust'), consisting of Statement of profit and loss, explanatory notes thereto and additional disclosure as required in paragraph 6 of Annexure A to the SEBI Circular No. CIR/IMD/DF/127/2016 dated November 29, 2016 ("SEBI Circular") for the quarter ended December 31, 2022 and year to date from April 01, 2022 to December 31, 2022 (the "Statement") attached herewith, being submitted by Edelweiss Real Assets Managers Limited (the 'Investment Manager') pursuant to the requirements of Regulation 23 of the Securities and Exchange Board of India (Infrastructure Investment Trusts) Regulations, 2014, as amended, read with the SEBI Circular.
- 2. The Statement, which is the responsibility of the Investment Manager and has been approved by the Board of Directors of the Investment Manager, has been prepared in accordance with the recognition and measurement principles laid down in Indian Accounting Standard 34, "Interim Financial Reporting" (Ind AS 34) as prescribed in Rule 2(1)(a) of the Companies (Indian Accounting Standards) Rules, 2015 (as amended) and other accounting principles generally accepted in India, to the extent not inconsistent with the Securities and Exchange Board of India (Infrastructure Investment Trusts) Regulations, 2014, as amended, including any guidelines and circulars issued thereunder ("InvIT Regulations"). The Statement has been approved by the Board of Directors of Edelweiss Real Assets Managers Limited. Our responsibility is to express a conclusion on the Statement based on our review.
- 3. We conducted our review of the Statement in accordance with the Standard on Review Engagements (SRE) 2410, "Review of Interim Financial Information Performed by the Independent Auditor of the Entity" issued by the Institute of Chartered Accountants of India. This standard requires that we plan and perform the review to obtain moderate assurance as to whether the Statement is free of material misstatement. A review of interim financial information consists of making inquiries, primarily of Investment manager personnel responsible for financial and accounting matters and applying analytical and other review procedures. A review is substantially less in scope than an audit conducted in accordance with Standards on Auditing and consequently does not enable us to obtain assurance that we would become aware of all significant matters that might be identified in an audit. Accordingly, we do not express an audit opinion.

[THIS SPACE IS INTENTIONALLY LEFT BLANK]



4. Based on our review conducted as above, nothing has come to our attention that causes us to believe that the accompanying Statement, prepared in accordance with the recognition and measurement principles laid down in the aforesaid Indian Accounting Standards (Ind AS') as prescribed in Rule 2(1)(a) of the Companies (Indian Accounting Standards) Rules, 2015 (as amended) and other accounting principles generally accepted in India, to the extent not inconsistent with the InvIT Regulations, has not disclosed the information required to be disclosed in terms of the Regulation 23 of the SEBI (Infrastructure Investment Trusts) Regulations, 2014 as amended, read with the SEBI Circular, including the manner in which it is to be disclosed, or that it contains any material misstatement.

DACCOU

For S R B C & CO LLP Chartered Accountants

ICAI Firm registration number: 324982E/E300003

per Amit Singh

Partner Membership No.: 408869

UDIN: 23408869BGXKJP9475

Place: Pune


Date: February 13, 2023

Anzen India Energy Yield Plus Trust SEBI Registration Number: IN/InvIT/21-22/0020

UNAUDITED STANDALONE FINANCIAL RESULTS FOR THE QUARTER AND NINE MONTHS ENDED 31 DECEMBER 2022

(All amounts in INR millions, except as stated)

		(All amounts in INR mil	lions, except as stated)
Sr. No	Particulars	Quarter ended (Refer	Nine months ended
		note 2 and 3)	(Refer note 2 and 3)
		31-Dec-2022	31-Dec-2022
		Unaudited	Unaudited
1	Income		
	Revenue from operations	143.45	143.45
	Other income	29.83	29.83
	Total income	173.28	173.28
2	Expenses		
	Finance costs	53.75	53.75
	Other expenses	9.04	9.04
	Total expenses	62.79	62.79
3	Profit before tax and exceptional item (1-2)	110.49	110.49
4	Exceptional items		-
5	Profit before tax (3 ± 4)	110.49	110.49
6	Tax expense		
	(i) Current tax	11.94	11.94
	(ii) Deferred tax	-	-
7	Net profit for the period after tax (5 \pm 6)	98.55	98.55
8	Other Comprehensive Income		
	Items that will not be reclassified to profit or loss		
9	Total Comprehensive Income for the period (7 ± 8)	98.55	98.55
10	Paid up Unit Capital (Face value of Rs. 100 per unit)	15,800.00	15,800.00
11	Earnings Per Unit (Rs. per unit) (refer note D under additional disclosures)		
	i) Basic	4.46	4.46
	ii) Diluted	4.46	4.46
	Additional disclosure as per SEBI/HO/DDHS/DDHS/CIR/P/2018/71 dated April 13, 2018		
Sr. No.	Particulars	Quarter ended (Refer	Nine months ended
		note 2 and 3)	(Refer note 2 and 3)
		31-Dec-2022	31-Dec-2022
		'Vraeditet	Unaudited
1	Debt Equity Ratio (in times) (Refer note 10)	0.47	0.47
2	Debt Service Coverage Ratio (in times) (Refer note 10)	1.83	1.83
	Interest Service Coverage Ratio (in times) (Refer note 10)	1.83	1.83
	Asset cover ratio [Refer note 10]	3.13	3.13
5	Net worth [Refer note 10]	15,721.63	15,721.63





Notes

- 1 The above unaudited standalone financial results for the quarter and nine months ended 31 December 2022 has been reviewed and approved by the Audit Committee and Board of Directors of Edelweiss Real Assets Managers Limited ('Investment Manager') at its meeting held on February 13, 2023.
- 2 The unaudited standalone interim financial information comprises of the Statement of Profit and Loss and notes thereon of Anzen India Energy Yield Plus Trust (the "InvIT" or "Trust"), for the quarter and nine months ended 31 December 2022 ("Interim Financial Information"). The Interim financial Information has been prepared in accordance with recognition and measurement principles laid down in Indian Accounting Standard 34- Interim Financial Reporting (Ind AS 34), as prescribed in Rule 2(1)(a) of the Companies (Indian Accounting Standards) Rules, 2015 (as amended) and other accounting principles generally accepted in India, to the extent not inconsistent with the Securities and Exchange Board of India (Infrastructure Investment Trusts) Regulations, 2014, as amended, including any guidelines and circulars issued thereunder ("InvIT Regulations"). There are no transactions in Statement of Profit and Loss between 1 November 2021 to 10 November 2022 and accordingly comparative periods are not presented.
- 3 The Trust has acquired the entire equity share capital of Darbhanga Motihari Transmission Company Limited ('DMTCL') and NRSS XXXI(B) Transmission Limited ('NRSS') from Edelweiss Infrastructure Yield Plus ('EIYP') pursuant to share purchase agreement dated on 1 November 2022 and subsequent closing on 11 November 2022. The Trust issued its units amounting to INR 4,700 million and INR 3,600 to EIYP in exchange of 100% equity stake in DMTCL and NRSS respectively.
- 4 The Board of Directors of the Investment Manager approved a distribution of Rs. 1.24 per unit for the period from 11 November 2022 to 31 December 2022 to be paid on or before 15 days from the date of declaration.
- 5 The Trust raised funds of INR 7,500 million through initial issue of units on 11 November 2022 on private placement basis.
- 6 The Trust has allotted 7500 Secured, Rated, Listed, Redeemable, Non-Convertible Debentures of face value of INR 1 million each for an aggregate amount of INR 7,500 million on 1 December 2022 on private placement basis.
- 7 The Trust was registered as an irrevocable trust under the Indian Trusts Act, 1882 on 1 November 2021 and as an Infrastructure Investment Trust under the Securities and Exchange Board of India (Infrastructure Investment Trusts) Regulations, 2014 on 18 January 2022.
- 8 The listed Non-Convertible Debentures are secured by the following
 - (a) a first pari passu charge by way of hypothecation on all the Issuer's current assets and other assets (excluding DSR and DSRA), both present and future, including: (i) all the receivables, right, title, interest, benefits, claims and demands whatsoever of the Issuer in, to and under all the Ioans and advances extended by the Issuer to the SPVs and HoldCo(s), present and future (collectively, the "Issuer Loans"); (ii) the receivables, right, title and interest and benefits of the Issuer in, to and under all the financing agreements, deeds, documents and agreements or any other instruments (both present and future) which are now executed or may hereafter be executed by the Issuer with respect to the Issuer Loans; Step in rights on the Loans shall be with the Common
 - Security Trustee. (iii) all bank accounts of the Issuer, including but not limited to the Escrow Account and the Sub-Accounts (including Cash Trap Sub Account) (if any) (excluding the distribution account and the accounts opened to meet the debt service reserve requirements in respect of any Additional Debt) or any accounts in substitution thereof that may be opened in accordance with the Debt Securities Documents, and in all funds from time to time deposited therein (including the reserves), all designated
 - account opened with designated banks and the Permitted Investments or other securities representing all amounts credited to the Escrow Account;
 - (b) a first and exclusive charge on the DSR and DSRA to be created in favour of the Common Security Trustee for benefit of Debt Securities under this Deed, and all amounts lying therein;
 - (c) a first pari passu pledge over 100% (one hundred percent) of the equity share capital, compulsorily convertible debentures, optionally convertible debentures, non-convertible debentures and securities held by the Issuer in all the Project SPVs.
 - (d) pari passu pledge over unencumbered equity share capital, compulsorily convertible debentures, optionally convertible debentures, non-convertible debentures and securities held by the Issuer and Holdco(s) in all the Other SPVs and Holdco(s) (as applicable).
- 9 The Trust retained its credit ratings of "CRISIL AAA/Stable" from CRISIL on 23 December 2022 and "IND AAA/Stable" from India Ratings on 14 December 2022.
- 10 Formulae for computation of ratios are as follows:
- i. Asset cover = Total Assets having Pari-Passu charge/(Long Term Borrowings + Interest accrued on Long term debt)
- ii. Debt Equity Ratio = Long Term Borrowings/ (Unitholders' Equity + Retained Earnings)
- iii. Debt Service Coverage Ratio = Earnings before Interest and Tax / (Interest Expense + Principal Repayments made during the period)
- iv. Interest Service Coverage Ratio = Earnings before Interest and Tax / Interest expense
- v. Net worth = Unitholders' Equity + Retained Earnings






A) Statement of Net Distributable Cash Flows (NDCFs) of Anzen India Energy Yield Plus Trust

Description	Quarter ended (Refer note 2 and 3)	Nine months ended (Refer note 2 and 3)
	31-Dec-2022	31-Dec-2022
	Unaudited	Unaudited
Inflow from Project SPV Distributions		
Cash flows received from SPVs in the form of interest / accrued interest / additional interest	185.47	185.47
Add: Cash flows received from SPVs in the form of dividend	-	
Add: Cash flows from the SPVs towards the repayment of the debt provided to the SPVs by the	626.00	626.00
Anzen Trust and/ or redemption of debentures issued by SPVs to the Anzen Trust	Table of the same	
Add. Cash flows from the SPVs through capital reduction by way of a buy back or any other means	-	
as permitted, subject to applicable law		
Inflow from Investments / Assets		
add. Cash flows from sale of equity shares or any other investments in SPVs adjusted for amounts	-	
reinvested or planned to be reinvested		
Add: Cash flows from the sale of the SPVs not distributed pursuant to an earlier plan to reinvest,		•
or if such proceeds are not intended to be invested subsequently		
Inflow from Liabilities		
Add: Cash flows from additional borrowings (including debentures / other securities), fresh	15,000.01	15,000.01
issuance of units, etc.	1	
Other Inflows	27.00	27.98
Add: Any other income accruing at the Anzen Trust and not captured above, as deemed necessary	1	27.98
by the Investment Manager, including but not limited to interest / return on surplus cash invested		
by the Anzen Trust	15,839.46	15,839.46
Total cash inflow at the Anzen Trust level (A)	15,639.46	15,055.46
Outflow for Anzen Trust Expenses / Taxes	(117.32)	(117.32)
Less: Any payment of fees, interest and expenses incurred at the Anzen Trust, including but not limited to the fees of the Investment Manager, Project Manager, Trustee, Auditor, Valuer, Credit	1 '	(117.52
Rating Agency, etc.	İ	
Less: Income tax (if applicable) for standalone Anzen Trust and / or payment of other statutory	(11.94)	(11.94
dues	(11.54)	(11.51
Outflow for Liabilities		
Less: Repayment of third-party debt (principal) / redeemable preference shares / debentures, etc.		
net of any debt raised by refinancing of existing debt	1	
Less: Net cash set aside to comply with borrowing requirements such as DSRA, minimum cash	(155.00)	(155.00
balance, etc.		
Outflow for Assets		
Less: Amount invested in any of the SPVs	(15,071.00)	(15,071.00
Less: Amounts set aside to be invested or planned to be invested, as deemed necessary by the		
Investment Manager in compliance with the InvIT Regulations		
Less: Investments including acquisition of other SPVs		
Other Outflows	ļ	
Less: Any provision or reserve deemed necessary by the Investment Manager for expenses which	(269.67)	(269.67
may be due in future		
Add / Less: Amounts added/ retained in accordance with the transaction documents or the loan	•	
agreements in relation to the Anzen Trust		
Less: Any other expense of the Anzen Trust not captured herein as deemed necessary by the	-	
Investment Manager		
Add / Less: Any other adjustment to be undertaken by the Board to ensure that there is no double		
counting of the same item for the above calculations	(45.55-55)	(45.534.03)
Total cash outflow/retention at the Anzen Trust level (B)	(15,624.93)	(15,624.93)
Net Distributable Cash Flows (C) = (A+B)	214.53	214.53

Net Distributable Cash Flows (C) = (A+B)
No distribution has been made during the period.





B) Contingent liabilities

The Trust has no contingent liabilities as on 31 December 2022.

C) Statement of Commitments

The Trust has no commitments as on 31 December 2022.

D) Statement of Earnings per unit:

Basic earnings per unit amounts are calculated by dividing the profit for the period attributable to Unit holders by the weighted average number of units outstanding during the period.

Diluted earnings per unit amounts are calculated by dividing the profit attributable to unit holders by the weighted average number of units outstanding during the period plus the weighted average number of units that would be issued on conversion of all the dilutive potential units into unit capital.

Particulars	Quarter ended	Nine months ended
	(Refer note 2 and	(Refer note 2 and 3)
	3)	
	31-Dec-2022	31-Dec-2022
	Unaudited	Unaudited
Profit after tax for calculating basic and diluted earnings per unit attributable to unitholders	98.55	98.55
Weighted average number of units in calculating basic and diluted earnings per unit (No. in million)	22.08	22.08
Earnings Per Unit		
Basic (Rupees/unit)	4.46	4.46
Diluted (Rupees/unit)	4.46	4.46
	1	





- E) Statement of Related Party Transactions:
- List of related parties as per the requirements of Ind-AS 24 Related Party Disclosures
- Entity with control over the Trust Edelweiss Infrastructure Yield Plus
- Entity with significant influence over the Trust Sekura Energy Private Limited (SEPL) - Sponsor and Project Manager Edelweiss Real Assets Managers Limited (ERAML) - Investment Manager Edelweiss Financial Services Limited - Ultimate holding Company of ERAML
- Subsidiaries
 Darbhanga Motihari Transmission Company Limited
 NASS XXXI (B) Transmission Limited
- II. Ust of related parties as per Regulation 2(1)(2v) of the inviT Regulations
- a) Parties of Anzen India Energy Yield Plus Trust
 Sekura Energy Private Limited (SEL) Sponsor and Project manager
 Edebwelss Real Assets Managers Limited (ERAML) Investment Manager
 Axis Trustee Services Limited (ATSL) Trustee of Anzen India Energy Yield Plus Trust
- b) Promoters of the parties to specified in (a) above
 Edelweiss infrastructure Yield Plus Promoters of SEPL
 Edelweiss Securities and investments Private Limited Promoters of ERAML
 Axis Bank Limited Promoters of ATSL
- c) Directors of the parties to specified in (a) above
- j Directors of SEPL Avinash Prabhakar Rao Sushant Sujir Nayak Tharuvai Venugopai Rangaswami
- Directors of ERAML
 Venkatchafam Ramaswamy
 Subahoo Chordia
 Sunii Mitra
 Prabhakar Panda
 Ranjita Deo
 Shisa Kumar
- iii) Key Managerial Personnel of ERAMI. Ranjta Deo (Whole Time Director and Chief Investment Officer) Valbhav Doshi (Chief Financial Officer) (w.e.f. 1 February 2023) Jalpa Parekh (Company Secretary)
- lv) Directors of ATSL Deepa Rath Rajesh Kumar Dahiya Ganesh Sankaran

iii. Related party transactions

Particulars	Relationship of related party	Name of related party	Quarter ended (Refer note 2 and 3)	Hine months ended (Refer note 2 and 3)
			31-Dec-2022	31-Dec-2022
	ı		Unaudited	Unaudited
Issue of units	Promoters of SEPL	Edefweiss Infrastructure Yield Plus	9,360 00	9,380 00
issue of units	opensor and Project Manager	Sekura Energy Private Limited	2,380.00	2,380.00
Issue of units	Promoters of ATSL	Asis Bank Limited	500.00	500.00
Issue of NCD	Promoters of ATSL	Axis Bank Limited	3,000.00	3,000.00
Interest expense on NED	Prematers of ATSL	Asia Bank Umited	20.41	20.41
Interest income on Loan given	Subsidiary	Darbhanga - Motihari Transmission Company Limited	53.56	53.56
Interest income on Loan given	Subsidiary	RRSS XXXI (B) Transmission Limited	56 82	56 82
Interest income on OCD	Subsidiary	Garbhanga - Mothari Transmission Company Limited	19 90	19.90
interest income on OCD	Subsidiary	NRSS XXXI (B) Transmission Limited	400	4 00
Interest income on NCD	Subsidiary	Darbhanga - Motharl Transmission Company Limited	9.17	9.17
loan given	Subsidiary	Darbhanga - Motihari Transmission Company Limited	6,910.00	6,910.00
toan given	Subsidiary	MRSS XXXI (B) Transmission Limited	5,030 00	5,030.00
toan repaid	Subsidiary	Darbhanga - Motihari Transmission Company Limited	327.50	327.50
loan repaid	Subsidiary	MRSS XXXI (B) Transmission Limited	293 50	25 - 50
Reimbursement of expenses	Sponsor and Project Manager	Sekura Energy Private Limited	86 99	86.99
Unit placement fees	Ultimate holding Company of ERAML	Edelwriss Financial Services Limited	11 09	11.09
Arranger fees for NCD facilities	Promoters of ATSL	Aris Bank Limited	8 89	8 89
Trustee Fee	Trustee	Asis Trustoe Services Umited	0 74	0 24
Investment in Equity instruments	Subsidiary	Darbhanga - Motihari Transmission Company Limited	4,780 00	4,700 00
Investment in Equity instruments	Subsidiary	NRSS XXXI (B) Transmission Limited	3,600.00	3,600.00
Investment in OCD-Equity component*	Subsidiary	Barbhanga - Motihari Transmission Company Limited	753.00	753.00
Investment in OCD*	Subsidiary	Carbhanga Motihari Transmission Company Limited	877.10	877.10
Investment in OCD-Equity component*	Subsidiary	NRSS XXXI (B) Transmission Limited	532 87	532.87
Investment in OCD*	Subsidiary	NRSS XXXI (B) Transmission Limited	632.44	632.44
investment in NCD*	Subsidiary	Darbhanga - Mobhan Transmission Company Limited	291 00	291 00

* Purchase of OCD and NCDs of tubsidiaries from EVIP





IV. Related party balances:

neighted party baleiness.				
Particulars	Relationship of related harty	Name of related party	Quarter ended (Refer note 2 and	Nine months ended (Refer note 2 and 3)
	1		3)	
	1		31.Dec-2022	34-Dec-2022
			Unaudited	berituant
loan given	Subsidiary	Darbhanga - Mothan Transmission Company Limited	6,582.50	6,582.50
Loan given	Subsidiary	NRSS XXXI (8) Transmission Limited	4,731.50	4,731.50
Interest receivable on NCD	Subsidiary	Darbhanga - Motihari Transmission Company Limited	2.57	2.57
Reimbursement of expenses	Sponsor and Project Manager	Sekura Energy Private Limited	86.99	86.99
Unit placement fees	Ditenate holding Company of ERAML	Edelweiss Financial Services territed	11.09	11.09
Arranger fees for NCD facilities	Promoters of ATSL	Axis Bank Umited	8.89	8.89
Trustee Fee	Trustee	Axis Trustee Services Limited	0.24	0.24
Interest payable on NCD	Promoters of ATSL	Axis Bank Limited	0.66	0.66
Outstanding OCD-Equity component	Subsidiary	Darbhanga - Mothari Transmission Company Limited	753.00	753.00
Outstanding OCD	Subsidiary	Darbhanga - Motibari Transmission Company Limited	877.10	877.10
Outstanding OCD-Equity component	Subsidiary	NRSS XXXI (B) Transmission Limited	532.87	532.67
Outstanding OCD	Subtidiary	NRSS XXXI (8) Transmission Limited	632.44	632.44
Outstanding NCD	Subsidiary	Darbhanga - Motthan Transmission Company Limited	291 00	291 00

Details in respect of related party transactions involving acquisition of invit assets as required by Para 4.4(b)(iv) of Section A of Annexure A to SEBI Circular dated 20 October 2016 are as follow:

For the quarter and nine months ended 31 December 2022:
Anzen India Energy Yield Plus Trust has acquired Darbhanga - Motihari Transmission Company Umited ("DMTCL") and NRSS XXXII(B) Transmission Umited ("NRSS") from Edelweiss Infrastructure Yield Plus ("ENP") pursuant to share purchase agreement dated on 1 November 2022 and subsequent closing on 11 November 2022. The Trust issued its units amounting to INR 4,700 million and INR 3,600 to EXP in exchange of 100% equity stake in DMTCL and NRSS respectively.

Additional Action (chart				
Particulars	DMTCL	NRSS		
Enterprise value as at 30 June 2022	12,907.00	9 8 97.00		
Method of valuation	Discounted Cash Flow	Discounted Cash Flow		
Discount rate (WACC)	8 45%	B 24%		

Enterprise value as disclosed above are based solely on the fair valuation report dated 18 October 2022 of the independent valuer appointed by the investment manager under the invit Regulations.


Changes in Accounting policies
There is no change in the Accounting policy of the Trust for the quarter and nine months ended 31 December 2022.

For and behalf of the Board of Directors of Edebweiss Real Assets Managers Limited ias investment Manager of Anzen India Energy Yield Plus Trust)

lanjita Deo
Whole Time Director and Chief Investment Officer DIN No.: 09509160

Place: Mumbal Date: February 13, 2023







Chartered Accountants

Ground Floor, Tower C unit 1, Panchshil Tech Park One, Loop road, Near Don Bosco School, Yerwada Punc – 411 006, India

Tel -91 20 6603 6(ii)0

Independent Auditor's Review Report on the Unaudited Consolidated Financial Information of the Trust Pursuant to the Regulation 23 of the SEBI (Infrastructure Investment Trusts) Regulations, 2014, as amended

Review Report to
The Board of Directors
Edelweiss Real Assets Managers Limited
(as Investment Manager of Anzen India Energy Yield Plus Trust)

- 1. We have reviewed the accompanying Statement of Unaudited Consolidated Financial Information of Anzen India Energy Yield Plus Trust (the 'Trust') and its subsidiaries (the Trust and its subsidiaries together referred to as "the Group") consisting of the Consolidated Statement of profit and loss, explanatory notes thereto and the additional disclosures as required in paragraph 6 of Annexure A to the SEBI Circular No. CIR/IMD/ DF/127/2016 dated November 29, 2016 ("SEBI Circular") for the period from November 11, 2022 to December 31, 2022 (the "Statement") attached herewith, being submitted by Edelweiss Real Assets Managers Limited (the "Investment Manager") pursuant to the requirements of Regulation 23 of the Securities and Exchange Board of India (Infrastructure Investment Trusts) Regulations, 2014, as amended, read with the SEBI Circular.
- 2. This Statement, which is the responsibility of the Investment Manager and has been approved by the Board of Directors of the Investment Manager, has been prepared in accordance with the recognition and measurement principles laid down in Indian Accounting Standard 34, "Interim Financial Reporting" (Ind AS 34) as prescribed in Rule 2(1)(a) of the Companies (Indian Accounting Standards) Rules, 2015 (as amended) and other accounting principles generally accepted in India, to the extent not inconsistent with the Securities and Exchange Board of India (Infrastructure Investment Trusts) Regulations, 2014, as amended, including any guidelines and circulars issued thereunder ("InvIT Regulations"). The Statement has been approved by the Board of Directors of Edelweiss Real Assets Managers Limited. Our responsibility is to express a conclusion on the Statement based on our review.
- 3. We conducted our review of the Statement in accordance with the Standard on Review Engagements (SRE) 2410, "Review of Interim Financial Information Performed by the Independent Auditor of the Entity" issued by the Institute of Chartered Accountants of India. This standard requires that we plan and perform the review to obtain moderate assurance as to whether the Statement is free of material misstatement. A review of interim financial information consists of making inquiries, primarily of Investment Manager personnel responsible for financial and accounting matters, and applying analytical and other review procedures. A review is substantially less in scope than an audit conducted in accordance with Standards on Auditing and consequently does not enable us to obtain assurance that we would become aware of all significant matters that might be identified in an audit. Accordingly, we do not express an audit opinion.
- 4. The Statement includes the results of the following entities:
 - a. Darbhanga Motihari Transmission Company Limited
 - b. NRSS XXXI (B) Transmission Limited



5. Based on our review conducted as above, nothing has come to our attention that causes us to believe that the accompanying Statement, prepared in accordance with recognition and measurement principles laid down in the aforesaid Indian Accounting Standards ('Ind AS') as prescribed in Rule 2 (10(a) of the Companies (Indian Accounting Standards) Rules, 2015 (as amended) and offer accounting principles generally accepted in India, to the extent not inconsistent with the InvIT Regulations, has not disclosed the information required to be disclosed in terms of the Regulation 23 of the Securities and Exchange Board of India (Infrastructure Investment Trusts) Regulations, 2014, as amended read with the SEBI Circular, including the manner in which it is to be disclosed, or that it contains any material misstatement.

For S R B C & CO LLP Chartered Accountants

ICAI Firm registration number: 324982E/E300003

per Amit Singh

Partner

Membership No.: 408869 UDIN: 23408869BGXKJQ1727

Place: Pune

Date: February 13, 2023

Anzen India Energy Yield Plus Trust SEBI Registration Number: IN/InvIT/21-22/0020

UNAUDITED CONSOLIDATED FINANCIAL RESULTS FOR THE PERIOD ENDED 31 DECEMBER 2022

(All amounts in INR millions, except as stated)

Sr. No	Particulars	Period ended (Refer
0		note 2 and 3)
		31-Dec-2022
		Unaudited
1	Income	
	Revenue from contracts with customers	338.85
	Other income	32.05
	Total income	370.90
2	Expenses	
	Operation and maintenance expense	7.29
	Employee benefits expense	2.20
	Finance costs	283.08
	Depreciation expense	278.51
	Other expenses	41.54
	Total expenses	612.62
3	Loss before tax and exceptional item (1-2)	(241.72)
4	Exceptional items	
5	Loss before tax (3 ± 4)	(241.72)
6	Tax expense	
	(i) Current tax	(11.63)
	(ii) Deferred tax	
7	Net loss for the period after tax (5 ± 6)	(230.09)
8	Other Comprehensive Income	
	Items that will not be reclassified to profit or loss	0.02
9	Total Comprehensive Income for the period (7 ± 8)	(230.07)
	Loss for the period	
	Attributable to :	
	Unit holders	(230.09)
	Non- Controlling interest	
	Total comprehensive income for the period:	
	Attributable to :	
	Unit holders ,	(230.07)
	Non- Controlling interest	
	Earnings per unit (Rs. per unit) (refer note E under additional disclosures)	
	-Basic	(10.42)
	-Diluted	(10.42)

Additional disclosure as per SEBI circular SEBI/HO/DDHS/DDHS/CIR/P/2018/71 dated April 13, 2018

Sr. No.	Particulars	Period ended (Refer	
		note 2 and 3)	
		31-Dec-2022	
		Unaudited	
1	Asset Cover (in times) (Refer note 10)	3.28	
2	Debt Equity Ratio (in times) (Refer note 10)	0.48	
3	Debt Service Coverage Ratio (in times) (Refer note 10)	1.13	
4	Interest Service Coverage Ratio (In times) (Refer note 10)	1.13	
5	Net worth (INR in Million) (Refer note 10)	15,393.01	





Note

- 1 The above unaudited consolidated financial results for the period ended 31 December 2022 has been reviewed and approved by the Audit Committee and Board of Directors of Edelweiss Real Assets Managers Limited ('Investment Manager') at its meeting held on February 13, 2023.
- 2 The unaudited consolidated interim financial information comprises of the Statement of Profit and Loss and notes thereon of Anzen India Energy Yield Plus Trust (the "InvIT" or "Trust") and its subsidiaries (together the "Group"), for the period ended 31 December 2022 ("Interim Financial Information"). The Interim financial information has been prepared in accordance with recognition and measurement principles laid down in Indian Accounting Standard 34 Interim Financial Reporting (Ind AS 34), as prescribed in Rule 2(1)(a) of the Companies (Indian Accounting Standards) Rules, 2015 (as amended) and other accounting principles generally accepted in India, to the extent not inconsistent with the Securities and Exchange Board of India (Infrastructure Investment Trusts) Regulations, 2014, as amended, including any guidelines and circulars issued thereunder ("InvIT Regulations").
- 3 Anzen India Energy Yield Plus Trust has acquired the entire equity share capital of Darbhanga Motihari Transmission Company Limited ('DMTCL') and NRSS XXXI(B) Transmission Limited ('NRSS') from Edelweiss Infrastructure Yield Plus ('EIYP') pursuant to share purchase agreement dated on 1 November 2022 and subsequent closing on 11 November 2022. Accordingly, the unaudited consolidated interim financial information is presented for the period from 11 November 2022 to 31 December 2022 and comparative periods are not presented.
- 4 Pursuant to the approval of Board of Directors of the Investment Manager, the Trust has appointed Sekura Energy Private Limited ('SEPL') as Project Manager for all Project SPVs. As per the Project Implementation and Management Agreement dated 1 November 2022, the Project Manager is entitled to fees at 15% of gross operation and maintenance expenses (excluding insurance and statutory costs) incurred by each SPV per annum plus Goods and Services Tax at rate as applicable effective from the closing date i.e. 11 November 2022.
- 5 Investment manager fee has been considered based on the Investment Management Agreement dated 8 December 2021. The Investment manager fee is INR 55 million per annum plus Goods and Services Tax at rate as applicable which is allocated to each Project SPV equally.
- 6 The Board of Directors of the Investment Manager approved a distribution of Rs. 1.24 per unit for the period from 11 November 2022 to 31 December 2022 to be paid on or before 15 days from the date of declaration.
- 7 The Trust raised funds of INR 7,500 million through initial issue of units on 11 November 2022 on private placement basis.
- 8 The Trust has allotted 7500 Secured, Rated, Listed, Redeemable, Non-Convertible Debentures of face value of INR 1 million each for an aggregate amount of INR 7,500 million on 1 December 2022 on private placement basis.
- 9 The Trust was registered as an irrevocable trust under the Indian Trusts Act, 1882 on 1 November 2021 and as an Infrastructure Investment Trust under the Securities and Exchange Board of India (Infrastructure Investment Trusts) Regulations, 2014 on 18 January 2022
- 10 Formulae for computation of ratios are as follows :
 - i. Asset cover = Total Assets/(Long Term Borrowings + Interest accrued on Long term debt)
- ii. Debt Equity Ratio = Long Term Borrowings/ (Unitholders' Equity+Retained Earnings)
- iii. Debt Service Coverage Ratio = Earnings before Interest, Depreciation and Tax / (Interest Expense + Principal Repayments made during the period)
- iv. Interest Service Coverage Ratio = Earnings before Interests, Depreciation and Tax / Interest Expense
- v. Net worth = Unitholders' Equity+Retained Earnings





11 ADDITIONAL DISCLOSURES AS REQUIRED BY PARAGRAPH 6 OF ANNEXURE A TO THE SEBI CIRCULAR NO. CIR/IMD/DF/127/2016

A) Statement of Net Distributable Cash Flows (NDCFs) of Anzen India Energy Yield Plus Trust

Description	Period ended (Refer note 2 and 3) 31-Dec-2022 Unaudited
Inflow from Project SPV Distributions	
Cash flows received from SPVs in the form of interest / accrued interest / additional interest Add: Cash flows received from SPVs in the form of dividend	185.47
Add: Cash flows from the SPVs towards the repayment of the debt provided to the SPVs by the Anzen Trust and/ or redemption of debentures issued by SPVs to the Anzen Trust	626.00
Add: Cash flows from the SPVs through capital reduction by way of a buy back or any other means as permitted, subject to applicable law Inflow from Investments / Assets	
Add: Cash flows from sale of equity shares or any other investments in SPVs adjusted for amounts reinvested or planned to be reinvested	
Add: Cash flows from the sale of the SPVs not distributed pursuant to an earlier plan to reinvest, or if such proceeds are not intended to be invested subsequently Inflow from Liabilities	-
Add: Cash flows from additional borrowings (including debentures / other securities), fresh issuance of units, etc.	15,000.01
Other Inflows Add: Any other income accruing at the Anzen Trust and not captured above, as deemed necessary by the investment Manager, including but not limited to interest / return on surplus cash invested by the Anzen Trust	1
Total cash inflow at the Anzen Trust level (A)	15,839.46
Outflow for Anzen Trust Expenses / Taxes Less: Any payment of fees, interest and expenses incurred at the Anzen Trust, including but not limited to the fees of the Investment Manager, Project Manager, Trustee, Auditor, Valuer, Credit Rating	
Agency, etc. Less: Income tax (if applicable) for standalone Anzen Trust and / or payment of other statutory dues	(11.94)
Outflow for Liabilities Less: Repayment of third-party debt (principal) / redeemable preference shares / debentures, etc., net of any debt raised by refinancing of existing debt	-
Less: Net cash set aside to comply with borrowing requirements such as DSRA, minimum cash balance, etc.	(155.00)
Outflow for Assets	
Less: Amount invested in any of the SPVs	(15,071.00)
Less: Amounts set aside to be invested or planned to be invested, as deemed necessary by the Investment Manager in compliance with the InvIT Regulations	-
Less: Investments including acquisition of other SPVs Other Outflows	
Less: Any provision or reserve deemed necessary by the Investment Manager for expenses which may	(269.67)
be due in future	
Add / Less: Amounts added/ retained in accordance with the transaction documents or the loan agreements in relation to the Anzen Trust	
Less: Any other expense of the Anzen Trust not captured herein as deemed necessary by the investment Manager	-
Add / Less: Any other adjustment to be undertaken by the Board to ensure that there is no double counting of the same item for the above calculations	-
	(15,624.93)
Net Distributable Cash Flows (C) = (A+B)	214.53

^{*} No distribution has been made during the period.






B) Statement of Net Distributable Cash Flows (NDCFs) of underlying SPVs

i) Darbhanga - Motihari Transmission Company Limited ('DMTCL')

Description	Period ended (Refer note 2 and 3) 31-Dec-2022 Unaudited
Profit after tax as per profit and loss account (standalone) (A)	(111.81)
Reversal of Distributions charged to P&L	
Add: Interest (including interest on unpaid interest, if any) on loans availed from / debentures issued to	81.84
the Anzen Trust, as per profit and loss account	
Adjustment of Non-cash items	
Add: Depreciation, impairment (in case of impairment reversal, same will be deducted) and	89.31
amortisation as per profit and loss account.	
Add / less: Any other item of non-cash expense / non-cash income (net of actual cash flows for these	.
items), including but not limited to	
 Any decrease/increase in carrying amount of an asset or a liability recognised in profit and loss 	(0.64)
account on measurement of the asset or the liability at fair value;	
 Interest cost as per effective interest rate method (difference between accrued and actual paid); 	75.26
Deferred tax, lease rents, provisions, etc.	3.69
Adjustments for Assets on Balance Sheet	
Add / less: Decrease / increase in working capital	287.26
Add / less: Loss / gain on sale of assets / investments	(3.67)
Add: Net proceeds (after applicable taxes) from sale of assets / investments adjusted for proceeds	
reinvested or planned to be reinvested.	
Add: Net proceeds (after applicable taxes) from sale of assets / investments not distributed pursuant to	-
an earlier plan to reinvest, if such proceeds are not intended to be invested subsequently.	
Less: Capital expenditure, if any.	(4.09)
Less: Investments made in accordance with the investment objective, if any.	
Adjustments for Liabilities on Balance Sheet	
Less: Repayment of third-party debt (principal) / redeemable preference shares / debentures, etc., net of any debt raised by refinancing of existing debt.	-
Less: Net cash set aside to comply with borrowing requirements such as DSRA, minimum cash balance,	-
etc. Add: Proceeds from additional borrowings (including debentures / other securities), fresh issuance of	-
equity shares / preference shares, etc.	
Less: Payment of any other liabilities (not covered under working capital)	
Other Adjustments	
Less: Any provision or reserve deemed necessary by the Investment Manager for expenses / liabilities	-
which may be due in future.	
Add / less: Amounts added or retained in accordance with the transaction documents or the loan	(280.77)
agreements in relation to the SPVs.	
Add / less: Any other adjustment to be undertaken by the Board to ensure that there is no double	:
counting of the same item for the above calculations.	
Add: Such portion of the existing cash balance available, if any, as deemed necessary by the investment	
Manager in line with the InvIT Regulations.	
Total Adjustments (B)	248.19
Net Distributable Cash Flows (C) = (A+B)	136.38

^{*} During the period INR 137.46 millions distributed to Anzen





Description	Period ended (Refer note 2 and 3)
	31-Dec-2022 Unaudited
Profit after tax as per profit and loss account (standalone) (A)	(89.41)
Reversal of Distributions charged to P&L	
Add: Interest (including interest on unpaid interest, if any) on loans availed from / debentures issued to	72.73
the Anzen Trust, as per profit and loss account	
Add Description impriment (in second invariant and a second invarian	F0.67
Add: Depreciation, impairment (in case of impairment reversal, same will be deducted) and	50.67
amortisation as per profit and loss account. Add / less: Any other item of non-cash expense / non-cash income (net of actual cash flows for these	_
items), including but not limited to	•
 Any decrease/increase in carrying amount of an asset or a liability recognised in profit and loss 	0.37
account on measurement of the asset or the liability at fair value;	0.57
• Interest cost as per effective interest rate method (difference between accrued and actual paid);	58.5
Deferred tax, lease rents, provisions, etc.	1.19
Adjustments for Assets on Balance Sheet	
Add / less: Decrease / increase in working capital	167.62
Add / less: Loss / gain on sale of assets / investments	(2.42)
Add: Net proceeds (after applicable taxes) from sale of assets / investments adjusted for proceeds	
reinvested or planned to be reinvested.	
Add: Net proceeds (after applicable taxes) from sale of assets / investments not distributed pursuant to	-
an earlier plan to reinvest, if such proceeds are not intended to be invested subsequently.	
Less: Capital expenditure, if any.	-
Less: Investments made in accordance with the investment objective, if any.	-
Adjustments for Liabilities on Balance Sheet	
Less: Repayment of third-party debt (principal) / redeemable preference shares / debentures, etc., net	-
of any debt raised by refinancing of existing debt.	
Less: Net cash set aside to comply with borrowing requirements such as DSRA, minimum cash balance, etc.	-
Add: Proceeds from additional borrowings (including debentures / other securities), fresh issuance of	
equity shares / preference shares, etc.	
Less: Payment of any other liabilities (not covered under working capital)	-
Other Adjustments	
Less: Any provision or reserve deemed necessary by the Investment Manager for expenses / liabilities	
which may be due in future.	
Add / less: Amounts added or retained in accordance with the transaction documents or the loan	(142.47)
agreements in relation to the SPVs.	
Add / less: Any other adjustment to be undertaken by the Board to ensure that there is no double	-
counting of the same item for the above calculations.	
Add: Such portion of the existing cash balance available, if any, as deemed necessary by the Investment	•
Manager in line with the InvIT Regulations.	
Total Adjustments (B)	206.19
Net Distributable Cash Flows (C) = (A+B)	116.78

Net Distributable Cash Flows (C) = (A+B)

* During the period INR 123.01 millions distributed to Anzen





C) Contingent liabilities

Particulars	As at 33
	December 2022
	Unaudited
Other matters (refer note below)	63.65

- i) During the financial year 2016-17, land owners have filed a case with the District Court, Ludhiana, Punjab towards compensation for the value of land over which the transmission line is passing. The Group is of the view that required amount of compensation to these landowners have already been paid and no further compensation is payable. Based on the legal advice, the Group does not anticipate any liability against the same and has disclosed a contingent liability of INR 61.65 million.
- During the financial year 2020-21, land owners have filed a case with the Civil Court, Pehowa, Haryana towards compensation for costs incurred on account of transmission line passing. The Group is of the view that required amount of compensation to these landowners have already been paid and no further compensation is payable. Based on the legal advice, the Group does not anticipate any liability against the same and has disclosed a contingent liability of INR 2 million.

D) Statement of Commitments

The Group has entered into transmission services agreement (TSA) with long term transmission customers pursuant to which the Group has to transmit power of contracted capacity and ensure minimum availability of transmission line over the period of the TSA. The TSA contains provision for penalties in case of certain defaults.

E) Statement of Earnings per unit:

Basic earnings per unit amounts are calculated by dividing the loss for the period attributable to Unit holders by the weighted average number of units outstanding during the period.

Diluted earnings per unit amounts are calculated by dividing the loss attributable to unit holders by the weighted average number of units outstanding during the period plus the weighted average number of units that would be issued on conversion of all the dilutive potential units into unit capital.

Particulars	Period ended (Refer note 2 and 3) 31-Dec-2022 Unaudited
Loss after tax for calculating basic and diluted EPU attributable to unitholders	(230.09)
Weighted average number of units in calculating basic and diluted EPU (No. in million)	22.08
Earnings Per Unit (not annualised)	
Basic (Rupees/unit)	(10.42)
Diluted (Rupees/unit)	(10.42)





F) Statement of Related Party Transactions:

1. List of related parties as per the requirements of Ind-AS 24 - Related Party Disclosures

a) Entity with control over the Trust

Edelweiss Infrastructure Yield Plus

b) Entity with significant influence over the Trust

Sekura Energy Private Limited (SEPL) - Sponsor and Project Manager Edelweiss Real Assets Managers Limited (ERAML) - Investment Manager Edelweiss Financial Services Limited - Ultimate holding company of ERAML

II. List of related parties as per Regulation 2(1)(zv) of the InviT Regulations

a) Parties of Anzen India Energy Yield Plus Trust

Sekura Energy Private Limited (SEPL) - Sponsor and Project manager Edelweiss Real Assets Managers Limited (ERAML) - Investment Manager Axis Trustee Services Limited (ATSL) - Trustee of Anzen India Energy Yield Plus Trust

b) Promoters of the parties to specified in (a) above

Edelweiss Infrastructure Yield Plus Edelweiss Securities and Investments Private Limited Axis Bank Limited Promoters of SEPL Promoters of ERAML Promoters of ATSL

c) Directors of the parties specified in (a) above

i) Directors of SEPL

Avinash Prabhakar Rao Sushant Sujir Nayak Tharuvai Venugopal Rangaswami

ii) Directors of ERAML

Venkatchalam Ramaswamy Subahoo Chordia Sunil Mitra Prabhakar Panda Ranjita Deo Shiva Kumar

iii) Key Managerial Personnel of ERAML

Ranjita Deo (Whole Time Director and Chief Investment Officer) Vaibhav Doshi (Chief Financial Officer) (w.e.f. 1 February 2023) Jalpa Parekh (Company Secretary)

lv) Directors of ATSL

Deepa Rath Rajesh Kumar Dahiya Ganesh Sankaran





III. Related party transactions:

Particulars	Period ended (Refer note 2 and 3) 31-Dec-2022 Unaudited
Issue of units	
Edelweiss Infrastructure Yield Plus	9,380.00
Sekura Energy Private Limited	2,380.00
Axis Bank Limited	500.00
Issue of NCD	
Axis Bank Limited	3,000.00
Interest expense on NCD	
Axis Bank Limited	20.41
Project Implementation and Management Sekura Energy Private Limited	5.33
Shared service cost Sekura Energy Private Limited	5.23
Unit placement fees	
Edelweiss Financial Services Limited	11.09
Arranger fees for NCD facilities Axis Bank Limited	8.89
Reimbursement of expenses	
Sekura Energy Private Limited Avinash Prabhakar Rao	87.14 0.00*
Investment management fees Edelweiss Real Assets Managers Limited	8.18
Trustee fees Axis Trustee Services Limited	0.24

IV. Related party balances:

Particulars	As at December 31, 2022 Unaudited
Reimbursement of expenses payable	
Sekura Energy Private Limited	86.99
Arranger fees for NCD facilities	
Axis Bank Limited	8.89
Project Implementation and Management fees payable	ĺ
Sekura Energy Private Limited	10.31
Shared service cost	
Sekura Energy Private Limited	5.23
Unit placement fees	
Edelweiss Financial Services Limited	11.09
Investment management fees	
Edelweiss Real Assets Managers Limited	8.18
Other payable as per Share Purchase Agreement	
Edelweiss Infrastructure Yield Plus	1,116.67
Interest payable on NCD	
Axis Bank Limited	0.66
Trustee fees payable	
Axis Trustee Services Limited	0.24

<sup>1,116.67

0.66</sup>Mumbai

^{*} amounts below INR 0.01 millions



Details in respect of related party transactions involving acquisition of InvIT assets as required by Para 4.4(b)(iv) of Section A of Annexure A to SEBI Circular dated 20 October 2016 are as follow:

For the period ended 31 December 2022:

No acquisition during the period ended 31 December 2022.

12 Changes in Accounting policies

There is no change in the Accounting policy of the Group for the period ended 31 December 2022.

For and behalf of the Board of Directors of Edelweiss Real Assets Managers Limited (as Investment Manager of Anzen India Energy Yield Plus Trust)

Ranjita Deo

Whole Time Director and Chief Investment Officer

DIN No. : 09609160 Place: Mumbai

Date: February 13, 2023



