

ERAML/ANZEN/2023-24/16

May 25, 2023

BSE Limited	National Stock Exchange of India Limited
P J Towers,	Exchange Plaza, Bandra Kurla Complex,
Dalal Street,	Bandra (E),
Fort, Mumbai – 400 001.	Mumbai – 400 051.
Scrip Code: 543655, 974399, 974400	Symbol: ANZEN

Dear Sir/Madam,

Sub: Intimation of outcome of the Meeting of Board of Directors of Edelweiss Real Assets Managers Limited (the "Investment Manager of Anzen India Energy Yield Plus Trust") held on May 25, 2023.

Please note that, in compliance with the applicable provisions of the Securities and Exchange Board of India (Infrastructure Investment Trusts) Regulations, 2014 read with circulars and guidelines issued thereunder from time to time ("InvIT Regulations"), the Board of Directors of Edelweiss Real Assets Managers Limited, ("ERAML"), in ERAML's capacity as the Investment Manager of Anzen India Energy Yield Plus Trust ("Anzen") at its meeting held on Thursday, May 25, 2023, has considered and approved the following matters:

1. Audited standalone and consolidated financial information ("Financial information") of Anzen for the financial year ended March 31, 2023;

Further, please note that the financial information of the Investment Manager is not disclosed as there is no material erosion in the net worth.

2. Declaration of total distribution of Rs. 38,23,60,000/- payable to the unitholders of Anzen for the quarter ended March 31, 2023. The breakup of the same is as under:

Particulars	Amount
Interest	2.35
Principal repayment	0.04
Other income	0.03
Total per unit distribution	2.42

Please note that Friday, June 2, 2023, has been fixed as the Record Date for the purpose of the payment of above distribution to the Unitholders which will be paid on or before June 8, 2023.





The meeting of the Board of Directors of the Investment Manager commenced at 03.30 pm and concluded at 06.00 pm.

Request you to take note of the same.

Thanking you,

For ANZEN INDIA ENERGY YIELD PLUS TRUST

(acting through its Investment Manager Edelweiss Real Assets Managers Limited)

JALPA PAREKH COMPANY SECRETARY & COMPLIANCE OFFICER

ACS 44507

CC:

Axis Trustee Services Limited

Axis House, Bombay Dyeing Mills Compound Pandurang Budhkar Marg, Worli,

Mumbai - 400 025

Catalyst Trusteeship Limited

Windsor, 6th Floor, Office No - 604, C.S.T. Road, Kalina, Santacruz (East), Mumbai - 400 098

Encl: As above





Ground Floor Panchshil Tech Park, Yerwada (Near Don Bosco School) Pune - 411 006, India

Tel: +91 20 6603 6000

INDEPENDENT AUDITOR'S REPORT

To the Unit holders of Anzen India Energy Yield Plus Trust

Report on the Audit of the Standalone Financial Statements

Opinion

We have audited the accompanying standalone financial statements of Anzen India Energy Yield Plus Trust ("the InvIT"), which comprise the Balance sheet as at March 31, 2023, the Statement of Profit and Loss, including the statement of Other Comprehensive Income, the Statement of Changes in Unit Holders' Equity and the Statement of Cash Flow for the year then ended, the Statement of Net Assets at fair value as at March 31, 2023, the Statement of Total Returns at fair value, the Statement of Net Distributable Cash Flows ('NDCFs') of the InvIT for the year then ended, and a summary of significant accounting policies and other explanatory notes (hereafter referred to as "the standalone financial statements").

In our opinion and to the best of our information and according to the explanations given to us, the aforesaid standalone financial statements give the information required by the Securities and Exchange Board of India (Infrastructure Investment Trusts) Regulation, 2014 as amended including any guidelines and circulars issued thereunder (the "InvIT Regulations"), in the manner so required and give a true and fair view in conformity with the accounting principles generally accepted in India, to the extent inconsistent with InvIT Regulations, of the state of affairs of the InvIT as at March 31, 2023, its profit including other comprehensive income, its cash movements and its movement of the unit holders' funds for the year ended March 31, 2023, its net assets at fair value as at March 31, 2023, its total returns at fair value and the net distributable cash flows of the InvIT for the year ended March 31, 2023.

Basis for Opinion

We conducted our audit of the standalone financial statements in accordance with the Standards on Auditing (SAs), issued by the Institute of Chartered Accountants of India. Our responsibilities under those Standards are further described in the 'Auditor's Responsibilities for the Audit of the Standalone Financial Statements' section of our report. We are independent of the InvIT in accordance with the 'Code of Ethics' issued by the Institute of Chartered Accountants of India together with the ethical requirements that are relevant to our audit of the financial statements under the provisions of the InvIT Regulations, and we have fulfilled our other ethical responsibilities in accordance with these requirements and the Code of Ethics. We believe that the audit evidence we have obtained is sufficient and appropriate to provide a basis for our audit opinion on the standalone financial statements.

Key Audit Matters

Key audit matters are those matters that, in our professional judgment, were of most significance in our audit of the standalone financial statements for the financial year ended March 31, 2023. These matters were addressed in the context of our audit of the standalone financial statements as a whole, and in forming our opinion thereon, and we do not provide a



SRBC&COLLP

separate opinion on these matters. For each matter below, our description of how our audit addressed the matter is provided in that context.

We have determined the matters described below to be the key audit matters to be communicated in our report. We have fulfilled the responsibilities described in the Auditor's responsibilities for the audit of the standalone financial statements section of our report, including in relation to these matters. Accordingly, our audit included the performance of procedures designed to respond to our assessment of the risks of material misstatement of the standalone financial statements. The results of our audit procedures, including the procedures performed to address the matters below, provide the basis for our audit opinion on the accompanying standalone financial statements.

Key audit matters

How our audit addressed the key audit matter

<u>Impairment of investments in subsidiaries and loans given to subsidiaries</u> (as described in Note 19 of the standalone financial statements)

The InvIT has significant investments in subsidiaries and has granted loans to its subsidiaries amounting to INR 22,700.41 million as at March 31, 2023. The value of investments and loans in aggregate comprise 97% of total assets in the Balance Sheet.

The subsidiaries are in the business of owning and maintaining transmission assets and have entered into Transmission Services Agreement ("TSA") with Long Term Transmission Customers ("LTTC").

At each reporting period end, management assesses the existence of impairment indicators of investments in subsidiaries and loans given to subsidiaries. In case of existence of impairment indicators, the investment and loan balances are subjected to impairment test, where the fair value of the subsidiary is compared with the value of investments and loans given to such subsidiaries.

The processes and methodologies for assessing and determining the fair value of the subsidiary is based on Our audit procedures included, among others, the following:

- Read the policy, evaluated the design and tested the operating effectiveness of controls over assessment of impairment of investments in subsidiaries and loans to subsidiaries and the assumptions used by management.
- Obtained and read the valuation report of the InvIT's independent valuation expert, and assessed the expert's competence, capability and objectivity.
- Involved our subject matter experts to perform an independent review of methodology, estimates and key assumptions (weighted average cost of capital, debt equity ratio, forecast period, terminal growth rate) used in the valuation by the Company's independent valuation expert.
- Tested on sample basis that the tariff revenues considered in the respective valuation models are in agreement with TSAs / tariff orders and evaluated the reasonableness of cost and revenue attributes considered in forecast.
- Tested completeness, arithmetical accuracy and validity of the data used in the calculations.



Key audit matters How our audit addressed the key audit matter complex assumptions, that by their nature imply the use of management's judgment, in particular Evaluated the adequacy of disclosures included with reference to identification of in the standalone financial statements. forecast of future cash flows relating to the period covered by the respective subsidiary's transmission license, debt equity ratio, cost of debt, cost of equity, residual value, etc. Considering the judgment involved in determination of fair values due to inherent uncertainty and complexity

Classification of unit holders' funds as equity

of the assumptions used in

determination of fair values, this is considered as a key audit matter.

(as described in Note 19 of the standalone financial statements)

The InvIT is required to distribute to Unitholders not less than ninety percent of its net distributable cash flows for each financial year. Accordingly, a portion of the unitholders' funds contains a contractual obligation of the Trust to pay to its Unitholders cash distributions. The Unitholders' funds could therefore have been classified as compound financial instrument which contains both equity and liability components in accordance with Ind AS 32 - Financial Instruments: Presentation. However, in accordance with SEBI Circulars No. CIR/IMD/DF/114/2016 dated October 20, 2016 and No. CIR/IMD/DF/127/2016 dated November 29, 2016 ("SEBI Circulars") issued under the InvIT Regulations, the unitholders' funds have been classified as equity in order to comply with the mandatory requirements of Section H of

Our audit procedures included, among others:

- Obtained and read the requirements for classification of financial liability and equity under Ind AS 32 - Financial Instruments: Presentation and evaluated the provisions of SEBI Circulars for classification/presentation of unit holders' funds in the financial statements of an Infrastructure Investment Trust.
- Evaluated the disclosures included in the standalone financial statements for compliance with the relevant requirements of InvIT regulations.



Key audit matters Annexure A to the SEBI Circular dated October 20, 2016 dealing with the minimum disclosures for key financial statements. Considering the judgment required for classification of unit holders' funds as equity and liability, this is considered as a key audit matter.

<u>Disclosures relating to Statement of Net Assets at Fair Value and Statement of Total</u>
<u>Returns at Fair Value as per InvIT regulations</u>

(as described in Note 19 of the standalone financial statements)

The InvIT is required to disclose
Statement of Net Assets at Fair Value
and Statement of Total Returns at
Fair Value pursuant to SEBI circulars
issued under the InvIT regulations
which requires fair valuation of the
assets. Such fair valuation has been
carried out by the independent valuer
appointed by the InvIT.

For the purpose of the above, fair value is determined by forecasting and discounting future cash flows.

The processes and methodologies for assessing and determining the fair value is based on complex assumptions, that by their nature imply the use of the management's judgment, in particular with reference to identification of forecast of future cash flows relating to the period covered by the respective subsidiary's transmission license, debt equity ratio, cost of debt, cost of equity, residual value, etc.

Considering the judgment involved in determination of fair values due to inherent uncertainty and complexity of the assumptions used in Our audit procedures included, among others, the following:

- Read the requirements of InvIT regulations for disclosures relating to Statement of Net Assets at Fair Value and Statement of Total Returns at Fair Value.
- Read the policy, evaluated the design and tested the operating effectiveness of controls over assessment of fair value and the assumptions used by management.
- Read the policy, evaluated the design and tested the operating effectiveness of controls over preparation statement of Net Assets at Fair Value and Statement of Total Returns at Fair Value as per InvIT regulations and the assumption used by management.
- Obtained and read the valuation report of the InvIT's independent valuation expert, and assessed the expert's competence, capability and objectivity.
- Involved our subject matter experts to perform an independent review of methodology, estimates and key assumptions (weighted average cost of capital, debt equity ratio, forecast period, terminal growth rate) used in the valuation by the Company's independent valuation expert.





Chartered	Accountants
-----------	-------------

Key audit matters	How our audit addressed the key audit matter	
determination of fair values, this is considered as a key audit matter.	Tested on sample basis that the tariff revenues considered in the respective valuation models are in agreement with TSAs / tariff orders and evaluated the reasonableness of cost and revenue attributes considered in forecast.	
	Tested completeness, arithmetical accuracy and validity of the data used in the calculations.	
	• Evaluated the adequacy of disclosures included in the standalone financial statements.	

Other Information

The Management of Edelweiss Real Assets Managers Limited (the "Investment Manager") is responsible for the other information. The other information comprises the information included in the Annual report, but does not include the standalone financial statements and our auditor's report thereon. The Annual report is expected to be made available to us after the date of auditor's report.

Our opinion on the standalone financial statements does not cover the other information and we do not express any form of assurance conclusion thereon.

In connection with our audit of the standalone financial statements, our responsibility is to read the other information identified above when it becomes available and, in doing so, consider whether such other information is materially inconsistent with the standalone financial statements or our knowledge obtained in the audit or otherwise appears to be materially misstated.

When we read the Annual report, if we conclude that there is a material misstatement therein, we are required to communicate the matter to those charged with governance.

Responsibilities of Management for the Standalone Financial Statements

The Management of the Investment Manager ('the Management') is responsible for the preparation of these standalone financial statements that give a true and fair view of the financial position as at March 31, 2023, financial performance including other comprehensive income, cash flows and the movement of the unit holders' funds for the year ended March 31, 2023, the net assets at fair value as at March 31, 2023, the total returns at fair value of the InvIT and the net distributable cash flows of the InvIT for the year ended March 31, 2023 in accordance with the requirements of the InvIT Regulations, the Indian Accounting Standards (Ind AS) as defined in Rule 2(1)(a) of the Companies (Indian Accounting Standards) Rules, 2015 (as amended) and other accounting principles generally accepted in India, to the extent





not inconsistent with InvIT Regulations. This responsibility also includes the design, implementation and maintenance of adequate controls for ensuring the accuracy and completeness of the accounting records, relevant to the preparation and presentation of the standalone financial statements that give a true and fair view and are free from material misstatement, whether due to fraud or error.

In preparing the standalone financial statements, management is responsible for assessing the ability of InvIT to continue as a going concern, disclosing, as applicable, matters related to going concern and using the going concern basis of accounting unless management either intends to liquidate the InvIT or to cease operations, or has no realistic alternative but to do so.

The Management is also responsible for overseeing the InvIT's financial reporting process.

Auditor's Responsibilities for the Audit of the Standalone Financial Statements

Our objectives are to obtain reasonable assurance about whether the standalone financial statements as a whole are free from material misstatement, whether due to fraud or error, and to issue an auditor's report that includes our opinion. Reasonable assurance is a high level of assurance, but is not a guarantee that an audit conducted in accordance with SAs will always detect a material misstatement when it exists. Misstatements can arise from fraud or error and are considered material if, individually or in the aggregate, they could reasonably be expected to influence the economic decisions of users taken on the basis of these standalone financial statements.

As part of an audit in accordance with SAs, we exercise professional judgment and maintain professional skepticism throughout the audit. We also:

- Identify and assess the risks of material misstatement of the standalone financial statements, whether due to fraud or error, design and perform audit procedures responsive to those risks, and obtain audit evidence that is sufficient and appropriate to provide a basis for our opinion. The risk of not detecting a material misstatement resulting from fraud is higher than for one resulting from error, as fraud may involve collusion, forgery, intentional omissions, misrepresentations, or the override of internal control.
- Obtain an understanding of internal control relevant to the audit in order to design audit procedures that are appropriate in the circumstances, but not for the purpose of expressing an opinion on the effectiveness of the InvIT's internal control.
- Evaluate the appropriateness of accounting policies used and the reasonableness of accounting estimates and related disclosures made by management.
- Conclude on the appropriateness of management's use of the going concern basis of accounting and, based on the audit evidence obtained, whether a material uncertainty exists related to events or conditions that may cast significant doubt on the InvIT's ability to continue as a going concern. If we conclude that a material uncertainty exists, we are required to draw attention in our auditor's report to the related disclosures in the financial statements or, if such disclosures are inadequate, to modify our opinion. Our conclusions are based on the audit evidence obtained up to the date of our auditor's report. However, future events or conditions may cause the InvIT to cease to continue as a going concern.



SRBC&COLLP

Chartered Accountants

Evaluate the overall presentation, structure and content of the standalone financial statements, including the disclosures, and whether the standalone financial statements represent the underlying transactions and events in a manner that achieves fair presentation.

We communicate with those charged with governance regarding, among other matters, the planned scope and timing of the audit and significant audit findings, including any significant deficiencies in internal control that we identify during our audit.

We also provide those charged with governance with a statement that we have complied with relevant ethical requirements regarding independence, and to communicate with them all relationships and other matters that may reasonably be thought to bear on our independence, and where applicable, related safeguards.

From the matters communicated with those charged with governance, we determine those matters that were of most significance in the audit of the standalone financial statements for the financial year ended March 31, 2023 and are therefore the key audit matters. We describe these matters in our auditor's report unless law or regulation precludes public disclosure about the matter or when, in extremely rare circumstances, we determine that a matter should not be communicated in our report because the adverse consequences of doing so would reasonably be expected to outweigh the public interest benefits of such communication.

Other Matter

The financial statements of the InvIT for the period ended from November 1, 2021 to March 31, 2022 included as comparative financial information in the accompanying standalone financial statements, have been approved by the Investment Manager's Board of Directors, but have not been subject to audit.

Report on Other Legal and Regulatory Requirements

Based on our audit, we report that:

- (a) We have sought and obtained all the information and explanations which to the best of our knowledge and belief were necessary for the purposes of our audit;
- (b) The Balance Sheet and the Statement of Profit and Loss are in agreement with the books of account;

[THIS SPACE INTENTIONALLY LEFT BLANK]



Chartered Accountants

(c) In our opinion, the aforesaid standalone financial statements comply with the Accounting Standards (Ind AS) and/or any addendum thereto as defined in Rule 2(1)(a) of the Companies (Indian Accounting Standards) Rules, 2015, as amended, to the extent not inconsistent with the InvIT Regulations.

For S R B C & CO LLP Chartered Accountants

ICAI Firm Registration Number: 324982E/E300003

per Amit Singh

Partner

Membership Number: 408869 UDIN: 23408869BGXKKS1950

Place of Signature: Pune Date: May 25, 2023



Anzen India Energy Yield Plus Trust Standalone Balance Sheet as at March 31, 2023 All amounts in Rupees million unless otherwise stated

Particulars	Notes .	As at March 31, 2023	As at March 31, 2022 (Refer Note 30)
ASSETS			
(1) Non-current assets	1		
(a) Financial assets			
(i) Investments	3	11,386.41	
(ii) Loans	4	11,314.00	a a
(iii) Other financial assets	5	0.75	
(b) Income tax assets (net)		1.92	
Total non-current assets		22,703.08	·
(2) Current assets			
(a) Financial assets		1	
(i) Investments	3	472.84	
(ii) Cash and cash equivalents	6	4.10	
(iii) Bank balances other than (6) above	7	176.24	
(iv) Other financial assets	5	0.11	
Total current assets		653.29	
Total assets		23,356.37	
EQUITY AND LIABILITIES			
EQUITY		V.	
(a) Unit capital	8	15,624.79	
(b) Other equity	9	272.87	•
Total equity		15,897.66	
LIABILITIES			
(1) Non-current liabilities			
(a) Financial liabilities		1	
(i) Borrowings	10	7,416.24	
Total non-current liabilities		7,416.24	
(2) Current liabilities			
(a) Financial liabilities		1	
(i) Trade payables		1	
(a) total outstanding dues of micro and small enterprises		- 1	
(b) total outstanding dues of creditors other than micro enterprises			
and small enterprises	11	23.86	
(ii) Other financial liabilities	12	1.67	
(b) Other current liabilities	13	16.94	
Total current liabilities		42.47	
Catal and to and the little		77.255.27	
Total equity and liabilities		23,356.37	

Summary of significant accounting policies.

2

The accompanying notes are an integral part of the standalone financial statements.

As per our report of even date

For S R B C & CO LLP

Chartered Accountants Firm Registration No: 324982E/E300003

perAmit Singh

Partner

Membership Number: 408869

Place : Pune Date: May 25, 2023 For and on behalf of the Board of Directors of **Edelweiss Real Assets Managers Limited**

(As Investment Manager to Anzen India Energy Yield Plus Trust)

PA Ranjita Deo

CIO & Whole-time Director DIN No. : 09609160

Vaibhav Doshi Chief Financial Officer

AParences Jalpa Parekh

Company Secretary Membership Number: A44507

Place : Mumbai Date: May 25, 2023





Anzen India Energy Yield Plus Trust Standalone Statement of Profit and Loss for the year ended March 31, 2023 All amounts in Rupees million unless otherwise stated

Particulars	Notes	Year ended March 31, 2023	For the period from November 01,2021 to March 31, 2022 (Refer Note 30)
INCOME			
Revenue from operations	14	668.29	
Interest income on investment in fixed deposits		13.49	
Income from investment in mutual funds		24.33	
Total income		706.11	•
EXPENSES			
Finance costs	15	210.31	
Legal and professional fees		1.11	4
Annual listing fee		2.62	•
Rating fee	1 1	2.66	
Valuation expenses		0.90	
Trustee fee	1 1	0.64	
Audit fees			
- Statutory audit fees	1 1	2.97	
- Other services (including certification)		0.15	3
Other expenses	16	0.91	
Total expenses		222.27	•
Profit before tax		483.84	
Tax expense:			
(i) Current tax	17	15.05	<u>-</u>
(ii) Deferred tax		-	-
Profit for the year [A]		468.79	
Other Comprehensive Income			
Items that will not be reclassified to profit or loss in subsequent periods	1 1	.	· ·
tems that will be reclassified to profit or loss in subsequent periods		-	
Total other comprehensive income for the year, net of tax [B]		•	
Total comprehensive income for the year, net of tax [A+B]		468.79	
Earnings per unit (Rs. per unit)			
Basic and diluted	18	7.68	

Summary of significant accounting policies

2

The accompanying notes are an integral part of the standalone financial statements.

As per our report of even date

For 5 R B C & CO LLP

Chartered Accountants

Firm Registration No: 324982E/E300003

pel Amit Singh Partner

Membership Number: 408869

Place : Pune Date: May 25, 2023 For and on behalf of the Board of Directors of **Edelweiss Real Assets Managers Limited** (As Investment Manager to Anzen India Energy Yield Plus Trust)

Ranjita Deo CIO & Whole-time Director

DIN No.: 09609160

Po

Parekh Jalpa Parekh Company Secretary Membership Number: A44507

Place : Mumbai Date: May 25, 2023



Vaibhav Doshi

Chief Financial Officer

Particulars	Year ended March 31, 2023	For the period from November 01,2021 to March 31, 2022 (Refer Note 30)
Cash flow from operating activities	<u> </u>	
Profit before tax	483.84	*
Adjustments to reconcile profit/(loss) before tax to net cash flows:	111	
Interest income on investment in fixed deposits	(13.49)	•
Income from investment in mutual funds	(24.33)	-
Finance costs	210.31	*
Interest income on loans given to subsidiaries	(556.74)	•
Finance income on non-convertible debentures	(20.65)	-
Finance income on optionally-convertible debentures	(90.90)	÷
Operating loss before working capital changes	(11.96)	*
Working capital adjustment		
(Increase) / Decrease in other assets	(0.75)	-
Increase / (Decrease) in trade payables	23.86	•
Increase / (Decrease) in other current liabilities	16.93	-
Cash flow generated from operations	28.08	*
Income tax (paid) / refund received (net)	(16.97)	-
Net cash flow from operating activities [A]	11.11	-
Cash flow from investing activities		
Purchase of OCD of subsidiaries	(2,840.00)	~
Purchase of NCD of subsidiary	(291.00)	
Loan given to subsidiaries	(11,940.00)	•
Loan repaid by subsidiaries	626.00	
Proceeds from maturity of fixed deposits	8,752.17	
Investment in fixed deposits	(8,928.41)	•
Investment in mutual funds	(6,318.56)	
Proceeds from sale of investment in mutual funds	5,870.05	•
Interest received on loan given to subsidiaries	556.74	*
Interest received on Optionally convertible debentures	135.49	*
Interest received on Non convertible debentures	20.65	*
Interest received on investment in fixed deposits	13.38	•
Net cash flow used in investing activities [B]	(14,343.49)	
Cash flow from financing activities		
Proceeds from issue of Unit capital*	7,500.00	*
Proceeds from non convertible debentures	7,500.00	-
Payment of Unit issue expenses	(175.21)	
Payment of Interest on non convertible debentures	(292.39)	
Payment of distributions to unitholders	(195.92)	*
Net cash flow from financing activities [C]	14,336.48	
Net increase / (decrease) in cash and cash equivalents [A+B+C]	4.10	· •
Cash and cash equivalents at the beginning of the year	•	•
Cash and cash equivalents at the end of the year	4.10	

^{*}The Trust has issued its units amounting to Rs. 8,300 million in exchange of the equity shares of NRSS and DMTCL. The same has not been reflected in cash flow since it was a non-cash transaction.

Components of cash and cash equivalents:	Year ended March 31, 2023	For the period from November 01,2021 to March 31, 2022 (Refer Note 30)
Balances with banks :		
- On current accounts	4.10	· ·
- Deposit with original maturity of less than 3 months		_
Total cash and cash equivalents	4.10	





Reconciliation between opening and closing balances for liabilities arising from financing activities (including current maturities)

Particulars	Year ended March 31, 2023	For the period from November 01,2021 to March 31, 2022
Opening total borrowings (including interest accrued but not due)		
Cash flow	1	
- Interest paid	(292.39)	
- Proceeds/(repayments)	7,500.00	
Interest accrued	294.06	
Others (ancillary borrowing cost)	(83.76)	
Closing total borrowings (including interest accrued but not due)	7,417.91	

Summary of significant accounting policies

2

For and on behalf of the Board of Directors of

(As Investment Manager to Anzen India Energy Yield Plus Trust)

Edelwelss Real Assets Managers Limited

The accompanying notes are an integral part of the standalone financial statements.

As per our report of even date

For S R B C & CO LLP
Chartered Accountants

Firm Registration No: 324982E/E300003

per Amit Singh

Partner

Membership Number: 408869

Place : Pune Date : May 25, 2023 Ranjita Deo

CIO & Whole-time Director

DIN No.: 09609160

Valbhav Doshi

Chief Financial Officer

Spareich Jalpa Parekh

Company Secretary

Membership Number: A44507

Place : Mumbai Date : May 25, 2023



Anzen India Energy Yield Plus Trust Standalone Statement of Changes in Unit holders' Equity for the year ended March 31, 2023 All amounts in Rupees million unless otherwise stated

A. Unit capital

Particulars	Number of units	Amount
As at November 01, 2021 (Refer Note 30)		
Units issued during the year (refer note 8)		
As at March 31, 2022		
Units issued during the year (refer note 8)	158.00	15,800.00
Issue expenses		(175.21)
As at March 31, 2023	158.00	15,624.79

B. Other equity

Particulars	Retained earnings	Total
As at November 01, 2021 (Refer Note 30)		
Profit for the period		
Other comprehensive income for the period		
As at March 31, 2022		
Profit for the year	468.79	468.79
Other comprehensive income for the year	*	
Distribution during the year (refer note below)	(195.92)	(195.92)
As at March 31, 2023	272.87	272.87

Note:

The distribution during the year does not include the distribution relating to last quarter of FY 2022-23 which will be paid after March 31, 2023.

The distributions made by Anzen to its unitholders are based on the Net Distributable Cash Flows (NDCF) of Anzen under the InvIT Regulations and hence part of the same includes repayment of capital as well.

The accompanying notes are an integral part of the standalone financial statements.

As per our report of even date

For S R B C & CO LLP Chartered Accountants

Firm Registration No: 324982E/E300003

per Amit Singh

Partner

Membership Number: 408869

Place : Pune Date : May 25, 2023 Edelweiss Real Assets Managers Limited (As Investment Manager to Anzen India Energy Yield Plus Trust)

For and on behalf of the Board of Directors of

Ranjita Deo CIO & Whole-time Director DIN No.: 09609160

Vaibhav Doshi Chief Financial Officer

Jalpa Parekh Company Secretary Membership Number: A44507

Place : Mumbai Date : May 25, 2023



Notes to Standalone Financial Statements for the year ended March 31, 2023

Disclosures Pursuant To SEBI Circulars

(SEBI Circular No. CIR/IMD/DF/114/2016 dated October 20, 2016 and No. CIR/IMD/DF/127/2016 dated November 29, 2016 issued under the InvIT Regulations)

A. Statement of Net Assets at Fair Value as at March 31, 2023 (refer note 2 below)

(Rs. in Million)

Particulars	Book Value	Fair Value
A. Assets	23,356.37	24,211.48
B. Liabilities (at book value)	7,458.71	7,458.71
C . Net Asset Value (A-B)	15,897.65	16,752,77
D . Number of units	158.00	158.00
E. NAV (C/D)	100.62	106.03

Notes:

Project wise break up of Fair value of Assets as at March 31, 2023	(Rs. in Million)
Particulars	Fair Value
Darbhanga - Motihari Transmission Company Limited ("DMTCL")#	13,849.80
NRSS XXXI (B) Transmission Limited ("NRSS")#	10,337.42
Sub total	24,187.22
InviT Assets	653.18
Payable to EIYP*	(628.92)
Total Assets	24,211,48

The Trust has acquired DMTCL and NRSS with effect from November 11, 2022.

- *Pursuant to Securities Purchase Agreement, the entire economic and beneficial interest in all amounts due (net of tax) to the SPVs as per the CERC Order pertaining to period prior to and including March 31, 2022 (including any amounts received as one-time settlements for issues raised in the petition) is vested with Edelweiss Infrastructure Yield Plus(EIYP) and upon receipt of the amounts (or any part thereof) shall be transferred to EIYP by SPVs. Accordingly, the same has not been considered in fair value of Assets.
- 2. Fair values of total assets (including project wise break up for DMTCL and NRSS of fair value of total assets) as at March 31, 2023 as disclosed above are based solely on the fair valuation report dated May 23, 2023 of the independent valuer appointed by the Investment manager under the InvIT Regulations.

B. Statement of Total Return at Fair Value (refer note 1 below)

	(Rs. in Million)
Particulars	Year ended March 31, 2023
Total Comprehensive Income (As per the Statement of Profit and Loss)	468.79
Add/(less): Other Changes in Fair Value not recognized in Total Comprehensive Income	855,11
Total Return	1,323.90

- 1. Fair value of assets as at March 31, 2023 and other changes in fair value for the year then ended as disclosed in the above tables are based on fair valuation report dated May 23, 2023 of the independent valuer appointed by the Investment manager under the InvIT Regulations.
- 2. Sensitivity analysis with respect to significant unobservable inputs used in the fair value measurment has been disclosed in Note 21.

As per our report of even date

For S R B C & CO LLP Chartered Accountants

Firm Registration No: 324982E/E300003

per Amit Singh

Partner

Membership Number: 408869

PEDACCON

Place : Pune Date: May 25, 2023 For and on behalf of the Board of Directors of **Edelweiss Real Assets Managers Limited**

(As Investment Manager to Anzen India Energy Yield Plus Trust)

Ranjita Deo

CIO & Whole-time Director DIN No.: 09609160

Jalpa Parekh Company Secretary Membership Number: A44507

reich

Place : Pune

Date: May 25, 2023



Vaibhav Doshi

Chief Financial Officer

Notes to Standalone Financial Statements for the year ended March 31, 2023

Disclosures Pursuant To SEBI Circulars

(SEBI Circular No. CIR/IMD/DF/114/2016 dated October 20, 2016 and No. CIR/IMD/DF/127/2016 dated November 29, 2016 issued under the InvIT Regulations)

ADDITIONAL DISCLOSURES AS REQUIRED BY PARAGRAPH 6 OF ANNEXURE A TO THE SEBI CIRCULAR NO. CIR/IMD/DF/127/2016

Statement of Net Distributable Cash Flows (NDCFs) of Anzen India Energy Yield Plus Trust

(Rs in Million)

Description	(Rs in Million) Year ended
	March 31, 2023
Inflow from Project SPV Distributions	
· ·	710 07
Cash flows received from SPVs in the form of interest / accrued interest / additional interest	712.87
Add: Cash flows received from SPVs in the form of dividend	- -
Add: Cash flows from the SPVs towards the repayment of the debt provided to the SPVs by the Anzen Trust and/ or redemption of debentures issued by SPVs to the Anzen Trust	626.00
Add: Cash flows from the SPVs through capital reduction by way of a buy back or any other means as	
permitted, subject to applicable law	
Inflow from Investments / Assets	
Add: Cash flows from sale of equity shares or any other investments in SPVs adjusted for amounts	
reinvested or planned to be reinvested	
Add: Cash flows from the sale of the SPVs not distributed pursuant to an earlier plan to reinvest, or if such	-
proceeds are not intended to be invested subsequently	
Inflow from Liabilities	•
Add: Cash flows from additional borrowings (including debentures / other securities), fresh issuance of units,	15,000.00
etc.	
Other Inflows	-
Add: Any other income accruing at the Anzen Trust and not captured above, as deemed necessary by the	35.09
Investment Manager, including but not limited to interest / return on surplus cash invested by the Anzen	55.55
Trust	
Total cash inflow at the Anzen Trust level (A)	16,373.96
Outflow for Anzen Trust Expenses / Taxes	
Less: Any payment of fees, interest and expenses incurred at the Anzen Trust, including but not limited to	(438.76)
the fees of the Investment Manager, Project Manager, Trustee, Auditor, Valuer, Credit Rating Agency, etc.	, ,
Less: Income tax (if applicable) for standalone Anzen Trust and / or payment of other statutory dues	(15.05)
Outflow for Liabilities	··
Less: Repayment of third-party debt (principal) / redeemable preference shares / debentures, etc., net of any debt raised by refinancing of existing debt	· •
Less: Net cash set aside to comply with borrowing requirements such as DSRA, minimum cash balance, etc.	(155.00)
Outflow for Assets	
Less: Amount invested in any of the SPVs	(15,071.00)
Less: Amounts set aside to be invested or planned to be invested, as deemed necessary by the Investment	
Manager in compliance with the InvIT Regulations	
Less: Investments including acquisition of other SPVs	
Other Outflows	w.
Less: Any provision or reserve deemed necessary by the Investment Manager for expenses which may be	(102.47)
due in future	. ,
Add / Less: Amounts added/ retained in accordance with the transaction documents or the loan agreements	1.00
in relation to the Anzen Trust	
Less: Any other expense of the Anzen Trust not captured herein as deemed necessary by the investment	•
Manager	
Add / Less: Any other adjustment to be undertaken by the Board to ensure that there is no double counting	•
of the same item for the above calculations	
Total cash outflow/retention at the Anzen Trust level (B)	(15,782.28)
Net Distributable Cash Flows (C) = (A+B)	591.68

Net Distributable Cash Flows (C) = (A+B)

* Rs 195.92 million distribution has been made during the year.



Notes to Standalone Financial Statements for the year ended March 31, 2023

All amounts in Rupees million unless otherwise stated

1. Trust information

Anzen India Energy Yield Plus Trust ("the Trust" or "Anzen") is an irrevocable trust settled by Sekura Energy Private Limited (the "Sponsor") on November 01, 2021 pursuant to the Trust Deed under the provisions of the Indian Trusts Act, 1882 and registered with Securities Exchange Board of India ("SEBI") under the SEBI (Infrastructure Investment Trust) Regulations, 2014 as an Infrastructure Investment Trust on January 18, 2022 having registration number IN/InvIT/21-22/0020. The Trustee of Anzen is Axis Trustee Services Limited (the "Trustee"). The Investment manager for Anzen is Edelweiss Real Assets Managers Limited (the "Investment Manager" or the "Management"). The objectives of Anzen are to undertake activities as an infrastructure investment trust in accordance with the provisions of the InvIT Regulations and the Trust Deed, The principal activity of Anzen is to own and invest in power transmission assets and renewable energy assets in India with the objective of producing stable and sustainable distributions to unitholders.

As at March 31, 2023, Anzen has following project entities ("Special Purpose Vehicles" or "SPVs") which are transmission infrastructure projects developed on Build, Own, Operate and Maintain ('BOOM')-basis:

- 1. Darbhanga Motihari Transmission Company Limited ('DMTCL')
- 2. NRSS XXXI(B) Transmission Limited ('NRSS')

The address of the registered office of the Investment Manager is Plot 294/3, Edelweiss House, off CST Road, Kalina, Santacruz - East. Mumbai 400098, Maharashtra. India. The financial statements were approved for issue in accordance with resolution of Board of Directors of the Investment Manager on May 25, 2023,

2. Significant Accounting Policies

2.1 Basis of preparation

These financial statements are the separate financial statements of the Trust and comprise of the Balance Sheet as at March 31, 2023, the Statement of Profit and Loss including the Statement of Other Comprehensive Income, the Statement of Cash Flow, Statement of Changes in Unitholders' Equity for the year then ended, the Statement of Net Assets at fair value as at March 31, 2023, the Statement of Total Returns at fair value and the Statement of Net Distributable Cash Flows ("NDCFs") for the year then ended and a summary of significant accounting policies and other explanatory notes in accordance with Indian Accounting Standards as defined in Rule 2(1)(a) of the Companies (Indian Accounting Standards) Rules, 2015 (as amended), prescribed under Section 133 of the Companies Act, 2013 ("Ind AS") read with SEBI (Infrastructure Investment Trusts) Regulations, 2014, as amended and the circulars issued thereunder ("InviT Regulations").

The financial statements are presented in Indian Rupees Million, except when otherwise indicated.

These Financial Statements have been prepared on a historical cost convention and on an accrual basis except for certain financial assets and liabilities measured at fair value.

2.2 Summary of significant accounting policies

The following is the summary of significant accounting policies applied by the Trust in preparing its financial statements:

a) Current versus non-current classification

The Trust presents assets and liabilities in the balance sheet based on current/non-current classification. An asset is treated as current when it is:

- · Expected to be realised or intended to be sold or consumed in normal operating cycle
- · Held primarily for the purpose of trading
- · Expected to be realised within twelve months after the reporting period, or
- Cash or cash equivalent unless restricted from being exchanged or used to settle a liability for at least twelve months after the reporting period

All other assets are classified as non-current.

A liability is current when:

- It is expected to be settled in normal operating cycle
- It is held primarily for the purpose of trading
- It is due to be settled within twelve months after the reporting period, or
- There is no unconditional right to defer the settlement of the liability for at least twelve months after the reporting period

The terms of the liability that could, at the option of the counterparty, result in its settlement by the issue of equity instruments do not affect its classification.

The Trust classifies all other liabilities as non-current.

Deferred tax assets and liabilities are classified as non-current assets and liabilities.

The operating cycle is the time between the acquisition of assets for processing and their realisation in cash and cash equivalents. The Trust has identified twelve months as its operating cycle,

b) Foreign currencies

The Trust's financial statements are presented in INR, which is its functional currency. The Trust does not have any foreign operation and has assessed the functional currency of the Trust to be INR.

Transactions and balance

Transactions in foreign currencies are initially recorded by the entity at functional currency spot rates at the date the transaction first qualifies for recognition. Monetary assets and liabilities denominated in foreign currencies are translated at the functional currency spot rates of exchange at the reporting date.

Differences arising on settlement or translation of monetary items are recognised in profit or loss

Non-monetary items that are measured in terms of historical cost in a foreign currency are translated using the exchange rates at the dates of the initial transactions.





Notes to Standalone Financial Statements for the year ended March 31, 2023

All amounts in Rupees million unless otherwise stated

c) Fair value measurement

Fair value is the price that would be received to sell an asset or paid to transfer a liability in an orderly transaction between market participants at the measurement date. The fair value measurement is based on the presumption that the transaction to sell the asset or transfer the liability takes place either:

In the principal market, for the asset or liability, or

In the absence of a principal market, in the most advantageous market for the asset or liability,

The principal or the most advantageous market must be accessible by the Trust.

The fair value of an asset or a liability is measured using the assumptions that market participants would use when pricing the asset or liability, assuming that market participants act in their economic best interest.

A fair value measurement of a non-financial asset takes into account a market participant's ability to generate economic benefits by using the asset in its highest and best use or by selling it to another market participant that would use the asset in its highest and best use.

The Trust uses valuation techniques that are appropriate in the circumstances and for which sufficient data are available to measure fair value, maximising the use of relevant observable inputs and minimising the use of unobservable inputs.

All assets and liabilities for which fair value is measured or disclosed in the financial statements are categorised within the fair value hierarchy, described as follows, based on the lowest level input that is significant to the fair value measurement as a whole:

Level 1 - Quoted (unadjusted) market prices in active markets for identical assets or liabilities;

Level 2- Valuation techniques for which the lowest level input that is significant to the fair value measurement is directly or indirectly observable;

Level 3 - Valuation techniques for which the lowest level input that is significant to the fair value measurement is unobservable.

For assets and liabilities that are recognised in the financial statements on a recurring basis, the Trust determines whether transfers have occurred between levels in the hierarchy by reassessing categorisation (based on the lowest level input that is significant to the fair value measurement as a whole) at the end of each reporting period.

At each reporting date, the management analyses the movement of assets and liabilities which are required to be remeasured or reassessed as per the Trust's accounting policies. For this analysis, the management verifies the major inputs applied in the latest valuation by agreeing the information in the valuation computation to contracts and other relevant documents,

The management also compares the change in the fair value of each asset and liability with relevant external sources to determine whether the change is reasonable.

For the purpose of fair value disclosures, the Trust has determined classes of assets and liabilities on the basis of the nature, characteristics and risks of the asset or liability and the level of the fair value hierarchy, as explained above.

This note summarises accounting policy for fair value, Other fair value related disclosures are given in the relevant notes.

- . Quantitative disclosures of fair value measurement hierarchy (note 21)
- Investment in quoted mutual fund (note 3)
- Financial instruments (including those carried at amortised cost) (note 20)
- Disclosures of statement of Net Assets at fair value and statement of Total returns at fair value

d) Revenue

The specific recognition criteria described below must be met before revenue is recognised.

Interest income

For all debt instruments measured at amortised cost, interest income is recorded using the effective interest rate (EIR). EIR is the rate that exactly discounts the estimated future cash payments or receipts over the expected life of the financial instrument or a shorter period, where appropriate, to the gross carrying amount of the financial asset or to the amortised cost of a financial liability. When calculating the effective interest rate, the Trust estimates the expected cash flows by considering all the contractual terms of the financial instrument (for example, prepayment, extension, call and similar options) but does not consider the expected credit losses.

Dividends

Income from dividend on investments is accrued in the year in which it is declared, whereby the Trust's right to receive is established.

e) Taxe

Current income tax

Current income tax assets and liabilities are measured at the amount expected to be recovered from or paid to the tax authorities. The tax rates and tax laws used to compute the amount are those that are enacted or substantively enacted at the reporting date.

Current income tax relating to items recognised outside statement of profit or loss is recognised outside statement of profit or loss (either in other comprehensive income or in equity). Current tax items are recognised in correlation to the underlying transaction either in OCI or directly in equity.

Management periodically evaluates positions taken in the tax returns with respect to situations in which applicable tax regulations are subject to interpretation and establishes provisions where appropriate.

Deferred tax

Deferred tax is provided using the liability method on temporary differences between the tax bases of assets and liabilities and their carrying amounts for financial reporting purposes at the reporting date.

Deferred tax liabilities are recognised for all taxable temporary differences, except:

- When the deferred tax liability arises from the initial recognition of goodwill or an asset or liability in a transaction that is not a business
 combination and, at the time of the transaction, affects neither the accounting profit nor taxable profit or loss;
- In respect of taxable temporary differences associated with investments in subsidiaries, associates and interests in joint ventures, when the timing of the reversal of the temporary differences can be controlled and it is probable that the temporary differences will not reverse in the foreseeable future.

Deferred tax assets are recognised for all deductible temporary differences, the carry forward of unused tax credits and any unused tax losses.

Deferred tax assets are recognised to the extent that it is probable that taxable profit will be available against which the deductible temporary

differences, and the carry forward of unused tax credits and unused tax losses can be utilised, except:

- When the deferred tax asset relating to the deductible temporary difference arises from the initial recognition of an asset or liability in a transaction that is not a business combination and, at the time of the transaction, affects neither the accounting profit nor taxable profit or loss;
- In respect of deductible temporary differences associated with investments in subsidiaries, associates and interests in joint ventures, deferred tax assets are recognised only to the extent that it is probable that the temporary differences will reverse in the foreseeable future and taxable profit will be available against which the temporary differences can be utilised.





The carrying amount of deferred tax assets is reviewed at each reporting date and reduced to the extent that it is no longer probable that sufficient taxable profit will be available to allow all or part of the deferred tax asset to be utilised. Unrecognised deferred tax assets are re-assessed at each reporting date and are recognised to the extent that it has become probable that future taxable profits will allow the deferred tax asset to be recovered.

Deferred tax assets and liabilities are measured at the tax rates that are expected to apply in the year when the asset is realised or the liability is settled, based on tax rates (and tax laws) that have been enacted or substantively enacted at the reporting date.

Deferred tax relating to items recognised outside statement of profit or loss is recognised outside statement of profit or loss. Deferred tax items are recognised in correlation to the underlying transaction either in OCI or directly in equity.

Deferred tax assets and deferred tax liabilities are offset if a legally enforceable right exists to set off current tax assets against current tax liabilities and the deferred taxes relate to the same taxable Trust and the same taxation authority.

Sales/value added taxes paid on acquisition of assets or on incurring expenses

Expenses and assets are recognised net of the amount of sales/value added taxes paid, except:

- When the tax incurred on a purchase of assets or services is not recoverable from the tax authority, in which case, the tax paid is recognised
- as part of the cost of acquisition of the asset or as part of the expense item, as applicable

 When receivables and payables are stated with the amount of tax included

The net amount of tax recoverable from, or payable to, the tax authority is included as part of receivables or payables in the balance sheet.

f) Borrowing costs

Borrowing costs directly attributable to the acquisition, construction or production of an asset that necessarily takes a substantial period of time to get ready for its intended use or sale are capitalised as part of the cost of the asset. All other borrowing costs are expensed in the period in which they occur. Borrowing costs consist of interest and other costs that the Trust incurs in connection with the borrowing of funds. Borrowing cost also includes exchange differences to the extent regarded as an adjustment to the borrowing costs.

g) Impairment of non current financial assets

The Trust assesses, at each reporting date, whether there is an indication that an asset may be impaired. If any indication exists, or when annual impairment testing for an asset is required, the Trust estimates the asset's recoverable amount. An asset's recoverable amount is the higher of an asset's or cash-generating unit's (CGU) fair value less costs of disposal and its value in use. Recoverable amount is determined for an individual asset, unless the asset does not generate cash inflows that are largely independent of those from other assets or groups of assets. When the carrying amount of an asset or CGU exceeds its recoverable amount, the asset is considered impaired and is written down to its recoverable amount.

In assessing value in use, the estimated future cash flows are discounted to their present value using a pre-tax discount rate that reflects current market assessments of the time value of money and the risks specific to the asset. In determining fair value less costs of disposal, recent market transactions are taken into account. If no such transactions can be identified, an appropriate valuation model is used. These calculations are corroborated by valuation multiples, quoted share prices for publicly traded companies or other available fair value indicators.

The Trust bases its impairment calculations on detailed budget and forecast calculations. These budgets are prepared for the entire project life.

Impairment losses of continuing operations are recognised in the statement of profit and ioss.

An assessment is made at each reporting date to determine whether there is an indication that previously recognised impairment losses no longer exist or have decreased. If such indication exists, the Trust estimates the asset's or CGU's recoverable amount, A previously recognised impairment loss is reversed only if there has been a change in the assumptions used to determine the asset's recoverable amount since the last impairment loss was recognised. The reversal is limited so that the carrying amount of the asset one exceed its recoverable amount, nor exceed the carrying amount that would have been determined, net of depreciation, had no impairment loss been recognised for the asset in prior years. Such reversal is recognised in the statement of profit or loss unless the asset is carried at a revalued amount, in which case, the reversal is treated as a revaluation increase.

h) Provisions, contingent liabilities and contingent assets

Provisions are recognised when the Trust has a present obligation (legal or constructive) as a result of a past event, it is probable that an outflow of resources embodying economic benefits will be required to settle the obligation and a reliable estimate can be made of the amount of the obligation.

When the Trust expects some or all of a provision to be reimbursed, for example, under an insurance contract, the reimbursement is recognised as a separate asset, but only when the reimbursement is virtually certain. The expense relating to a provision is presented in the statement of profit or loss net of any reimbursement.

If the effect of the time value of money is material, provisions are discounted using a current pre-tax rate that reflects, when appropriate, the risks specific to the liability. When discounting is used, the increase in the provision due to the passage of time is recognised as a finance cost.

Contingent liability is disclosed for, (i) Possible obligations which will be confirmed only by future events not wholly within the control of the Trust, or (ii) Present obligations arising from past events where it is not probable that an outflow of resources will be required to settle the obligation or a reliable estimate of the amount of the obligation cannot be made.

Contingent assets are not recognised in the financial statements.

i) Investments in subsidiaries

The Trust accounts for its investments in subsidiaries at cost less accumulated impairment losses (if any) in its separate financial statements. Investments accounted for at cost which are held for sale are accounted for in accordance with Ind AS 105, Non-current Assets Held for Sale and as held for sale.





Notes to Standalone Financial Statements for the year ended March 31, 2023

All amounts in Rupees million unless otherwise stated

i) Financial instruments

A financial instrument is any contract that gives rise to a financial asset of one entity and a financial liability or equity instrument of another entity.

Financial asset

Initial recognition and measurement

All financial assets are recognised initially at fair value plus, in the case of financial assets not recorded at fair value through profit or loss, transaction costs that are attributable to the acquisition of the financial asset. Purchases or sales of financial assets that require delivery of assets within a time frame established by regulation or convention in the market place (regular way trades) are recognised on the trade date, i.e., the date that the Trust commits to purchase or sell the asset.

The classification of financial assets at initial recognition depends on the financial asset's contractual cash flow characteristics and the Trust's business model for managing them.

With the exception of trade receivables that do not contain a significant financing component or for which the Trust has applied the practical expedient, the Trust initially measures a financial asset at its fair value plus, in the case of a financial asset not at fair value through profit or loss, transaction costs. Trade receivables that do not contain a significant financing component or for which the Trust has applied the practical expedient are measured at the transaction price determined under Ind AS 115. Refer to the accounting policies in section (d) Revenue from contracts with customers.

Subsequent measurement

For purposes of subsequent measurement, financial assets are classified in four categories:

- i Debt instruments at amortised cost
- ii. Debt instruments at fair value through other comprehensive income (FVTOCI)
- iii, Debt instruments, derivatives and equity instruments at fair value through profit or loss (FVTPL)
- iv. Equity instruments measured at fair value through other comprehensive income (FVTOCI)

Financial assets at amortised cost (debt instruments)

A 'financial asset' is measured at the amortised cost if both the following conditions are met:

- a) The asset is held within a business model whose objective is to hold assets for collecting contractual cash flows, and
- b) Contractual terms of the asset give rise on specified dates to cash flows that are solely payments of principal and interest (SPPI) on the principal amount outstanding.

This category is most relevant to the Trust. After initial measurement, such financial assets are subsequently measured at amortised cost using the effective interest rate (EIR) method. Amortised cost is calculated by taking into account any discount or premium on acquisition and fees or costs that are an integral part of the EIR. The EIR amortisation is included in finance income in the statement of profit or loss, The losses arising from impairment are recognised in the statement of profit or loss. This category generally applies to interest receivable and loans given to subsidiaries (Refer Note 4).

Financial assets at fair value through OCI (FVTOCI) (debt instruments)

A 'financial asset' is classified as the FVTOCI if both of the following criteria are met:

- a) The objective of the business model is achieved both by collecting contractual cash flows and selling the financial assets, and
- b) The asset's contractual cash flows represent SPPI.

Debt instruments included within the FVTOCI category are measured initially as well as at each reporting date at fair value. Fair value movements are recognized in the other comprehensive income (OCI). However, the Trust recognizes interest income, impairment losses and reversals and foreign exchange gain or loss in the statement of profit or loss. On derecognition of the asset, cumulative gain or loss previously recognised in OCI is reclassified from the equity to statement of profit or loss. Interest earned whilst holding FVTOCI debt instrument is reported as interest income using the EIR method. The Trust does not have financial assets which are subsequently measured at FVTOCI.

Financial assets designated at fair value through OCI (equity instruments)

Upon initial recognition, the Trust can elect to classify irrevocably its equity investments as equity instruments designated at fair value through OCI when they meet the definition of equity under Ind AS 32 Financial Instruments: Presentation and are not held for trading. The classification is determined on an instrument-by-instrument basis. Equity instruments which are held for trading and contingent consideration recognised by an acquirer in a business combination to which Ind AS 103 applies are classified as at FVTPL.

Gains and losses on these financial assets are never recycled to profit or loss. Dividends are recognised as other income in the statement of profit and loss when the right of payment has been established, except when the benefits from such proceeds as a recovery of part of the cost of the financial asset, in which case, such gains are recorded in OCI. Equity instruments designated at fair value through OCI are not subject to impairment assessment.

Financial assets at fair value through profit or loss

PVTPL is a residual category for debt instruments. Any debt instrument, which does not meet the criteria for categorisation as at amortised cost or as FVTOCI, is classified as at FVTPL. In addition, the Trust may elect to designate a debt instrument, which otherwise meets amortised cost or FVTOCI criteria, as at FVTPL. However, such election is allowed only if doing so reduces or eliminates a measurement or recognition inconsistency (referred to as 'accounting mismatch'). The Trust has not designated any debt instrument as at FVTPL. Debt instruments included within the FVTPL category are measured at fair value with all changes recognised in the statement of profit or loss.

Derecognition

A financial asset (or, where applicable, a part of a financial asset or part of a group of similar financial assets) is primarily derecognised (i.e. removed from the Trust's balance sheet) when:

- The rights to receive cash flows from the asset have expired, or
- The Trust has transferred its rights to receive cash flows from the asset or has assumed an obligation to pay the received cash flows in full without material delay to a third party under a 'pass-through' arrangement; and either (a) the Trust has transferred substantially all the risks and rewards of the asset, or (b) the Trust has neither transferred nor retained substantially all the risks and rewards of the asset, but has transferred control of the asset.

When the Trust has transferred its rights to receive cash flows from an asset or has entered into a pass-through arrangement, it evaluates if and to what extent it has retained the risks and rewards of ownership. When it has neither transferred nor retained substantially all of the risks and rewards of the asset, nor transferred control of the asset, the Trust continues to recognise the transferred asset to the extent of the Trust's continuing involvement. In that case, the Trust also recognises an associated liability. The transferred asset and the associated liability are measured on a basis that reflects the rights and obligations that the Trust has retained,

Impairment of financial assets

Majority of the financial assets of the Trust which are not reflected at fair value pertain to loans to subsidiaries and other receivables. Considering the nature of business, the Trust does not foresee any credit risk on its loans and other receivables which may cause an impairment. Majority of the other receivable pertain to receivable from subsidiary companies only. Also, the Trust does not have any history of impairment of other receivables.

For the financial assets which are reflected at fair value, no further impairment allowance is necessary as they reflect the fair value of the relevant financial asset itself.





Notes to Standalone Financial Statements for the year ended March 31, 2023

All amounts in Rupees million unless otherwise stated

Financial liabilities

Initial recognition and measurement

Financial liabilities are classified, at initial recognition, as financial liabilities at fair value through profit or loss, loans and borrowings, payables, or as derivatives designated as hedging instruments in an effective hedge, as appropriate.

All financial liabilities are recognised initially at fair value and, in the case of loans and borrowings and payables, net of directly attributable transaction costs.

The Trust's financial liabilities include borrowings and related costs, trade and other payables, and derivative financial instruments.

Subsequent measurement

For purposes of subsequent measurement, financial liabilities are classified in two categories:

- Financial liabilities at fair value through profit or loss
- · Financial liabilities at amortised cost (loans and borrowings)

Financial liabilities at fair value through profit or loss

Financial liabilities at fair value through profit or loss include financial liabilities held for trading and financial liabilities designated upon initial recognition as at fair value through profit or loss. Financial liabilities are classified as held for trading if they are incurred for the purpose of repurchasing in the near term. This category also includes derivative financial instruments entered into by the Trust that are not designated as hedging instruments in hedge relationships as defined by Ind AS 209. Separated embedded derivatives are also classified as held for trading unless they are designated as effective hedging instruments.

Financial liabilities at amortised cost (Loans and borrowings)

This is the category most relevant to the Trust. After initial recognition, interest-bearing loans and borrowings are subsequently measured at amortised cost using the EIR method. Gains and losses are recognised in profit or loss when the liabilities are derecognised as well as through the EIR amortisation process.

Amortised cost is calculated by taking into account any discount or premium on acquisition and fees or costs that are an integral part of the EIR. The EIR amortisation is included as finance costs in the statement of profit or loss.

This category generally applies to borrowings. For more information refer Note 10.

Derecognition

A financial liability is derecognised when the obligation under the liability is discharged or cancelled or expires. When an existing financial liability is replaced by another from the same lender on substantially different terms, or the terms of an existing liability are substantially modified, such an exchange or modification is treated as the derecognition of the original liability and the recognition of a new liability. The difference in the respective carrying amounts is recognised in the statement of profit or loss.

Reclassification of financial assets

The Trust determines classification of financial assets and liabilities on initial recognition. After initial recognition, no reclassification is made for financial assets which are equity instruments and financial liabilities. For financial assets which are debt instruments, a reclassification is made only if there is a change in the business model for managing those assets. Changes to the business model are expected to be infrequent. The Trust's senior management determines change in the business model as a result of external or internal changes which are significant to the Trust's operations. Such changes are evident to external parties. A change in the business model occurs when the Trust either begins or ceases to perform an activity that is significant to its operations. If the Trust reclassifies financial assets, it applies the reclassification prospectively from the reclassification date which is the first day of the immediately next reporting period following the change in business model. The Trust does not restate any previously recognised gains, losses (including impairment gains or losses) or interest.

The following table shows various reclassification and how they are accounted for:

Original classification	Revised classification	Accounting treatment
Amortised cost	FVTPL	Fair value is measured at reclassification date. Difference between previous amortized cost and fair value is recognised in profit or loss.
FVTPL	Amortised Cost	Fair value at reclassification date becomes its new gross carrying amount. EIR is calculated based on the new gross carrying amount.
Amortised cost	FVTOCI	Fair value is measured at reclassification date. Difference between previous amortised cost and fair value is recognised in OCI. No change in EIR due to reclassification.
FVTOCI	Amortised cost	Fair value at reclassification date becomes its new amortised cost carrying amount. However, cumulative gain or loss in OCI is adjusted against fair value. Consequently, the asset is measured as if it had always been measured at amortised cost.
FVTPL	FVTOCI ·	Fair value at reclassification date becomes its new carrying amount. No other adjustment is required.
FVTOCI	FVTPL	Assets continue to be measured at fair value. Cumulative gain or loss previously recognized in OCI is reclassified from equity to profit or loss the reclassification date.





Notes to Standalone Financial Statements for the year ended March 31, 2023

All amounts in Rupees million unless otherwise stated

Offsetting of financial instruments

Financial assets and financial liabilities are offset and the net amount is reported in the balance sheet if there is a currently enforceable legal right to offset the recognised amounts and there is an intention to settle on a net basis, to realise the assets and settle the liabilities simultaneously.

k) Cash and cash equivalents

Cash and cash equivalent in the balance sheet comprise cash at banks and on hand and short-term deposits with an original maturity of three months or less, which are subject to an insignificant risk of changes in value.

For the purpose of the statement of cash flows, cash and cash equivalents consist of cash and short-term deposits, as defined above, net of outstanding bank overdrafts as they are considered an integral part of the Trust's cash management.

I) Cash distribution to unit holders

The Trust recognises a liability to make cash distributions to unit holders when the distribution is authorised, and a legal obligation has been created. As per the InvIT Regulations, a distribution is authorised when it is approved by the Board of Directors of the Investment Manager. A corresponding amount is recognised directly in equity.

m) Earnings per unit

Basic earnings per unit is calculated by dividing the net profit or loss attributable to unit holders of the Trust (after deducting preference dividends and attributable taxes if any) by the weighted average number of units outstanding during the period is adjusted for events such as bonus issue, bonus element in a rights issue, split, and reverse split (consolidation of units) that have changed the number of units outstanding, without a corresponding change in resources.

n) Recent accounting pronouncements

The Ministry of Corporate Affairs ("MCA") notifies new standard or amendments to the existing standards under Companies (Indian Accounting Standards) Rules as issued from time to time. On March 31, 2023, MCA amended the Companies (Indian Accounting Standards) Rules, 2015 by issuing the Companies (Indian Accounting Standards) Amendment Rules, 2023, applicable from April 1, 2023. These amendments are not expected to have any significant impact in the Trust's standalone financial statements.





3 Investments

NOD-CHITESTE		
Particulars	As at March 31, 2023	As at March 31, 2022 (Refer Note 30)
(a) Equity investments, at cost (unquoted)		
Darbhanga - Motihari Transmission Company Limited (16,296,661 equity shares of Rs. 10 each fully paid up)	5,453.00	
NRSS XXXI (B) Transmission Limited (9,832,137 equity shares of Rs. 10 each fully paid up) (refer note c and note d)	4,132 87	^
[b] Non-convertible debentures (unquoted) (at amortised cost) Darbhanga Motihari Transmission Company Limited (291,000 of 16% Non-convertible debentures of Rs. 1,000 each fully paid up) (refer note a)	291,00	
(c) Optionally convertible debentures (unquoted) (at amortised cost) Darbhanga - Motihari Transmission Company Limited (87,710,000 of 18% Optionally convertible debentures of Rs. 10 each fully paid up) (refer note b and c)	877.10	*
NR5S XXXI (B) Transmission Limited (63,243,500 of 18% Optionally convertible debentures of Rs. 10 each fully paid up) (refer note b and c)	632,44	•
	11,386.41	÷

- (a) Non Convertible debenture (NCD) of Face value of Rs. 1,000 each were issued by DMTCL. The NCD are redeemable at the option of the NCD holder anytime out of cash surplus, but if the NCD holders do not exercise their right of redeeming the NCDs, the same are due for repayment at the end of March 2030,
- (b) Optionally convertible debentures (OCD) of Face value of Rs. 10 each were issued by DMTCL and NRSS.

 The OCD Holders, subject to necessary approvals as needed and any shareholding restrictions under the TSA to which the Borrower is a party, have the option to convert the OCD at any time before the Final Redemption Date subject to the terms of the Agreement and valuation report and applicable law.

 The OCD are redeemable at the option of the OCD holder anytime out of cash surplus.
- (c) Uder Ind AS, for these optionally convertible debentures the difference between transaction cost and fair value calculated by present value of all future cash receipts discounted using the prevailing market rate of interest has been reclassified as investment in equity of the subsidiary.
- (d) The Trust has acquired the entire equity share capital of Darbhanga Motihari Transmission Company Limited ('DMTCL') and NRSS XXXI(8) Transmission Limited ('NRSS') from Edelweiss Infrastructure Yield Plus ('EIYP') pursuant to share purchase agreement dated on November 01, 2022 and subsequent closing on November 11, 2022. The Trust issued its units amounting to Rs. 4,700 million and Rs. 3,600 million to EIYP in exchange of 100% equity stake in DMTCL and NRSS respectively.

Details of the subsidiaries are as follows

because of the sousholdress are as follows:				
	Country of incorporation	Ownership interest%		
Name of subsidiary	- Constitution of the Cons	As at March 31, 2023	As at March 31, 2022 (Refer Note 30)	
Directly held by the Trust: Darbhanga - Motihari Transmission Company Limited	India	100%	*	
NRSS XXXI (B) Transmission Limited	India	100%	,	

1.5	201	

Particulars	As at M arch 31, 2023	As at March 31, 2022 (Refer Note 30)
investments at fair value through profit or loss		
investment in mutual funds		
ABSL Liquid Fund-Growth-Direct Plan - 900,428 32 units (March 31, 2022 : Nil)	326.93	•
AB5L Overnight Fund-Growth-Direct Plan - 10,879,30 units (March 31, 2022 : Nil)	13.19	.
ICICI Prudential Liquid Fund-Direct Plan-Growth - 398,332.91 units (March 31, 2022 .	132,72	
Total	972.84	

Aggregate value of quoted investments Aggregate value of unquoted investments 472,84 11,385,41

4 Loans

Non - Current		
Particulars	As at March 31, 2023	As at March 31, 2022 (Refer Note 30)
(Unsecured, considered good)		
Loan to subsidiaries (refer note 22)*	11,314,00	
Total	11,314.00	~

Details of loan to subsidiaries	Rate of Interest	Secured/unsecured	As at March 31, 2023	As at March 31, 2022 (Refer Note 30)
Darbhanga - Motiheri Transmission Company Limited	16%	Unsecured	6,582.50	
NRSS XXXI (B) Transmission Limited	16%	Unsecured	4,731.50	

*Loans are non-derivative financial assets which are repayable by subsidiaries any time at its discretion or subject to mutual agreement between the parties. Further, the subsidiaries can prepay all or any portion of the outstanding principal term loan (along with accrued interest) without any pre payment penalty at such terms as may be agreed between the borrower and Trust.





5 Other financial assets

Particulars	As at March 31, 2023	As at March 31, 2022 (Refer Note 30)
Non - Current		
(Unsecured, considered good)		
Security deposits	0.75	λ
Total	0.75	*
Current		
(Unsecured, considered good)	1	
Interest accrued on fixed deposits	0.11	.*
Total	0.11	

6 Cash and cash equivalents

Particulars	As at March 31, 2023	As at March 31, 2022 (Refer Note 30)
Cash and cash equivalents		
Balances with banks in current accounts	4.10	
Total	4.10	

Balances with bank on current account does not earn interest.

7 Sank balances other than disclosed in note 6 above

Particulars	As at March 31, 2023	As at March 31, 2022 (Refer Note 30)
Other bank balances		
Deposits with original maturity more than 3 months but less than 12 months	21.24	
Balances with bank held as margin money or security against borrowings, guarantees	155.00	
and other commitments**		
Total	176.24	*

100ai 100bi 100bi

Short-term deposits are made for varying periods of between one day and three months, depending on the immediate cash requirements of the trust, and earn interest at the respective short-term deposit rates.





8 Equity

Unit capital

	As at Marc	h 31, 2023	As at March 31, 2022	
No, of units in millio		Amount	No. of units in million	Amount
Issued, subscribed and fully paid up: Units of Rs. 100 each	158.00	15,800.00		•
Less: Issue expenses		(175.21)		
		15,624.79		-

Note:

(a) Anzen India Energy Yield Plus Trust has made an initial issue of 75,000,000 units, for cash at a price of Rs 100.00 per unit, aggregating to Rs. 7500 Million to the eligible unitholders (as defined in the Final Placement Memorandum) (the "Issue") on private placement basis, in accordance with the Securities and Exchange Board of India (Infrastructure investment Trust) Regulations, 2014 including the circulars and guidelines issued thereunder. The issue opened on November 10, 2022 and closed on November 11,2022. Additionally, pursuant to the share purchase agreement with Edelweiss Infrastructure Yield Plus Trust ("EIYP"), EIYP was allotted 83,000,000 units of Anzen.

The InviT Committee of Edelweiss Real Assets Managers Limited (Investment Manager of Anzen), considered and approved allotment of 1,58,000,000 units to the eligible

(b) Issue expenses of Rs. 175.21 Million incurred in connection with issue of units have been reduced from the Unitholders capital in accordance with ind AS 32 Financial instruments: Presentation.

(i) Terms/Rights attached to the Units

The Trust has only one class of Units having a par value of INR 100 per Unit. Each Unit represents an undivided beneficial interest in the Trust. Each holder of unit is entitled to one vote per unit. The Unitholders have the right to receive at least 90% of the Net Distributable Cash Flows of the Trust at least once in each financial year in accordance with the InVIT Regulations. The Investment Manager approves dividend distributions. The distribution will be in proportion to the number of units held by the unitholders. The Trust declares and pays dividends in Indian Rupees.

A Unitholder has no equitable or proprietary interest in the projects of the Trust and is not entitled to any share in the transfer of the projects (or any part thereof) or any interest in the projects (or any part thereof) of the Trust. A Unitholder's right is limited to the right to require due administration of the Trust in accordance with the provisions of the Trust Deed and the Investment Management Agreement.

(ii) Details of Unitholders holding more than 5% units in the Trust

	As at Marr	As at March 31, 2023		1, 2022
Particulars	No. of units in million	% holding	Na. of units in million	% holding
Edelweiss Infrastructure Yield Plus	93.80	59.37%	•	,
Sekura Energy Private Limited	23,80	15,06%		
Larsen & Toubro Limited	15.20	9,62%	•	
	132.80	84.05%	+	

(iii) Reconciliation of units outstanding at the beginning and at the end of the reporting period

	As at Mare	h 31, 2023	As at March 31, 2022	
Particulars	No. of units in million	Amount	No. of units in million	Amount
At the beginning of the year	-		•	
Add : Issued during the year	158.00	15,800.00	•	~
Less: Issue expenses (refer note (b) above)	-	(175.21)		
Outstanding at the end of the year	158.00	15,624.79	-	

- (a) The Trust has acquired the entire equity share capital of Darbhanga Motihari Transmission Company Limited ('DMTCL') and NRSS XXXI(B) Transmission Limited ('NRSS') from Edelweiss Infrastructure Yield Plus ('EIYP') pursuant to share purchase agreement dated on November 01, 2022 and subsequent closing on November 11, 2022. The Trust issued its units amounting to Rs. 4,700 million and Rs. 3,600 million to EIYP in exchange of 100% equity stake in DMTCL and NRSS respectively.
- (iv) The Trust has not allotted any fully paid-up units by way of bonus units nor has it bought back any class of units from the date of incorporation till the balance sheet date.

9 Other equity

- Marian 44-194		
Particulars	As at March 31, 2023	As at March 31, 2022 (Refer Note 30)
Retained earnings		
Balance as at the beginning of the year/ period	-	
Profit for the year/ period	468.79	» .
Less: Distribution to Unit Holders	(195.92)	-
Closing balance	272.87	

Retained earnings are the profits earned by the Trust till date, less distribution paid to unitholders, if any.





10 Borrowings

Non - current:

Particulars	Effective Interest Rate	As at March 31, 2023	As at March 31, 2022 (Refer Note 30)
Borrowings at amortised cost			
A. Secured			
8.01% Series A Non convertible debentures	8.47%	4,450.33	•.
(4500 debentures of Rs.1,000,000 each fully paid up) **			
8.34% Series B Non convertible debentures	8.70%	2,965.91	*
(3000 debentures of Rs.1,000,000 each fully paid up) **			
Less: current maturities of debentures		-	. 4
Total non-current borrowings		7,416.24	*

^{**}Net of ancillary borrowing costs amounting to Rs. 83.76 million for Series A and Series B.

Non-current borrowings Current borrowings

7,416.24

(a) Terms of borrowings

On December 01, 2022 the Trust has issued and allotted 7,500 secured, rated, listed, redeemable, non-convertible debentures of face value of Rs 1,000,000 each for an aggregate consideration of Rs.750.00 million on private placement basis.

Repayment schedule of NCD

Particulars	Amount	Maturity date
Series A	4,500.00	01-12-2025
Series B	3,000.00	01-12-2027

(b) Security

- (i) a first pari passu charge by way of hypothecation on all the Issuer's current assets and other assets (excluding DSR and DSRA), both present and future, including: (i) all the receivables, right, title, interest, benefits, claims and demands whatsoever of the Issuer in, to and under all the loans and advances extended by the Issuer to the SPVs and HoldCo(s), present and future (collectively, the "Issuer Loans"); (ii) the receivables, right, title and interest and benefits of the Issuer in, to and under all the financing agreements, deeds, documents and agreements or any other instruments (both present and future) which are now executed or may hereafter be executed by the Issuer with respect to the Issuer Loans; Step in rights on the Loans shall be with the Common security Trustee. (iii) all bank accounts of the Issuer, including but not limited to the Escrow Account and the Sub-Accounts (including Cash Trap Sub Account) (if any) (excluding the distribution account and the accounts opened to meet the debt service reserve requirements in respect of any Additional Debt) or any accounts in substitution thereof that may be opened in accordance with the Debt Securities Documents, and in all funds from time to time deposited therein (including the reserves), all designated account opened with designated banks and the Permitted Investments or other securities representing all amounts credited to the Escrow Account:
- (ii) a first and exclusive charge on the DSR and DSRA to be created in favour of the Common Security Trustee for benefit of Debt Securities under this Deed, and all amounts lying therein;
- (iii) a first pari passu pledge over 100% (one hundred percent) of the equity share capital, compulsorily convertible debentures, optionally convertible debentures, non-convertible debentures and securities held by the Issuer in all the Project SPVs.
- (iv) pari passu pledge over unencumbered equity share capital, compulsorily convertible debentures, optionally convertible debentures, non-convertible debentures and securities held by the Issuer and Holdco(s) in all the Other SPVs and Holdco(s) (as applicable).

(c) Interes

Interest shall accrue at the end of every quarter and shall be payable on the last date of each quarter.





11 Trade payables (carried at amortised cost)

Particulars	As at March 31, 2023	As at March 31, 2022 (Refer Note 30)
Trade payables		
Total outstanding dues of micro enterprises and small enterprises		•
Total outstanding dues of creditors other than micro enterprises and small enterprises	23.86	•
Total	23.86	
Trade payables		
to related parties	19.90	•
-to others	3.95	*
Total	23.86	*

Trade payables ageing schedule:

	Outstand	Outstanding for following periods from the date of transaction			
Particulars	Less than 1 year	1-2 years	2-3 years	More than 3 years	Total
As at March 31, 2023					
Total outstanding dues of micro and small enterprises	-	×		-	• '
Total outstanding dues of creditors other than micro enterprises and small enterprises	23.86		-	~	23.86
Disputed dues of micro and small enterprises		~	-	•	-
Disputed dues of creditors other than micro enterprises and small enterprises				*	-
Total			•		23.86
As at March 31, 2022					
Total outstanding dues of micro and small enterprises		*			-
Total outstanding dues of creditors other than micro enterprises and small enterprises	- 1				.*
Disputed dues of micro and small enterprises	-	,	-		.
Disputed dues of creditors other than micro enterprises and small enterprises		×			-
Total			•	-	*

Details of dues to Micro, Small, and Medium Enterprises under the Micro, Small and Medium Enterprises Development Act, 2006 (MSMED Act):

Particulars	As at March 31, 2023	As at March 31, 2022 (Refer Note 30)
The principal amount and the interest due thereon remaining unpaid to any supplier as at the end of each accounting year		-
Principal amount due to micro and small enterprises		
Interest due on above	*	
The amount of interest paid by the buyer in terms of section 16 of the MSMED Act 2006 along with the amounts of the payment made to the supplier beyond the	Contraction of the Contraction o	-
िए amount of interest due and payable for the period of delay in making payment (which have been paid but beyond the appointed day during the year) but		
The amount of interest accrued and remaining unpaid at the end of each accounting year	-	
The amount of further interest remaining due and payable even in the succeeding years, until such date when the interest dues as above are actually paid to the	-	•

Trade payables are not-interest bearing and are normally settled on 30-90 days terms.

For explanation on the Trust's risk management policies, refer note 26

12 Other financial liabilities

Particulars	As at March 31, 2023	As at March 31, 2022 (Refer Note 30)
Current		
interest accrued but not due on borrowings	1.67	-
Total	1.67	

13 Other current liabilities

Out of the control of		
Particulars	As at March 31, 2023	As at March 31, 2022 (Refer Note 30)
Current		
Statutory dues	16.94	4
Total	16.94	-





14 Revenue from operations

Particulars	Year ended March 31, 2023	For the period from November 01,2021 to March 31, 2022 (Refer Note 30)
Interest income (refer note 22)		
- on loans given to subsidiaries	556.74	4
- on non-convertible debentures issued by subsidiaries	20.65	4
- on optionally-convertible debentures issued by subsidiaries	90.90	· -
Total	668.29	à

15 Finance costs

Particulars	Year ended March 31, 2023	For the period from November 01,2021 to March 31, 2022 (Refer Note 30)
Finance cost on Non-convertible debentures	210.31	
Total	210.31	-

16 Other expenses

Particulars	Year ended March 31, 2023	For the period from November 01,2021 to March 31, 2022 (Refer Note 30)
Miscellaneous expenses	0.91	*
Total	0.91	-





17 Tax expense

The major components of income tax expense for the period are:

Particulars	Year ended March 31, 2023	For the period from November 01,2021 to March 31, 2022 (Refer Note 30)
Current income tax:		
Current income tax charge	15.05	
Adjustments in respect of current income tax of previous year		
Income tax expense reported in the statement of profit or loss	15.05	*

Reconciliation of tax expense and the accounting profit multiplied by India's domestic tax rate for March 31, 2023:

Particulars	Year ended March 31, 2023	For the period from November 01,2021 to March 31, 2022 (Refer Note 30)
Profit before tax	483.84	+
Enacted income tax rate in India	42.74%	-
Computed expected tax	206.81	
Effect of:		
Impact of exemption u/s 10(23FC) of the Income Tax Act, 1961 available to the Trust	(191.76)	
Income tax expense recognised in the statement of profit and loss	15.05	_

18 Earnings per unit (EPU)

Basic EPU amounts are calculated by dividing the profit for the year attributable to unit holders by the weighted average number of units outstanding during the year

Diluted EPU amounts are calculated by dividing the profit for the year attributable to unit holders by the weighted average number of units outstanding during the year plus the weighted average number of units that would be issued on conversion of all the dilutive potential units into unit capital.

Particulars	Year ended March 31, 2023	For the period from November 01,2021 to March 31, 2022 (Refer Note 30)
Profit after tax for calculating basic and diluted earnings per unit attributable to unitholders (INR millions)	468.79	*
Weighted average number of units in calculating basic and diluted earnings per unit (No. in million)	51.04	
Face value per unit (in INR)	100	•
Basic and diluted earnings per unit (In INR)	7.68	%





Notes to Standalone Financial Statements for the year ended March 31, 2023

All amounts in Rupees million unless otherwise stated

19 Significant accounting judgements, estimates and assumptions

The preparation of the Trust's financial statements requires management to make judgments, estimates and assumptions that affect the reported amounts of revenue, expenses, assets and liabilities and the accompanying disclosures. Uncertainty about these assumptions and estimates could result in outcomes that require a material adjustment to the carrying amount of assets or liabilities affected in future periods.

Judgements

In the process of applying the Trust's accounting policies, management has made the following judgements, which have the most significant effect on the amounts recognised in the financial statements.

(a) Classification of Unitholders' funds

Under the provisions of the InvIT Regulations, Anzen is required to distribute to unitholders not less than ninety percent of the net distributable cash flows of Anzen for each financial year. Accordingly, a portion of the unitholders' funds contains a contractual obligation of the Trust to pay to its unitholders cash distributions. The unitholders' funds could therefore have been classified as compound financial instrument which contain both equity and liability components in accordance with Ind AS 32 - Financial Instruments: Presentation. However, in accordance with SEBI Circulars (No. CIR/IMD/DF/114/2016 dated 20-Oct-2016 and No. CIR/IMD/DF/127/2016 dated 29 November 2016) issued under the InvIT Regulations, the unitholders' funds have been classified as equity in order to comply with the mandatory requirements of Section H of Annexure A to the SEBI Circular dated 20 October 2016 dealing with the minimum disclosures for key financial statements. In line with the above, the distribution payable to unit holders is recognised as liability when the same is approved by the Investment Manager.

Estimates and assumptions

The key assumptions concerning the future and other key sources of estimation uncertainty at the reporting date, that have a significant risk of causing a material adjustment to the carrying amounts of assets and liabilities or fair value disclosures within the next financial year, are described below. The Trust based its assumptions and estimates on parameters available when the financial statements were prepared. Existing circumstances and assumptions about future developments, however, may change due to market changes or circumstances arising that are beyond the control of the Trust. Such changes are reflected in the assumptions when they occur.

(b) Fair valuation and disclosures

SEBI Circulars issued under the InvIT Regulations require disclosures relating to net assets at fair value and total returns at fair value (refer note 20). In estimating the fair value of investments in subsidiaries (which constitute substantial portion of the net assets), the Trust engages independent qualified external valuers to perform the valuation. The management works closely with the valuers to establish the appropriate valuation techniques and inputs to the model. The management reports the valuation report and findings to the Board of the Investment Manager annually to explain the cause of fluctuations in the fair value of the transmission projects. The inputs to the valuation models are taken from observable markets where possible, but where this is not feasible, a degree of judgement is required in establishing fair values. Judgements include considerations of inputs such as WACC, Tax rates, Inflation rates, etc. Changes in assumptions about these factors could affect the fair value.

(c) Impairment of non-current financial assets

Non-current financial assets of the Trust primarily comprise of investments in subsidiaries,

The provision for impairment/(reversal) of impairment of investments in subsidiaries is made based on the difference between the carrying amounts and the recoverable amounts. The recoverable amount of the investments in subsidiaries has been computed by external independent valuation experts based on value in use calculation for the underlying projects (based on discounted cash flow model). On a periodic basis, according to the recoverable amounts of individual portfolio assets computed by the valuation experts, the Trust tests for impairment on the amounts invested in the respective subsidiary companies based on the valuation exercise so carried out, There is no impairment for the year ended March 31, 2023. The key assumptions used to determine the recoverable amount for the underlying projects are disclosed and further explained in Note 21.





20 Financial Instruments by category

Set out below is a comparison, by class, of the carrying amounts and fair value of the Trust's financial instruments as of March 31, 2023 :

Particulars	Amortised cost	Fair value through profit and loss	Fair value through other comprehensive income	Total carrying value	Total fair value
Financial assets					
Cash and cash equivalents	4.10		,	4.10	4.10
Investments (including loan to subsidiaries)	22,700.41			22,700.41	23,555.52
Investments in Mutual funds	- .	472.84	-	472.34	472,84
Other bank balances	176.24	•		175,24	176,24
Other financial assets	0.86	4		0.86	0,86
Total	22,881.61	472,84		23,354.45	24,209.56
Financial liabilities					
Borrowings	7,416,24		,	7,416.24	7,394,03
Trade payables	23,86			23.86	23.86
Other financial liabilities	1,67	*		1,67	1.57
Total	7,441.77		•	7,441.77	7,419.56

Set out below is a comparison, by class, of the carrying amounts and fair value of the Trust's financial instruments as of March 31, 2022 ;

Particulars	Amortised cost	Fair value through profit and loss	Fair value through other comprehensive income	Total carrying value	Total fair value
Financial assets					
Cash and cash equivalents		. *	-		•
investments .	4	*			•
Loans		~		• •	
Other bank balances			-		
Other financial assets	-		-		
Total		-			*
Financial liabilities					
Borrowings	-	•	-		•
Trade payables		*			*
Other financial liabilities	-			•	•
Total		÷		*	

Carrying values of Investments, Loans, other financial assets, borrowings, trade payables and other financial liabilities approximate their fair values.

21 Fair value hierarchy

The following table presents fair value hierarchy of assets and liabilities as of

	Fair value measurement at end of the reporting year using			
Particulars	Quoted prices in	Significant	Significant	
Tar (toutors	active markets (Level 1)	observable inputs	unobservable inputs	
	1	(Level 2)	(Level 3)	
Assets measured at fair value:				
March 31, 2022	***************************************			
Quoted investments - Investment in mutual funds			-	
March 31, 2023	l l	·		
Quoted investments - Investment in mutual funds	472.84		•	
Assets for which fair values are disclosed:				
March 31, 2022	***************************************			
Investment in subsidiaries (including loan to subsidiaries)				
March 31, 2023				
Investment in subsidiaries (including loan to subsidiaries)	-	-	23,555.52	
Liabilities for which fair value disclosures are given:				
March 31, 2022				
Borrowings	- 1	•	-	
March 31, 2023				
Borrowings		7,394,03		

There have been no transfers among Level 1, Level 2 and Level 3,

Investment in mutual funds though unlisted, are quoted on recognised stock exchanges at their previous day NAVs which is the quote for the day.

Description of significant unobservable inputs to valuation:

Significant unobservable inputs	Input for March 31, 2023	Sensitivity of input to the fair value	Increase /(decrease) in fair value March 31, 2023	
14/6.CC	3.580(- 0.550(
WACC	7.50% to 8.55%	+0.5%	-1,204.00	
		-0.5%	1,355.00	
Tax rate (normal tax and MAT)	MAT - 17.47%	+2%	-402.0C	
	Normal tax - 25.17%	-2%	389.00	
Escalation rate for expenses	2.5% to 5%	+20%	-220,02	
		-20%	184.42	





Notes to Standalone Financial Statements for the year ended March 31, 2023 All amounts in Rupees million unless otherwise stated

22 Related party disclosures

- I. List of related parties as per the requirements of Ind AS 24 Related Party Disclosures
- Entity with control over the Trust
 Edelweiss Infrastructure Yield Plus (w.e.f. November 11, 2022)
- b) Entity with significant influence over the Trust Sekura Energy Private Limited (SEPL) - Sponsor and Project Manager Edelweiss Real Assets Managers Limited (ERAML) - Investment Manager Edelweiss Financial Services Limited - Ultimate holding Company of ERAML
- Subsidiaries
 Darbhanga Motihari Transmission Company Limited (w.e.f. November 11, 2022)
 NRSS XXXI (B) Transmission Limited (w.e.f. November 11, 2022)
- II. List of related parties as per Regulation 2(1)(zv) of the InvIT Regulations
- a) Parties to the Trust

Sekura Energy Private Limited (SEPL) - Sponsor and Project manager Edelweiss Real Assets Managers Limited (ERAML) - Investment Manager Axis Trustee Services Limited (ATSL) - Trustee of Anzen India Energy Yield Plus Trust

b) Promoters of the parties to Anzen specified in (a) above

Edelweiss Infrastructure Yield Plus Edelweiss Alternative Asset Advisors Limited (w.e.f. March 29, 2023) Edelweiss Securities and Investments Private Limited (upto March 28, 2023) Axis Bank Limited Promoters of SEPL Promoters of ERAML Promoters of ERAML Promoters of ATSL

- c) Directors of the parties to Anzen specified in (a) above
- i) Directors of SEPL

Avinash Prabhakar Rao Sushant Sujir Nayak Tharuvai Venugopal Rangaswami

ii) Directors of ERAML

Venkatchalam Ramaswamy Subahoo Chordia Sunil Mitra Prabhakar Panda (ceased to be director w.e.f. April 1, 2023) Ranjita Deo Shiva Kumar Bala C Deshpande (appointed as director w.e.f. April 1, 2023)

iii) Key Managerial Personnel of ERAML

Ranjita Deo (Whole Time Director and Chief Investment Officer) Vaibhav Doshi (Chief Financial Officer) (w.e.f. 1 February 2023) Jalpa Parekh (Company Secretary)

iv) Directors of ATSL

Deepa Rath Rajesh Kumar Dahiya Ganesh Sankaran





III. Related party transactions:

Particulars	Name of related party		For the period from
		Year ended	November 01,2021
		March 31, 2023	to March 31, 2022
			(Refer Note 30)
Issue of units	Edelweiss Infrastructure Yield Plus	9,380.00	
Issue of units	Sekura Energy Private Limited	2,380.00	
tssue of units	Axis Bank Limited	500.00	-
issue of NCD .	Axis Bank Limited	3,000.00	-
Interest expense on NCD	Axis Bank Limited	79.66	
Interest income on Loan given	Darbhanga - Motihari Transmission Company Limited	313.25	•
Interest income on Loan given	NRSS XXXI (B) Transmission Limited	243,49	
Interest income on OCD	Darbhanga - Motihari Transmission Company Limited	58.83	v
Interest income on OCD	NRSS XXXI (B) Transmission Limited	32.07	-
Interest income on NCD	Darbhanga - Motihari Transmission Company Limited	20.65	
Loan given	Darbhanga - Motihari Transmission Company Limited	6,910.00	
Loan given	NRSS XXXI (B) Transmission Limited	5,030.00	*
Loan repaid	Darbhanga - Motihari Transmission Company Limited	327.50	
Loan repaid	NRSS XXXI (B) Transmission Limited	298,50	
Reimbursement of expenses	Sekura Energy Private Limited	101.59	
Reimbursement of expenses	Edelweiss Alternative Asset Advisors Limited	0.05	
Unit placement fees	Edelweiss Financial Services Limited	11.09	
Arranger fees for NCD facilities	Axis Bank Limited	8,89	-
Trustee Fee	Axis Trustée Services Limited	0,26	
Distribution to unit holders	Edelweiss Infrastructure Yield Plus	116.31	
Distribution to unit holders	Sekura Energy Private Limited	29.51	4
Distribution to unit holders	Axis Bank Limited	3.97	
Investment in Equity instruments of DMTCL	Edelweiss Infrastructure Yield Plus	5,453.00	
Investment in Equity instruments of NRSS	Edelweiss Infrastructure Yield Plus	4,132.87	
Investment in OCD of DMTCL	Edelweiss Infrastructure Yield Plus	877,10	
Investment in OCD of NRSS	Edelweiss Infrastructure Yield Plus	632,44	*
investment in NCD of DMTCL	Edelweiss Infrastructure Yield Plus	291,00	

IV. Related party balances:

Particulars	Name of related party	As at	As at
		March 31, 2023	March 31, 2022
		[Receivable/ (Payable)]	(Refer Note 30)
Laan to subsidiaries	Darbhanga - Motihari Transmission Company Limited	6,582,50	*
Loan to subsidiaries	NRSS XXXI (B) Transmission Limited	4,731.50	
Trade payables	Sekura Energy Private Limited	-19.59	•
Trade payables	Edelweiss Alternative Asset Advisors Limited	-0.05	
Trade payables	Axis Trustee Services Limited	-0.2€	
Interest accrued but not due on borrowings	Axis Bank Limited	-0.56	~ }
Outstanding OCD	Darbhanga - Motihari Transmission Company Limited	877.10	-
Outstanding OCD	NRSS XXXI (B) Transmission Limited	632,44	.
Outstanding NCD	Darbhanga - Motihari Transmission Company Limited	291.00	. •

Details in respect of related party transactions involving acquisition of InvIT assets as required by Para 4.4(b)(iv) of Section A of Annexure A to SEBI Circular dated 20 October 2016 are as follow:

For the year ended March 31, 2023:

Anzen India Energy Yield Plus Trust has acquired Darbhanga - Motihari Transmission Company Limited ('DMTCL') and NRSS XXXI(B) Transmission Limited ('NRSS') from Edelweiss Infrastructure Yield Plus ('EIYP') pursuant to share purchase agreement dated on 1 November 2022 and subsequent closing on 11 November 2022. The Trust issued its units amounting to Rs. 4,700 million and Rs. 3,600 million to EIYP in exchange of 100% equity stake in DMTCL and NRSS respectively.

Summary of valuation report							
Particulars	DWTCL	NRSS					
Enterprise value as at 30 June 2022	12,907.00	9,897.00					
Method of valuation	Discounted Cash Flow	Discounted Cash Flow					
Discount rate (WACC)	8.45%	8.24%					

Enterprise value as disclosed above are based solely on the fair valuation report dated 18 October 2022 of the independent valuer appointed by the Investment manager under the InvIT Regulations.





23 Capital and other commitments

The Trust has no commitments as on March 31, 2023 (March 31, 2022: Nil).

24 Contingent liability

The Trust has no contingent liability as on March 31, 2023 (March 31, 2022: Nil).

25 Segment reporting

The Trust's activities comprise of owning and investing in SPVs to generate cash flows for distribution to unitholders. Based on the guiding principles given in Ind AS - 108 "Operating Segments", this activity falls within a single operating segment and accordingly the disclosures of Ind AS - 108 have not separately been given.

26 Financial risk management objectives and policies

The Trust's principal financial liabilities comprise of borrowings and other financial liabilities. The main purpose of these financial liabilities is to finance the Trust's operations. The Trust's principal financial assets include investments, loans, cash and bank balances and other financial assets that derive directly from its operations. The Trust may be exposed to market risk, credit risk and liquidity risk. The Investment Manager oversees the management of these risks. All derivative activities for risk management purposes are carried out by specialist teams that have the appropriate skills, experience and supervision. It is the Trust's policy that no trading in derivatives for speculative purposes may be undertaken. The management reviews and agrees policies for managing each of these risks, which are summarised below. The Risk Management policies of the Trust are established to identify and analyse the risks faced by the Trust, to set appropriate risk limits and controls and to monitor risks and adherence to limits. Risk management policies and systems are reviewed regularly to reflect changes in market conditions and the Trust's activities. Management has overall responsibility for the establishment and oversight of the Trust's risk management framework.

(a) Market risk

Market risk is the risk that the fair value of future cash flows of a financial instrument will fluctuate because of changes in market prices. Market risk comprises three types of risk: interest rate risk, currency risk and other price risk such as equity price risk. Financial instruments affected by market risk include loans and borrowings and investments.

Interest rate risk

Interest rate risk is the risk that the fair value or future cash flows of a financial instrument will fluctuate because of changes in market interest rates. The Trust's borrowings are at fixed rate, hence the Trust is not exposed to Interest rate risk.

Foreign currency risk

Foreign currency risk is the risk that the fair value or future cash flows of an exposure will fluctuate because of changes in foreign exchange rates. The Trust did not have any exposure in foreign currency as at March 31, 2023 and as at March 31, 2022.

Equity price risk

The Trust's investments in equity shares of subsidiaries are susceptible to market price risk arising from uncertainties about future values of those investments. Reports on the equity portfolio are submitted to the senior management on a regular basis. The Board of Directors of the Investment Manager reviews and approves all equity investment decisions. At the reporting date, the exposure to equity investments in subsidiary at carrying value was Rs. 9,585.88 Million (March 31, 2022: Nil). Sensitivity analyses of significant unobservable inputs used in the fair value measurement are disclosed in Note 21.

(b) Credit risk

Credit risk is the risk that a counterparty will not meet its obligations under a financial instrument or customer contract, leading to a financial loss. The Trust is exposed to credit risk from its investing activities including loans to subsidiaries, deposits with banks and other financial instruments. As at March 31, 2023, the credit risk is considered low since substantial transactions of the Trust are with its subsidiaries.





(c) Liquidity risk

Uquidity risk is the risk that the Trust may encounter difficulty in meeting its present and future obligations associated with financial liabilities that are required to be settled by delivering cash or another financial asset. The Trust's objective is to, at all times, maintain optimum levels of liquidity to meet its cash and collateral obligations. The Trust requires funds both for short term operational needs as well as for long term investment programs. The Trust closely monitors its liquidity position and deploys a robust cash management system. It aims to minimise these risks by generating sufficient cash flows from its current operations, which in addition to the available cash and cash equivalents and liquid investments will provide liquidity.

The liquidity risk is managed on the basis of expected maturity dates of the financial liabilities. The other financial liabilities are with short term durations. The table below summarises the maturity profile of the Trust's financial liabilities based on contractual undiscounted payments:

Particulars	On demand	Less than 3 months	3 months to 1 year	1 year to 5 years	more than 5 years	Total
As at March 31, 2023						
Non convertible debentures (Secured)				7,415.24	~	7,416.24
Trade payables		23.86		•	*	23.86
Other financial liabilities	-	1.67		. •	*	1.67
interest on borrowings		152.24	459.66	1,530.96	v	2,142.86
	-	177.77	459.66	8,947.20	•	9,584.63
As at March 31, 2022						
Non convertible debentures (Secured)	-		.4			-
Trade payables			٠.	e	,	
Other financial liabilities			,	ů.		
		*	÷	~		





27 Capital management

For the purpose of the Trust's capital management, capital includes issued unit capital and all other reserves attributable to the unit holders of the Trust. The primary objective of the Trust's capital management is to ensure that it maintains a strong credit rating and healthy capital ratios in order to support its business and maximize unit holder value.

The Trust manages its capital structure and makes adjustments to it in light of changes in economic conditions and the requirements of the financial covenants. To maintain or adjust the capital structure, the Trust may adjust the distribution to unitholders (subject to the provisions of InvIT regulations which require distribution of at least 90% of the net distributable cash flows of the Trust to unit holders), return capital to unitholders or issue new units. The Trust monitors capital using a gearing ratio, which is net debt divided by total capital plus net debt. The Trust's policy is to keep the gearing ratio optimum. The Trust includes within net debt, interest bearing loans and borrowings, trade and other payables less cash and cash equivalents, other bank balances and short term investments.

Particulars	As at March 31, 2023	As at March 31, 2022 (Refer Note 30)
Borrowings	7,416.24	
Trade Payables	23.86	
Other financial liabilities	1.67	
Less: cash and other bank balances	(180.34)	
Net debt [A]	7,261.43	
Unit capital	15,624.79	:-
Other equity	272.87	
Total equity capital [B]	15,897.66	
Capital and net debt [C=A+B]	23,159.09	
Gearing ratio (%) [A/C]	0.31	

Financial Covenants

In order to achieve this overall objective, the Trust's capital management, amongst other things, aims to ensure that it meets financial covenants attached to the interest-bearing loans and borrowings that define capital structure requirements. There have been no breaches in the financial covenants of any interestbearing loans and borrowing in the current year.

No changes were made in the objectives, policies or processes for managing capital during the year ended March 31, 2023.

28 Subsequent event

On May 25, 2023, the Board of directors of the Investment Manager approved a distribution of Rs. 2.42 per unit for the period January 01, 2023 to March 31, 2023 to be paid on or before 15 days from the date of declaration.

29 Contingent Consideration

As per the Securities Purchase Agreement, any amounts due to Darbhanga - Motihari Transmission Company Limited ('DMTCL') and NRSS XXXI(B) Transmission Limited ('NRSS') pursuant to any future order passed by any competent authority pursuant to claims or appeals filed by Darbhanga - Motihari Transmission Company Limited ('DMTCL') and NRSS XXXI(B) Transmission Limited ('NRSS') until the Closing Date (including any claims or appeals filed in relation to the CERC Order such as the appeal filed by DMTCL dated June 24, 2022) ("Future Receivables") Anzen India Energy Yield Plus Trust/Darbhanga - Motihari Transmission Company Limited ('DMTCL') and NRSS XXXI(B) Transmission Limited ('NRSS') shall pursuant to the receipt of final, non-appealable orders of a court of competent jurisdiction, be transferred to Edelweiss infrastructure Yield Plus. Based on the management assessment of the possible outcome of these matters and timing thereof, the same is not considered as contingent consideration as per Ind AS 103 Business Combination

30 Previous year figures

The Trust was registered as an irrevocable trust under the Indian Trusts Act, 1882 on November 1, 2021 and as an Infrastructure Investment Trust under the Securities and Exchange Board of India (Infrastructure Investment Trusts) Regulations, 2014 on January 18, 2022. However there were no transactions during the period November 1, 2021 to March 31, 2022. Further, the financial statements of the Trust for the year ended March 31, 2022 included as comparative financial information in the standalone financial statements, have been approved by the Investment Manager's Board of Directors, but have not been subject to audit.

For S R B C & CO LLP

Chartered Accountants

Firm Registration No: 324982E/E300003

FOACCOU

per Amit Singh

Partner

Membership Number: 408869

Place: Pune

Date: May 25, 2023

For and on behalf of the Board of Directors of

Edelweiss Real Assets Managers Limited

(As Investment Manager to Anzen India Energy Yield Plus Trust)

Raniita Deo

CIO & Whole-time Director

DIN No.: 09609160

Jalpa Parèkh

Company Secretary

Membership Number: A44507

Place: Mumbai Date: May 25, 2023



Vaibhay Doshi

Chief Financial Officer



Ground Floor Panchshil Tech Park, Yerwada (Near Don Bosco School) Pune - 411 006, India

Tel: +91 20 6603 6000

INDEPENDENT AUDITOR'S REPORT

To the Unit holders of Anzen India Energy Yield Plus Trust

Report on the Audit of the Consolidated Financial Statements

Opinion

We have audited the accompanying consolidated financial statements of Anzen India Energy Yield Plus Trust (hereinafter referred to as "the InvIT") and its subsidiaries (the InvIT and its subsidiaries together referred to as "the Group") comprising of the consolidated Balance sheet as at March 31 2023, the consolidated Statement of Profit and Loss, including other comprehensive income, the consolidated Statement of Changes in Unit Holders' Equity, the consolidated Statement of Cash Flow for the year then ended, the consolidated Statement of Net Assets at fair value as at March 31, 2023, the consolidated Statement of Total Returns at fair value, the Statement of Net Distributable Cash Flows ('NDCFs') of the InvIT and each of its subsidiaries for the year then ended, and a summary of significant accounting policies and other explanatory notes (hereinafter referred to as "the consolidated financial statements").

In our opinion and to the best of our information and according to the explanations given to us the aforesaid consolidated financial statements give the information required by the Securities and Exchange Board of India (Infrastructure Investment Trusts) Regulations, 2014, as amended including any guidelines and circulars issued thereunder (together referred as the "InvIT Regulations") in the manner so required and give a true and fair view in conformity with the accounting principles generally accepted in India, to the extent not inconsistent with InvIT Regulations, of the consolidated state of affairs of the Group as at March 31, 2023, its consolidated loss including other comprehensive income, its consolidated cash movements and its consolidated movement of the unit holders' funds for the year ended March 31, 2023, its consolidated net assets at fair value as at March 31, 2023, its consolidated total returns at fair value and the net distributable cash flows of the InvIT and each of its subsidiaries for the year ended March 31, 2023.

Basis for Opinion

We conducted our audit of the consolidated financial statements in accordance with the Standards on Auditing (SAs), issued by the Institute of Chartered Accountants of India. Our responsibilities under those Standards are further described in the 'Auditor's Responsibilities for the Audit of the Consolidated Financial Statements' section of our report. We are independent of the Group in accordance with the 'Code of Ethics' issued by the Institute of Chartered Accountants of India together with the ethical requirements that are relevant to our audit of the consolidated financial statements under the provisions of the InvIT Regulations and we have fulfilled our other ethical responsibilities in accordance with these requirements and the Code of Ethics. We believe that the audit evidence we have obtained is sufficient and appropriate to provide a basis for our audit opinion on the consolidated financial statements.



SRBC&COLLP

Key Audit Matters

Key audit matters are those matters that, in our professional judgment, were of most significance in our audit of the consolidated financial statements for the financial year ended March 31, 2023. These matters were addressed in the context of our audit of the consolidated financial statements as a whole, and in forming our opinion thereon, and we do not provide a separate opinion on these matters. For each matter below, our description of how our audit addressed the matter is provided in that context.

We have determined the matters described below to be the key audit matters to be communicated in our report. We have fulfilled the responsibilities described in the Auditor's responsibilities for the audit of the consolidated financial statements section of our report, including in relation to these matters. Accordingly, our audit included the performance of procedures designed to respond to our assessment of the risks of material misstatement of the consolidated financial statements. The results of audit procedures performed by us, including those procedures performed to address the matters below, provide the basis for our audit opinion on the accompanying consolidated financial statements.

Key audit matters

How our audit addressed the key audit matter

Applicability of Appendix D of Ind AS 115 'Service Concession Arrangement' (as described in Note 30 of the consolidated financial statements)

The Group through its subsidiaries acts as a transmission licensee under the Electricity Act, 2003 holding valid licenses for 25 years. Generally, the subsidiaries have entered into Transmission Services Agreements ("TSA") with Long Term Transmission Customers ("LTTC") through a tariff-based bidding process to Build, Own, Operate and Maintain ("BOOM") the transmission infrastructure for a period of 35 years.

The Management of Investment Manager ("management") is of the view that the grantor as defined under Appendix D of Ind AS 115 ("Appendix D") requires transmission licensee to obtain various approvals under the regulatory framework to conduct its operations both during the period of the license as well as at the end of the license period. In the view of management, generally the grantor's involvement and approvals are to protect public interest and are not

Our audit procedures included, among others, the following:

- Obtained and read the TSAs to understand roles and responsibilities of the grantor.
- Evaluated the TSAs to understand whether the grantor controls significant residual interest in the infrastructure at the end of the term of the arrangement through ownership, beneficial ownership or otherwise.
- Discussed with management regarding the extent of grantor's involvement in the transmission assets and grantor's intention not to control the significant residual interest through ownership, beneficial entitlement or otherwise.
- Assessed the positions taken by other entities in India with similar projects/TSAs as to the extent of involvement of the grantor and the



intended to control, through ownership, beneficial entitlement or otherwise, any significant residual interest in the transmission infrastructure at the end of the term of the arrangement.

Accordingly, management is of the view that Appendix D is not applicable to the Group.

Considering the judgement involved in determining the grantor's involvement and whether the grantor controls, through ownership, beneficial entitlement or otherwise, and any significant residual interest in the transmission infrastructure at the end of the term of the arrangement, this is considered as a key audit matter.

How our audit addressed the key audit matter

- consequent evaluation of the applicability of Appendix D for such entities and confirmed our understanding.
- Read and assessed the disclosures included in the consolidated financial statements for compliance with the relevant accounting standards requirements.

Impairment of property, plant and equipment

(as described in Note 3 and 30 of the consolidated financial statements)

The Group owns and operates various power transmission assets. The carrying value of the power transmission assets as at March 31, 2023, included under property, plant and equipment INR 20,976.72 million.

In accordance with Ind AS 36, at each reporting period end, management assesses the existence of impairment indicators of property, plant and equipment. In case of existence of impairment indicators, property, plant and equipment and balances are subjected to impairment test.

The processes and methodologies for assessing and determining the fair value is based on complex assumptions, that by their nature imply the use of management's judgment, in particular with reference to identification of forecast of future cash flows relating to the period covered by the respective subsidiary's transmission license, debt

Our audit procedures included, among others, the following:

- Read the policy, evaluated the design and tested the operating effectiveness of controls over assessment of impairment of property, plant and equipment and the assumptions used by management.
- Obtained and read the valuation report of the Group's independent valuation expert, and assessed the expert's competence, capability and objectivity.
- Involved our subject matter experts to perform an independent review of methodology, estimates and key assumptions (weighted average cost of capital, debt equity ratio, forecast period, terminal growth rate) used in the valuation by the Company's independent valuation expert.
- Tested on sample basis that the tariff revenues considered in the respective



equity ratio, cost of debt, cost of equity, residual value, etc.

Considering the judgment involved in determination of fair values due to inherent uncertainty and complexity of the assumptions used in determination of fair values, this is considered as a key audit matter.

How our audit addressed the key audit matter

valuation models are in agreement with TSAs/tariff orders and evaluated the reasonableness of cost and revenue attributes considered in forecast.

- Tested completeness, arithmetical accuracy and validity of the data used in the calculations.
- Evaluated the adequacy of disclosures included in the consolidated financial statements

<u>Classification of unit holders' funds as equity</u> (as described in Note 30 of the consolidated financial statements)

The InvIT is required to distribute to Unitholders not less than ninety percent of its net distributable cash flows for each financial year. Accordingly, a portion of the unitholders' funds contains a contractual obligation of the InvIT to pay to its Unitholders cash distributions. The Unitholders' funds could therefore have been classified as compound financial instrument which contains both equity and liability components in accordance with Ind AS 32 - Financial Instruments: Presentation. However, in accordance with SEBI Circulars No. CIR/IMD/DF/114/2016 dated October 20, 2016 and No. CIR/IMD/DF/127/2016 dated November 29, 2016 ("SEBI Circulars") issued under the InvIT Regulations, the unitholders' funds have been classified as equity in order to comply with the mandatory requirements of Section H of Annexure A to the SEBI Circular dated October 20. 2016 dealing with the minimum disclosures for key financial statements.

Considering the judgment required for classification of unit holders' funds as equity, this is considered as a key audit matter. Our audit procedures included, among others the following:

- Obtained and read the requirements for classification of financial liability and equity under Ind AS 32 - Financial Instruments: Presentation and evaluated the provisions of SEBI Circulars for classification/presentation of unit holders' funds in the financial statements of an Infrastructure Investment Trust.
- Evaluated the disclosures included in the consolidated financial statements for compliance with the relevant requirements of InvIT regulations.



How our audit addressed the key audit matter

Acquisition of Transmission Special Purpose Vehicles ("SPVs") classified as asset acquisitions (as described in Note 30 of the consolidated financial statements)

The Group acquires operational transmission SPVs from the Sponsor or from third parties. The purchase consideration primarily pertains to the fair value of the transmission assets. All such assets are operational assets with fixed tariff revenues under the Transmission Services Agreements (TSAs) for 35 years. The only key activity for these SPVs is the maintenance of the transmission assets which is outsourced to third parties. There are very few employees in these entities and no other significant processes are performed for earning tariff revenues in any of the SPVs.

Based on evaluation of the above fact pattern vis-a-vis the guidance on definition of business under Ind AS, including evaluation under the optional concentration test, and also keeping in view the relevant guidance on similar fact pattern available under accounting standards applicable in other jurisdictions, management classified the acquisition of transmission SPVs as asset acquisition.

Considering the judgement involved in determining if the acquisition of transmission SPVs constitute business or asset, it is considered as a key audit matter. Our audit procedures included, among others, the following:

- Read the relevant guidance under Ind AS on determining if the acquired SPVs constitutes a business.
- Assessed the activities of the transmission SPVs.
- Read and assessed the Group's accounting policy for recognition and classification on the acquisition of transmission SPVs.
- Discussed with management the key assumption underlying the Group's assessment and tested the underlying data used for classification made by the Group.
- Read and assessed the disclosures in the consolidated financial statements for compliance with the relevant accounting standards requirement.

Disclosures relating to Statement of Net Assets at Fair Value and Statement of Total Returns at Fair Value as per InvIT regulations

(as described in Note 30 of the consolidated financial statements)

The Group is required to disclose Statement of Net Assets at Fair Value and Statement of Total Returns at Fair Value pursuant to SEBI circulars issued

Our audit procedures included, among others the following:



under the InvIT regulations which requires fair valuation of the assets. Such fair valuation has been carried out by the independent valuer appointed by the Group.

For the purpose of the above, fair value is determined by forecasting and discounting future cash flows.

The processes and methodologies for assessing and determining the fair value is based on complex assumptions, that by their nature imply the use of management's judgment, in particular with reference to identification of forecast of future cash flows relating to the period covered by the respective subsidiary's transmission license, debt equity ratio, cost of debt, cost of equity, residual value, etc.

Considering the judgment involved in determination of fair values due to inherent uncertainty and complexity of the assumptions used in determination of fair values, this is considered as a key audit matter.

How our audit addressed the key audit matter

- Read the requirements of InvIT regulations for disclosures relating to Statement of Net Assets at Fair Value and Statement of Total Returns at Fair Value.
- Read the policy, evaluated the design and tested the operating effectiveness of controls over assessment of fair value and the assumptions used by management.
- Read the policy, evaluated the design and tested the operating effectiveness of controls over preparation statement of Net Assets at Fair Value and Statement of Total Returns at Fair Value as per InvIT regulations and the assumption used by management.
- Obtained and read the valuation report by the InvIT's independent valuation expert, and assessed the expert's competence, capability and objectivity.
- Involved our subject matter experts to perform an independent review of methodology, estimates and key assumptions (weighted average cost of capital, debt equity ratio, forecast period, terminal growth rate) used in the valuation by the Company's independent valuation expert.
- Tested on sample basis that the tariff revenues considered in the respective valuation models are in agreement with TSAs/tariff orders and evaluated the reasonableness of cost and revenue attributes considered in forecast.
- Tested completeness, arithmetical accuracy and validity of the data used in the calculations.
- Evaluated the adequacy of disclosures included in the consolidated financial statements.





Other Information

The management of Edelweiss Real Assets Managers Limited (the "Investment Manager") is responsible for the other information. The other information comprises the information included in the Annual report, but does not include the consolidated financial statements and our auditor's report thereon. The Annual report is expected to be made available to us after the date of this auditor's report.

Our opinion on the consolidated financial statements does not cover the other information and we do not express any form of assurance conclusion thereon.

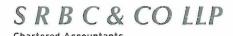
In connection with our audit of the consolidated financial statements, our responsibility is to read the other information identified above when it becomes available and, in doing so, consider whether such other information is materially inconsistent with the consolidated financial statements or our knowledge obtained in the audit or otherwise appears to be materially misstated.

When we read the annual report, if we conclude that there is a material misstatement therein, we are required to communicate the matter to those charged with governance.

Responsibilities of Management for the Consolidated Financial Statements

The Management of the Investment Manager ('the Management') is responsible for the preparation and presentation of these consolidated financial statements that give a true and fair view of the consolidated financial position, consolidated financial performance including other comprehensive income, consolidated cash movements and the consolidated movement of the unit holders' funds for the year ended March 31, 2023, the consolidated net assets at fair value as at March 31, 2023, the consolidated total returns at fair value of the InvIT and the net distributable cash flows of the InvIT and each of its subsidiaries in accordance with the requirements of the InvIT Regulations, the Indian Accounting Standards as defined in Rule 2(1)(a) of the Companies (Indian Accounting Standards) Rules, 2015 (as amended), and other accounting principles generally accepted in India, to the extent not inconsistent with InvIT Regulations. The respective Board of Directors of the companies included in the Group are responsible for maintenance of adequate accounting records for safeguarding of the assets of the Group and for preventing and detecting frauds and other irregularities; selection and application of appropriate accounting policies; making judgments and estimates that are reasonable and prudent; and the design, implementation and maintenance of adequate controls, that were operating effectively for ensuring the accuracy and completeness of the accounting records, relevant to the preparation and presentation of the consolidated financial statements that give a true and fair view and are free from material misstatement, whether due to fraud or error, which have been used for the purpose of preparation of the consolidated financial statements by the management, as aforesaid.





In preparing the consolidated financial statements, the Board of Directors of the Investment Manager and the respective Board of Directors of the companies included in the Group are responsible for assessing the ability of the Group to continue as a going concern, disclosing, as applicable, matters related to going concern and using the going concern basis of accounting unless management either intends to liquidate the Group or to cease operations, or has no realistic alternative but to do so.

The Management and respective Board of Directors of the companies included in the Group are also responsible for overseeing the financial reporting process of the Group.

Auditor's Responsibilities for the Audit of the Consolidated Financial Statements

Our objectives are to obtain reasonable assurance about whether the consolidated financial statements as a whole are free from material misstatement, whether due to fraud or error, and to issue an auditor's report that includes our opinion. Reasonable assurance is a high level of assurance but is not a guarantee that an audit conducted in accordance with SAs will always detect a material misstatement when it exists. Misstatements can arise from fraud or error and are considered material if, individually or in the aggregate, they could reasonably be expected to influence the economic decisions of users taken on the basis of these consolidated financial statements.

As part of an audit in accordance with SAs, we exercise professional judgment and maintain professional skepticism throughout the audit. We also:

- Identify and assess the risks of material misstatement of the consolidated financial statements, whether due to fraud or error, design and perform audit procedures responsive to those risks, and obtain audit evidence that is sufficient and appropriate to provide a basis for our opinion. The risk of not detecting a material misstatement resulting from fraud is higher than for one resulting from error, as fraud may involve collusion, forgery, intentional omissions, misrepresentations, or the override of internal control.
- Obtain an understanding of internal control relevant to the audit in order to design audit procedures that are appropriate in the circumstances, but not for the purpose of expressing an opinion on the effectiveness of the entity's internal control.
- Evaluate the appropriateness of accounting policies used and the reasonableness of accounting estimates and related disclosures made by management.
- Conclude on the appropriateness of management's use of the going concern basis of accounting and, based on the audit evidence obtained, whether a material uncertainty exists related to events or conditions that may cast significant doubt on the ability of the Group to continue as a going concern. If we conclude that a material uncertainty exists, we are required to draw attention in our auditor's report to the related disclosures in the consolidated financial statements or, if such disclosures are inadequate, to modify our opinion. Our conclusions are based on the audit evidence obtained up to the date of our auditor's report. However, future events or conditions may cause the Group to cease to continue as a going concern.
- Evaluate the overall presentation, structure and content of the consolidated financial statements, including the disclosures, and whether the consolidated financial statements





represent the underlying transactions and events in a manner that achieves fair presentation.

Obtain sufficient appropriate audit evidence regarding the financial information of the entities or business activities within the Group of which we are the independent auditors, to express an opinion on the consolidated financial statements. We are responsible for the direction, supervision and performance of the audit of the financial statements of such entities included in the consolidated financial statements of which we are the independent auditors. For the other entities included in the consolidated financial statements, which have been audited by other auditors, such other auditors remain responsible for the direction, supervision and performance of the audits carried out by them. We remain solely responsible for our audit opinion.

We communicate with those charged with governance of the InvIT and such other entities included in the consolidated financial statements of which we are the independent auditors regarding, among other matters, the planned scope and timing of the audit and significant audit findings, including any significant deficiencies in internal control that we identify during our audit.

We also provide those charged with governance with a statement that we have complied with relevant ethical requirements regarding independence, and to communicate with them all relationships and other matters that may reasonably be thought to bear on our independence, and where applicable, related safeguards.

From the matters communicated with those charged with governance, we determine those matters that were of most significance in the audit of the consolidated financial statements for the financial year ended March 31, 2023 and are therefore the key audit matters. We describe these matters in our auditor's report unless law or regulation precludes public disclosure about the matter or when, in extremely rare circumstances, we determine that a matter should not be communicated in our report because the adverse consequences of doing so would reasonably be expected to outweigh the public interest benefits of such communication.

Other Matter

The financial statements of the InvIT for the period ended from November 1, 2021 to March 31, 2022 included as comparative financial information in the accompanying consolidated financial statements, have been approved by the Investment Manager's Board of Directors, but have not been subject to audit.

Report on Other Legal and Regulatory Requirements

Based on our audit, we report that:

 (a) We have sought and obtained all the information and explanations which to the best of our knowledge and belief were necessary for the purposes of our audit of the aforesaid consolidated financial statements;



Chartered Accountants

- (b) The Consolidated Balance Sheet and the Consolidated Statement of Profit and Loss are in agreement with the books of account;
- (c) In our opinion, the aforesaid consolidated financial statements comply with the Accounting Standards (Ind AS) and/or any addendum thereto as defined in Rule 2(1)(a) of the Companies (Indian Accounting Standards) Rules, 2015, as amended, to the extent not inconsistent with InvIT Regulations.

For S R B C & CO LLP Chartered Accountants

ICAI Firm Registration Number: 324982E/E300003

per Amit Singh

Partner

Membership Number: 408869 UDIN: 23408869BGXKKU8210 Place of Signature: Pune

Date: May 25, 2023

Particulars	Notes	Year ended March 31, 2023	November 01, 2021 to March 31, 2022 (Refer Note 35)
INCOME			
Revenue from contract with customers	(16)	936.69	
Income from investment in mutual fund		51.37	
Interest income on investment in fixed deposits	1 1	8.62	
Other income		2.52	
Total income		999.20	
EXPENSES	1 1		
Operation and maintenance expense	1 1	30.60	
Employee benefit expense	(17)	6.79	
Depreciation expense	(3)	770.13	
Finance costs	(18)	439.20	
nvestment management fees (refer Note 19)	1	24.18	
Project management fees (refer Note 19)	1 1	10.53	
nsurance expenses	1 1	20 87	
Legal and professional fees		35.59	
Annual listing fee		2,62	•
Rating fee		2.62	
	1 1	190000000000000000000000000000000000000	
Valuation expenses		0.90	*
Trustee fee	1 1	0.64	•
Payment to auditors	1 1		
Statutory audit fees		3.73	
Other services (including certifications)		0.02	
Other expenses	(19)	7.82	
Fotal expenses		1,356.28	
loss before tax		(357.08)	
Tax expense:			
1) Current tax	(26)	(37.84)	
2) Deferred tax	(26)	157.04	
Loss for the year/period [A]	120,	(319.24)	
Other Comprehensive Income			
tems that will not be reclassified to profit or loss in subsequent periods		(0.01)	
oms that will be reclassified to profit or loss in subsequent periods	1 _		-
Total other comprehensive income for the year/period, net of tax [8]		(0.01)	
total comprehensive income for the year/period, not of tax [A+8]		(319.25)	
oss for the year/period			
Attributable to :			
Unit holders	1 1	(319.24)	*
Non-Controlling interest		,	
otal comprehensive income for the year/period:			
attributable to :	1 1		
Unit holders		(319.25)	9
Non-Controlling interest		,-25,25/	
arnings per unit (Rs. per unit)	(28)	1	
asic and diluted		(5.23)	

Summary of significant accounting policies

The accompanying notes are an integral part of the consolidated financial statements.

As per our report of even date

Chartered Accountants

Firm Registration No: 324982E/E300003

Partner

Membership Number: 408869

Place : Pune

Date: May 25, 2023

A PIERED ACCOUNT

For and on behalf of the Board of Directors of Edelweiss Real Assets Managers Limited

(As investment Manager to Anzen India Energy Yield Plus Trust) Lean

Vaibhav Doshi

Chief Financial Officer

Ranjita Deo CIO & Whole-time Director

DIN No.: 09609160

Parecks Talpa Parekh Company Secretary Membership Number: A44507

Place : Mumbai Date: May 25, 2023



Particulars	Notes	As at March 31, 2023	As at March 31, 2022 (Refer Note 35)
ASSETS			
(1) Non-current assets	1		
(a) Property, plant and equipment	(3)	20,976.72	*
(i) Other financial assets	(4)	7.37	143
(b) Income tax assets (net)		24.36	
Total non-current assets		21,008.45	· · · · · · ·
(2) Current assets			
(a) Financial assets			
(i) Investments	(5)	1,306.42	
(ii) Trade receivables	(7)	12.03	(A)
(iii) Cash and cash equivalents	(8A)	65.35	
(iv) Bank balances other than disclosed in note 8A above	(88)	176.24	
(v) Other financial assets	(4)	656.62	
(b) Other current assets	(6)	31.13	
Total current assets	<u> </u>	2,247.79	·
Total assets		23,256.24	
EQUITY AND LIABILITIES EQUITY (a) Unit capital (b) Other equity Total equity	(9)	15,624.79 (515.19) 15,109.60	:
LIABILITIES	1		
(1) Non-current liabilities	1		
(a) Financial liabilities		4	
(I) Borrowings	(11)	7,416.24	
(b) Provisions	(12)	1.89	
Total non-current liabilities	<u> </u>	7,418.13	
(2) Current liabilities			
(a) Financial liabilities		1	
(i) Trade payables	(13)		
(a) total outstanding dues of micro and small enterprises		4.72	•
(b) total outstanding dues of creditors other than micro enterprises and small enterprises		58.42	(a)
(ii) Other financial liabilities	(14)	632.99	
(b) Other current liabilities	(15)	31.75	
(c) Provisions	(12)	0.63	
(c) Provisions Total current liabilities	(12)	728.51	
Fotal equity and liabilities		23,256,24	

Summary of significant accounting policies

2

The accompanying notes are an integral part of the consolidated financial statements.

As per our report of even date

For S R B C & CO LLP

Chartered Accountants
Firm Registration No: 324982E/E300003

per Amit Singh

Partner

Membership Number: 408869

Place : Pune

Date: May 25, 2023

For and on behalf of the Board of Directors of Edelweiss Real Assets Managers Limited

(As Investment Manager to Anzen India Energy Yield Plus Trust)

Ranjita Deo

CIO & Whole-time Director

DIN No.: 09609160

Vaibhav Doshi Chief Financial Officer

Jalpa Parekh

Company Secretary Membership Number : A44507

Place : Mumbai Date : May 25, 2023



Particulars	Year ended March 31, 2023	For the period from November 01, 2021 to March 31, 2022 (Refer Note 35)
Cash flow from operating activities		
Loss before tax	(357.08)	-
Adjustments to reconcile loss before tax to net cash flows:		
Depreciation expenses	770.13	*
Interest income on investment in fixed deposits	(8.62)	••
Income from investment in mutual fund	(51.37)	*
Finance costs	439.20	-
Operating profit before working capital changes	792.26	
Working capital adjustment		
(Increase) / Decrease in other assets	(10.17)	
(Increase) / Decrease in other financial assets	(313.68)	
(Increase) / Decrease in trade receivables	1,407.59	47
Increase / (Decrease) in trade payables	32.19	
Increase / (Decrease) in provisions	(0.16)	•
Increase / (Decrease) in other liabilities	29.35	
Increase / (Decrease) in other financial liabilities	(994.78)	•
Cash flow generated from operations	942.60	-
Direct taxes paid (net of refunds)	(60.89)	
Net cash flow from operating activities [A]	881.71	-
Cash flow from investing activities		
Acquisition of property, plant and equipment#	(13,446.85)	
Acquisition of other assets (net of other liabilities)#	(1,811.45)	
Investment in fixed deposits	(9,426.33)	
Proceeds from maturity of fixed deposits	10,424.36	₩,
Investment in mutual funds	(8,693.97)	**
Proceeds from sale of investment in mutual funds	8,006.51	*
Interest income on investment in fixed deposits	8.46	*
Net cash flow used in investing activities [B]	(14,939.27)	-
Cash flow from financing activities	· · · · · · · · · · · · · · · · · · ·	
Proceeds from issue of Unit capital*	7,500.00	₩:
Payment of unit issue expenses	(175.21)	*
Proceeds from non convertible debentures (secured)	7,500.00	•
Repayment of non convertible debentures (secured)	(12,294.00)	₩
Acquisition of borrowings#	12,160.67	•
payment of distributions to unit holders	(195.92)	•
Payment of interest on NCD	(296.33)	*
Payment of upfront fees for NCD	(91.63)	
Net cash flow from financing activities [C]	14,107.58	•
Net increase / (decrease) in cash and cash equivalents [A+B+C]	50.02	*
Cash and cash equivalents at the beginning of the year (refer Note 8A)		
Cash and cash equivalents on acquisition	15.33	
Cash and cash equivalents at the end of the year (refer Note 8A)	65.35	•

^{*}Trust has purchased for 16.30 million and 9.83 million equity shares issued by Darbhanga - Motihari Transmission Company Limited ('DMTCL') and NRSS XXXI(B) Transmission Limited ('NRSS') in exchange of issue if its 83.00 million units. The same has not been reflected in cash flow being a non-cash transaction.

 $[\]mbox{\# Pertains to projects acquired during the year viz. DMTCL and NRSS- Refer Note 32$

Components of cash and cash equivalents:	As at March 31, 2023
Balances with banks :	
- On current accounts	65.35
- Deposit with original maturity of less than 3 months	-
Total cash and cash equivalents (refer note 8A)	65.35





Anzen India Energy Yield Plus Trust Consolldated Cash Flow Statement for the year ended March 31, 2023 All amounts in Rupees million unless otherwise stated

Reconciliation between opening and closing balances for liabilities arising from financing activities (including current maturities)

Particulars	Year ended March 31, 2023
Opening total borrowings (including interest accrued but not due)	
Cash flow	
- Interest paid	(296.33)
- Proceeds/(repayments)	7,500.00
Interest accrued	298.00
Others (ancillary borrowing cost)	(83.76)
Closing total borrowings (including interest accrued but not due)	7,417.91

Summary of significant accounting policies

As per our report of even date

For S R B C & CO LLP Chartered Accountants

Firm Registration No: 324982E/E300003

per Amit Singh Partner

Membership Number: 408869

Place : Pune Date : May 25, 2023 For and on behalf of the Board of Directors of Edelweiss Real Assets Managers Limited

(As Investment Manager to Anzen India Energy Yield Plus Trus

Ranjita Deo CIO & Whole-time Director DIN No. : 09609160

Vaibhav Doshi Chief Financial Officer

Jalpa Parekh Company Secretary Membership Number: A44507

Place : Mumbai

Date : May 25, 2023





Anzen India Energy Yield Plus Trust Consolidated Statement of Changes in Unit holders' Equity for the year ended March 31, 2023 All amounts in Rupees million unless otherwise stated

A. Unit capital

Particulars	No. of units in million	Amount
As at November 01, 2021 (Refer Note 35)	- 1	
Units issued during the year (refer note 8)		•
As at March 31, 2022		
Units issued during the year [refer note 9(a)]	158.00	15,800.00
Less: Issue expenses [refer note 9(b)]		(175.21)
As at March 31, 2023	158.00	15,624.79

B. Other equity

Particulars	Reserves and Surplus	Other comprehensive income	Total
	Retained Earnings	Actuarial gain/(loss) on defined liabilities	
As at November 01, 2021 (Refer Note 35)			•
Profit for the period	-	*	
Other comprehensive income for the period	~		-
As at March 31, 2022			
Loss for the year	(319.26)		(319.26)
Other comprehensive income for the year		(0.01)	(0.01)
Less: Distribution during the year	(195.92)		(195.92)
As at March 31, 2023	(515.18)	(0.01)	(515.19)

Note

The distribution during the year does not include the distribution relating to last quarter of FY 2022-23 which will be paid after March 31, 2023.

The distributions made by Anzen to its unitholders are based on the Net Distributable Cash Flows (NDCF) of Anzen under the InvIT Regulations and hence part of the same includes repayment of capital as well.

The accompanying notes are an integral part of the consolidated financial statements.

As per our report of even date

For S R B C & CO LLP Chartered Accountants

Firm Registration No: 324982E/E300003

EDACCO

per Amit Singh

Partner

Membership Number: 408869

Place : Pune

Date: May 25, 2023

For and on behalf of the Board of Directors of Edelweiss Real Assets Managers Limited

(As Investment Manager to Anzen India Energy Yield Plus Trust)

Ranjita Deo

CIO & Whole-time Director

DIN No.: 09609160

Vaibhav Doshi Chief Financial Officer

958ts

Jalpa Parekh Company Secretary

Membership Number: A44507

Place : Mumbai Date : May 25, 2023

Notes to consolidated financial statements for the year ended March 31, 2023

Disclosures Pursuant To SEBI Circulars

(SEBI Circular No. CIR/IMD/DF/114/2016 dated October 20, 2016 and No. CIR/IMD/DF/127/2016 dated November 29, 2016 issued under the inviT Regulations)

Statement of Net Assets at Fair Value as at March 31, 2023 (refer note 2 below)

(Rs. in million)

Particulars	Book Value	Fair Value
A. Assets	23,256.24	24,840.40
8. Liabilities (at book value)	8,146.64	8,146.64
C . Net Asset Value (A-B)	15,109.60	16,693.76
D . Number of units	158.00	158.00
E. NAV (C/D)	95.63	105.66

Notes:

 Project wise break up of Fair value of Assets as at March 31, 2023 	(Rs. in million)
Particulars	Fair Value
Darbhanga - Motihari Transmission Company Limited ("DMTCL")	13,849.80
NRSS XXXI (B) Transmission Limited ("NRSS")	10,337.42
Sub total	24,187.22
InvIT Assets	653.18
Total Assets	24,840.40

Fair values of total assets (including project wise break up for DMTCL and NRSS of fair value of total assets) as at March 31, 2023 as disclosed above are based solely on the fair valuation report dated May 23, 2023 of the independent valuer appointed by the investment manager under the inviT Regulations.

B. Statement of Total Return at Fair Value (refer note 1 below)

(Rs. in million)

Particulars	Year ended March 31, 2023
Total Comprehensive Income (as per the Statement of Profit and Loss)	(319.25)
Add/(less): Other Changes in Fair Value (e.g., in investment property, property, plant &	1913-2110
equipment (if cost model is followed)) not recognized in Total Comprehensive Income (refer	1,584.16
note 1 below)	
Total Return	1,264.91

Notes:

- 1. Fair value of assets as at March 31, 2023 and other changes in fair value for the year then ended as disclosed in the above tables are based on fair valuation report issued by the independent valuer appointed under the InvIT regulations.
- 2. Sensitivity analysis with respect to significant unobservable inputs used in the fair value measurement has been disclosed in Note 23.

As per our report of even date

For SRBC&COLLP

Chartered Accountants Firm Registration No: 324982E/E300003

new Amit Slock

Partner

Membership Number : 408869 Place : Pune

Date : May 25, 2023

PEDACCOU

Antijita Deo'

CIO & Whole-time Director

For and on behalf of the Board of Directors of

(As Investment Manager to Anzen India Energy Yield Plus Trust)

Edelweiss Real Assets Managers Limited

DIN No.: 09609160

Jalpa Parekh Company Secretary

Membership Number : A44507

Place : Mumbai Date : May 25, 2023 Assets Menagers Lindgers Lindg

Vaibhav Doshi

Chief Financial Officer

Notes to Consolidated Financial Statements for the period ended March 31, 2023

Disclosures Pursuant To SEBI Circulars

(SEBI Circular No. CIR/IMD/DF/114/2016 dated October 20, 2016 and No. CIR/IMD/DF/127/2016 dated November 29, 2016 issued under the InviT Regulations)

ADDITIONAL DISCLOSURES AS REQUIRED BY PARAGRAPH 6 OF ANNEXURE A TO THE SEBI CIRCULAR NO. CIR/IMD/DF/127/2016

A) Statement of Net Distributable Cash Flows (NDCFs) of Anzen India Energy Yield Plus Trust

(Rs. in Million)

	(Rs. in Million)
Description	Year ended
	March 31, 2023
Inflow from Project SPV Distributions	
Cash flows received from SPVs in the form of interest / accrued interest / additional interest	712.87
Add: Cash flows received from SPVs in the form of dividend	-
Add: Cash flows from the SPVs towards the repayment of the debt provided to the SPVs by the Anzen Trust	626.00
and/or redemption of debentures issued by SPVs to the Anzen Trust	
Add: Cash flows from the SPVs through capital reduction by way of a buy back or any other means as	
permitted, subject to applicable law	
Inflow from Investments / Assets	<u> </u>
Add: Cash flows from sale of equity shares or any other investments in SPVs adjusted for amounts reinvested	
or planned to be reinvested	
Add: Cash flows from the sale of the SPVs not distributed pursuant to an earlier plan to reinvest, or if such	4
proceeds are not intended to be invested subsequently	
Inflow from Liabilities	-
Add: Cash flows from additional borrowings (including debentures / other securities), fresh issuance of units,	15,000.00
etc.	
Other Inflows	*
Add: Any other income accruing at the Anzen Trust and not captured above, as deemed necessary by the	35.09
Investment Manager, including but not limited to interest / return on surplus cash invested by the Anzen	
Trust	
Total cash inflow at the Anzen Trust level (A)	16,373.96
Outflow for Anzen Trust Expenses / Taxes	hittelessation and the second
Less: Any payment of fees, interest and expenses incurred at the Anzen Trust, including but not limited to	(438.76
the fees of the Investment Manager, Project Manager, Trustee, Auditor, Valuer, Credit Rating Agency, etc.	
Less: Income tax (if applicable) for standalone Anzen Trust and / or payment of other statutory dues	(15.05)
Outflow for Liabilities	
Less: Repayment of third-party debt (principal) / redeemable preference shares / debentures, etc., net of	, · · · · ·
any debt raised by refinancing of existing debt	
Less: Net cash set aside to comply with borrowing requirements such as DSRA, minimum cash balance, etc.	(155.00
Outflow for Assets	-
Less: Amount invested in any of the SPVs	(15,071.00
Less: Amounts set aside to be invested or planned to be invested, as deemed necessary by the investment	*
Manager in compliance with the InvIT Regulations	
Less: Investments including acquisition of other SPVs	.*
Other Outflows	
Less: Any provision or reserve deemed necessary by the Investment Manager for expenses which may be	(102.47
due in future	•
Add / Less: Amounts added/ retained in accordance with the transaction documents or the loan agreements	*
in relation to the Anzen Trust	
Less: Any other expense of the Anzen Trust not captured herein as deemed necessary by the Investment	
Manager	
Add / Less: Any other adjustment to be undertaken by the Board to ensure that there is no double counting	
of the same item for the above calculations	
Total cash outflow/retention at the Anzen Trust level (B)	(15,782.28
Net Distributable Cash Flows (C) = (A+B)	591.68

^{*} Rs 195.92 million distribution has been made during the year.





Notes to Consolidated Financial Statements for the period ended March 31, 2023

Disclosures Pursuant To SEBI Circulars

(SEBI Circular No. CIR/IMD/DF/114/2016 dated October 20, 2016 and No. CIR/IMD/DF/127/2016 dated November 29, 2016 issued under the InvIT Regulations)

B) Statement of Net Distributable Cash Flows (NDCFs) of underlying SPVs

i) Darbhanga - Motihari Transmission Company Limited ('DMTCL')

Description	Year ended
	March 31, 2023
Profit after tax as per profit and loss account (standalone) (A)	(248.70)
Reversal of Distributions charged to P&L	· ·
Add: Interest (including interest on unpaid interest, if any) on loans availed from / debentures issued to the	391.94
Anzen Trust, as per profit and loss account	
Adjustment of Non-cash items	
Add: Depreciation, impairment (in case of impairment reversal, same will be deducted) and amortisation as per profit and loss account.	246.96
Add / less: Any other item of non-cash expense / non-cash income (net of actual cash flows for these items), including but not limited to	•
Any decrease/increase in carrying amount of an asset or a liability recognised in profit and loss account on	(8.81)
measurement of the asset or the liability at fair value;	(0.61)
• Interest cost as per effective interest rate method (difference between accrued and actual paid);	73.58
Deferred tax, lease rents, provisions, etc.	3.50
Adjustments for Assets on Balance Sheet	3.30
Add / less: Decrease / increase in working capital	388.98
Add / less: Loss / gain on sale of assets / investments	(8.52)
Add: Net proceeds (after applicable taxes) from sale of assets / investments adjusted for proceeds	(3.52)
reinvested or planned to be reinvested.	
Add: Net proceeds (after applicable taxes) from sale of assets / investments not distributed pursuant to an	*
earlier plan to reinvest, if such proceeds are not intended to be invested subsequently.	
Less: Capital expenditure, if any.	(7.02)
Less: Investments made in accordance with the investment objective, if any.	
Adjustments for Liabilities on Balance Sheet	*
Less: Repayment of third-party debt (principal) / redeemable preference shares / debentures, etc., net of	•
any debt raised by refinancing of existing debt.	
Less: Net cash set aside to comply with borrowing requirements such as DSRA, minimum cash balance, etc.	•
Add: Proceeds from additional borrowings (including debentures / other securities), fresh issuance of equity	•
shares / preference shares, etc.	
Less: Payment of any other liabilities (not covered under working capital)	~
Other Adjustments	~
Less: Any provision or reserve deemed necessary by the Investment Manager for expenses / liabilities which	•
may be due in future.	
Add / less: Amounts added or retained in accordance with the transaction documents or the loan	(385.33)
agreements in relation to the SPVs.	
Add / less: Any other adjustment to be undertaken by the Board to ensure that there is no double counting	*
of the same item for the above calculations.	
Add: Such portion of the existing cash balance available, if any, as deemed necessary by the investment	. *
Manager in line with the InvIT Regulations.	
Total Adjustments (B)	695.28
Net Distributable Cash Flows (C) = (A+B)	446.58

During the period, amount being at least 90% has already been distributed to Anzen.





Notes to Consolidated Financial Statements for the period ended March 31, 2023

Disclosures Pursuant To SEBI Circulars

(SEBI Circular No. CIR/IMD/DF/114/2016 dated October 20, 2016 and No. CIR/IMD/DF/127/2016 dated November 29, 2016 issued under the InvIT Regulations)

ii) NRSS XXX1(B) Transmission Limited ('NRSS')

Description	Year ended
	March 31, 2023
Profit after tax as per profit and loss account (standalone) (A)	(167.36)
Reversal of Distributions charged to P&L	÷
Add: Interest (including interest on unpaid interest, if any) on loans availed from / debentures issued to the	287.47
Anzen Trust, as per profit and loss account	
Adjustment of Non-cash items	~
Add: Depreciation, impairment (in case of impairment reversal, same will be deducted) and amortisation as	140.08
Add / less: Any other item of non-cash expense / non-cash income (net of actual cash flows for these items),	~
including but not limited to	
Any decrease/increase in carrying amount of an asset or a liability recognised in profit and loss account on	(3.36)
measurement of the asset or the liability at fair value;	,,
Interest cost as per effective interest rate method (difference between accrued and actual paid);	58.50
Deferred tax, lease rents, provisions, etc.	1.06
Adjustments for Assets on Balance Sheet	
Add / less: Decrease / increase in working capital	199.07
Add / less: Loss / gain on sale of assets / investments	(6.35)
Add: Net proceeds (after applicable taxes) from sale of assets / investments adjusted for proceeds	*
reinvested or planned to be reinvested.	
Add: Net proceeds (after applicable taxes) from sale of assets / investments not distributed pursuant to an	*
earlier plan to reinvest, if such proceeds are not intended to be invested subsequently.	
Less: Capital expenditure, if any.	*
Less: Investments made in accordance with the investment objective, if any.	* *
Adjustments for Liabilities on Balance Sheet	**
Less: Repayment of third-party debt (principal) / redeemable preference shares / debentures, etc., net of	*
any debt raised by refinancing of existing debt.	
Less: Net cash set aside to comply with borrowing requirements such as DSRA, minimum cash balance, etc.	•
Add: Proceeds from additional borrowings (including debentures / other securities), fresh issuance of equity	
shares / preference shares, etc.	
Less: Payment of any other liabilities (not covered under working capital)	*
Other Adjustments	
Less: Any provision or reserve deemed necessary by the Investment Manager for expenses / liabilities which	· *
may be due in future.	
Add / less: Amounts added or retained in accordance with the transaction documents or the loan	(196.63)
agreements in relation to the SPVs.	
Add / less: Any other adjustment to be undertaken by the Board to ensure that there is no double counting	
of the same item for the above calculations.	
Add: Such portion of the existing cash balance available, if any, as deemed necessary by the investment	*
Manager in line with the InvIT Regulations.	
Total Adjustments (B)	479.84
Net Distributable Cash Flows (C) = (A+B)	312.48

During the period, amount being at least 90% has already been distributed to Anzen.





Notes to consolidated financial statements for the year ended March 31, 2023

All amounts in Rupees million unless otherwise stated

The consolidated financial statements comprise financial statements of Anzen India Energy Yield Plus Trust ("the Trust" or "Anzen") and its subsidiaries (collectively, the Group). Anzen is an irrevocable trust settled by Sekura Energy Private Limited(the "Sponsor") on November 01, 2021 pursuant to the Trust Deed under the provisions of the Indian Trusts Act, 1882 and registered with Securities Exchange Board of India ("SEBI") under the SEBI (Infrastructure investment Trust) Regulations, 2014 as an Infrastructure Investment Trust on January 18, 2022 having registration number IN/InvIT/21-22/0020. The Trustee of Anzen is Axis Trustee Services Limited (the "Trustee"). The Investment manager for Anzen is Edelweiss Real Assets Managers Limited (the "Investment Manager" or the "Management"). The objectives of Anzen are to undertake activities as an infrastructure investment trust in accordance with the provisions of the InvIT Regulations and the Trust Deed. The principal activity of Arizen is to own and invest in power transmission assets and renewable energy assets in India with the objective of producing stable and sustainable distributions to unitholders.

As at March 31, 2023, Anzen has following project entities ("Special Purpose Vehicles" or "SPVs") which are transmission infrastructure projects developed on Build, Own, Operate and Maintain ('800M') basis

(a) Darbhanga - Motihari Transmission Company Limited ("DMTCL")

(b) NRSS XXXI (B) Transmission Limited ("NRSS")

These SPVs have executed Transmission Services Agreements ("TSAs") with Long term transmission customers under which the SPVs have to maintain the transmission infrastructure for 35 vears post commissioning.

The address of the registered office of the Investment Manager is Plot 294/3, Edelweiss House, off CST Road, Kalina, Santacruz - East. Mumbai 400098. Maharashtra. India. The financial statements were authorised for issue in accordance with resolution of Board of Directors of the Investment Manager on May 25, 2023

BASIS OF PREPARATION, MEASUREMENT AND SIGNIFICANT ACCOUNTING POLICIES

2.1 Basis of preparation of financial statements

The consolidated financial statements comprise of the Consolidated Balance Sheet as at March 31, 2023, the Consolidated Statement of Profit and Loss including the Statement of Other Comprehensive Income, the Consolidated Statement of Cash Flow and the Consolidated Statement of Changes in Unit Holders' Equity for the year then ended and the Consolidated Statement of Net Assets at fair value as at March 31, 2023 and the Consolidated Statement of Total Returns at fair value and the Statement of Net Distributable Cash Flows (NDCFs') of the Trust, the underlying holding company ("HoldCo") and each of its subsidiaries for the year then ended and a summary of significant accounting policies and other explanatory notes prepared in accordance with Indian Accounting Standards as defined in Rule 2(1)(a) of the Companies (Indian Accounting Standards) Rules, 2015(as amended), prescribed under Section 133 of the Companies Act, 2013 ("Ind A5") read with SEBI (Infrastructure Investment Trusts) Regulations, 2014, as amended and the circulars issued thereunder ("InvIT Regulations"). The consolidated financial statements have been prepared on a historical cost basis, except for the following assets and liabilities which have been measured at fair value:

- · Derivative financial instruments
- Certain financial assets measured at fair value (e.g. Liquid mutual funds)

The consolidated financial statements are presented in Indian Rupees Million, except when otherwise indicated.

As per regulation 20 of INVIT regulations 2014, the Group is eligible for a total debt (net of cash and cash equivalents) of 70% to AUM. As at March 31, 2023, the total debt (net of cash and cash equivalents) to AUM is within the prescribed limits.

Basis of Consolidation

The consolidated financial statements comprise the financial statements of the Trust and its subsidiaries as at March 31, 2023, Control is achieved when the Group is exposed, or has rights, to able returns from its involvement with the investee and has the ability to affect those returns through its power over the investee. Specifically, the Group controls an investee if and only if

- Power over the investee (i.e. existing rights that give it the current ability to direct the relevant activities of the investee
- · Exposure, or rights, to variable returns from its involvement with the investee, and
- The ability to use its power over the investee to affect its returns

Generally, there is a presumption that a majority of voting rights result in control. To support this presumption and when the Group has less than a majority of the voting or similar rights of an investee, the Group considers all relevant facts and circumstances in assessing whether it has power over an investee, including

- . The contractual arrangement with the other vote holders of the investee
- · Rights arising from other contractual arrangements
- . The Group's voting rights and potential voting rights
- . The size of the Group's holding of voting rights relative to the size and dispersion of the holdings of the other voting rights holders

The Group re-assesses whether or not it controls an investee if facts and circumstances indicate that there are changes to one or more of the three elements of control. Consolidation of a subsidiary begins when the Group obtains control over the subsidiary and ceases when the Group loses control of the subsidiary. Assets, liabilities, income and expenses of a subsidiary acquired or disposed of during the year are included in the consolidated financial statements from the date the Group gains control until the date the Group ceases to control the subsidiary.

Consolidated financial statements are prepared using uniform accounting policies for like transactions and other events in similar circumstances, if a member of the group uses accounting policies other than those adopted in the consolidated financial statements for like transactions and events in similar circumstances, appropriate adjustments are made to that group member's financial statements in preparing the consolidated financial statements to ensure conformity with the group's accounting policies.

The financial statements of all entities used for the purpose of consolidation are drawn up to same reporting date as that of the parent, i.e., period ended on March 31.

(a) Combine like items of assets, liabilities, equity, income, expenses and cash flows of the parent with those of its subsidiaries. For this purpose, income and expenses of the subsidiary are based on the amounts of the assets and liabilities recognised in the consolidated financial statements at the acquisition date.

(b) Offset (eliminate) the carrying amount of the parent's investment in each subsidiary and the parent's portion of equity of each subsidiary.

(c) Eliminate in full intragroup assets and liabilities, equity, income, expenses and cash flows relating to transactions between entities of the group (profits or losses resulting from intragroup transactions that are recognised in assets, such as inventory and fixed assets, are eliminated in full).

Intragroup losses may indicate an impairment that requires recognition in the consolidated financial statements. Ind AS 12 Income Taxes applies to temporary differences that arise from the elimination of profits and losses resulting from intragroup transactions.

Profit or loss and each component of other comprehensive income (OCI) are attributed to the unit holders of the Trust and to the non controlling interests (if any), even if this results in the noncontrolling interests having a deficit balance. When necessary, adjustments are made to the financial statements of subsidiaries to bring their accounting policies into line with the Group's accounting policies. All intra-group assets and liabilities, equity, income, expenses and cash flows relating to transactions between members of the Group are eliminated in full on

A change in the ownership interest of a subsidiary, without a loss of control, is accounted for as an equity transaction. If the Group loses control over a subsidiary, it:

- Derecognises the assets (including goodwill) and liabilities of the subsidiary
- . Derecognises the carrying amount of any non-controlling interests Derecognises the cumulative translation differences recorded in equity
- · Recognises the fair value of the consideration received
- · Recognises the fair value of any investment retained
- Recognises any surplus or deficit in profit or loss
- Reclassifies the parent's share of components previously recognised in OCI to profit or loss or retained earnings, as appropriate, as would be required if the Group had directly disposed of the related assets or liabilities.





2.2 Summary of significant accounting policies

The following is the summary of significant accounting policies applied by the Group in preparing its Consolidated financial statements:

a) Acquisition of Transmission SPVs classified as asset acquisitions

The Group acquires operational transmission and Solar Project SPVs from the Soonsor or from third party. The purchase consideration primarily pertains to the fair value of the transmission assets. All such assets are operational assets with fixed tariff revenues under the Transmission Services Agreements (TSAs) for 35 years . The only key activity for these SPVs is the maintenance of the transmission assets which is outsourced to third parties and partially done in house. There are few employees in these entities and no other significant processes are performed for

Based on evaluation of the above fact pattern vis-a-vis the guidance on definition of business under Ind AS and also keeping in view the relevant guidance on similar fact pattern available under accounting standards applicable in other jurisdictions, the management has classified the acquisition of transmission SPVs as asset acquisition.

b) Current versus non-current classification

The Group presents assets and liabilities in the balance sheet based on current/ non-current classification. An asset is treated as current when it is:

- Expected to be realised or intended to be sold or consumed in normal operating cycle
- Held primarily for the purpose of trading
- Expected to be realised within twelve months after the reporting year, or
- Cash or cash equivalent unless restricted from being exchanged or used to settle a liability for at least twelve months after the reporting year

All other assets are classified as non-current.

A liability is current when:

- It is expected to be settled in normal operating cycle
- It is held primarily for the purpose of trading
- It is due to be settled within twelve months after the reporting year, or
- There is no unconditional right to defer the settlement of the liability for at least twelve months after the reporting year

The terms of the liability that could, at the option of the counterparty, result in its settlement by the issue of equity instruments do not affect its classification.

The Group classifies all other liabilities as non-current.

Deferred tax assets and liabilities are classified as non-current assets and liabilities. The operating cycle is the time between the acquisition of assets for processing and their realisation in cash and cash equivalents. The Group has identified twelve months as its operating cycle.

Foreign currencies

The Group's Consolidated financial statements are presented in INR, which is its functional currency. The Group does not have any foreign operation.

Transactions and balances

Transactions in foreign currencies are initially recorded by the Group's entities at their respective functional currency spot rates at the date the transaction first qualifies for recognition Monetary assets and liabilities denominated in foreign currencies are translated at the functional currency spot rates of exchange at the reporting date.

Differences arising on settlement or translation of monetary items are recognised in profit or loss

Non-monetary items that are measured in terms of historical cost in a foreign currency are translated using the exchange rates at the dates of the initial transactions

The Group measures financial instruments such as mutual funds at fair value at each balance sheet date.

Fair value is the price that would be received to sell an asset or paid to transfer a liability in an orderly transaction between market perticipants at the measurement date. The fair value measurement is based on the presumption that the transaction to sell the asset or transfer the liability takes place either:

In the principal market for the asset or liability, or

In the absence of a principal market, in the most advantageous market for the asset or liability.

The principal or the most advantageous market must be accessible by the Group,

The fair value of an asset or a liability is measured using the assumptions that market participants would use when pricing the asset or liability, assuming that market participants act in their economic best interest. A fair value measurement of a non-financial asset takes into account a market participant's ability to generate economic benefits by using the asset in its highest and best use or by selling it to

another market participant that would use the asset in its highest and best use The Group uses valuation techniques that are appropriate in the circumstances and for which sufficient data are available to measure fair value, maximising the use of relevant observable

inputs and minimising the use of unobservable inputs. All assets and liabilities for which fair value is measured or disclosed in the financial statements are categorised within the fair value hierarchy, described as follows, based on the lowest level

input that is significant to the fair value measurement as a whole:

Level 1 - Quoted (unadjusted) market prices in active markets for identical assets or liabilities;

Level 2- Valuation techniques for which the lowest level input that is significant to the fair value measurement is directly or indirectly observable;

Level 3 - Valuation techniques for which the lowest level input that is significant to the fair value measurement is unobservable.

For assets and liabilities that are recognised in the financial statements on a recurring basis, the Group determines whether transfers have occurred between levels in the hierarchy by reassessing categorisation (based on the lowest level input that is significant to the fair value measurement as a whole) at the end of each reporting period,
In estimating the fair value of transmission assets/projects, the Group engages independent qualified external valuers to perform the valuation. The management works closely with

the external valuers to establish the appropriate valuation techniques and inputs to the model. The management in conjunction with the external valuers also compares the change in fair value with relevant external sources to determine whether the change is reasonable. The management reports the valuation report and findings to the Board of the Investment Manager annually to explain the cause of fluctuations in the fair value of the transmission projects,

At each reporting date, the management analyses the movement of assets and liabilities which are required to be remeasured or reassessed as per the Group's accounting policies. For this analysis, the management verifies the major inputs applied in the latest valuation by agreeing the information in the valuation computation to contracts and other relevant documents.

The management also compares the change in the fair value of each asset and liability with relevant external sources to determine whether the change is reasonable.

For the purpose of fair value disclosures, the Group has determined classes of assets and liabilities on the basis of the nature, characteristics and risks of the asset or liability and the level of the fair value hierarchy, as explained above.

This note summarises accounting policy for fair value. Other fair value related disclosures are given in the relevant notes.

- Disclosures of Statement of Net Assets at fair value and Statement of Total Returns at fair value
- Quantitative disclosures of fair value measurement hierarchy (note 23)
- investment in quoted mutual fund (note 5)
- Financial instruments (including those carried at amortised cost) (note 24)

Revenue from contracts with customer

Revenue from contracts with customers is recognised when control of the goods or services are transferred to the customer at an amount that reflects the consideration to which the Group expects to be entitled in exchange for those goods or services. The Group has concluded that it is the principal in its revenue arrangements because it typically controls the services before transferring them to the customer.





Power transmission services

Revenue from contracts with customers comprises of revenue from power transmission services rendered in India to Long Term Transmission Customers (LTTCs) pursuant to the respective Transmission Services Agreements (TSAs) executed by the Group with LTTCs for years of 35 years. The Group is required to ensure that the transmission assets meet the minimum availability criteria under the respective TSAs. The Group's performance obligation vide the TSAs is to provide power transmission services. The performance obligation is satisfied over time as the customers receive and consume the benefits provided by the Group's performance as the Group performs. Accordingly, the revenue from power transmission services is recognised over time based on the transmission asset availabilities and the tariff charges approved under the respective CERC tariff orders and includes unbilled revenues accrued up to the end of the accounting year. The payment is generally due within 60 days.

Operation and maintenance service

Revenue from operation and maintenance contracts are recognised pro-rata over the year of the contract as and when services are rendered.

Contract balances

A receivable represents the Group's right to an amount of consideration that is unconditional (i.e. only the passage of time is required before payment of the consideration is due). Amounts which have been billed to the customers are disclosed as trade receivables and amounts which are to be billed to the customers (and not conditional on the group's future performance) are disclosed under "Other financial assets". Refer accounting policies for financial assets in Financial instruments - initial recognition and subsequent measurement.

Interest income

interest income is accrued on a time basis, by reference to the principal outstanding and at the effective interest rate applicable.

Dividend

Income from dividend on investments is accrued in the year in which generally it is approved by the shareholders, whereby the Group's right to receive is established.

f) Taxes

Current income tax

Current income tax assets and liabilities are measured at the amount expected to be recovered from or paid to the tax authorities. The tax rates and tax laws used to compute the amount are those that are enacted or substantively enacted at the reporting date.

Current income tax relating to items recognised outside statement of profit or loss is recognised outside statement of profit or loss (either in other comprehensive income or in equity). Current tax items are recognised in correlation to the underlying transaction either in OCI or directly in equity.

Management periodically evaluates positions taken in the tax returns with respect to situations in which applicable tax regulations are subject to interpretation and establishes provisions where appropriate,

Deferred tax

Deferred tax is provided using the liability method on temporary differences between the tax bases of assets and liabilities and their carrying amounts for financial reporting purposes at the reporting date.

Deferred tax liabilities are recognised for all taxable temporary differences, except:

· When the deferred tax liability arises from the initial recognition of goodwill or an asset or liability in a transaction that is not a business

combination and, at the time of the transaction, affects neither the accounting profit nor taxable profit or loss;

• In respect of taxable temporary differences associated with investments in subsidiaries, associates and interests in joint ventures, when the timing of the reversal of the temporary differences can be controlled and it is probable that the temporary differences will not reverse in the foreseeable future.

Deferred tax assets are recognised for all deductible temporary differences, the carry forward of unused tax credits and any unused tax losses.

Deferred tax assets are recognised to the extent that it is probable that taxable profit will be available against which the deductible temporary differences, and the carry forward of unused tax credits and unused tax issses can be utilised, except:

• When the deferred tax asset relating to the deductible temporary difference arises from the initial recognition of an asset or liability in a transaction that is not a business combination and, at the time of the transaction, affects neither the accounting profit nor taxable profit or loss;

• In respect of deductible temporary differences associated with investments in subsidiaries, associates and interests in joint ventures, deferred tax assets are recognised only to the extent that it is probable that the temporary differences will reverse in the foreseeable future and taxable profit will be available against which the temporary differences can be utilised.

The carrying amount of deferred tax assets is reviewed at each reporting date and reduced to the extent that it is no longer probable that sufficient taxable profit will be available to allow all or part of the deferred tax asset to be utilised. Unrecognised deferred tax assets are re-assessed at each reporting date and are recognised to the extent that it has become probable that future taxable profits will allow the deferred tax asset to be recovered.

Deferred tax assets and liabilities are measured at the tax rates that are expected to apply in the year when the asset is realised or the liability is settled, based on tax rates (and tax laws) that have been enacted or substantively enacted at the reporting date.

Deferred tax relating to items recognised outside statement of profit or loss is recognised outside statement of profit or loss. Deferred tax items are recognised in correlation to the underlying transaction either in OCI or directly in equity.

Deferred tax assets and deferred tax fiabilities are offset if a legally enforceable right exists to set off current tax assets against current tax liabilities and the deferred taxes relate to the same taxable group and the same taxation authority.

Sales/value added taxes paid on acquisition of assets or on incurring expenses

Expenses and assets are recognised net of the amount of sales/value added taxes paid, except:

- When the tax incurred on a purchase of assets or services is not recoverable from the tax authority, in which case, the tax paid is recognised as part of the part of acquisition of the asset or as part of the expense item as applicable.
- as part of the cost of acquisition of the asset or as part of the expense item, as applicable

 When receivables and payables are stated with the amount of tax included

The net amount of tax recoverable from, or payable to, the tax authority is included as part of receivables or payables in the balance sheet.

) Property, plant and equipment

Capital work in progress is stated at cost, net of accumulated impairment loss, if any. Property, plant and equipment are stated at cost, net of accumulated depreciation and accumulated impairment losses, if any. Such cost includes the cost of replacing part of the plant and equipment and borrowing costs for long-term construction projects if the recognition criteria are met. When significant parts of plant and equipment are required to be replaced at intervals, the Group depreciates them separately based on their specific useful lives. Likewise, when a major inspection is performed, its cost is recognised in the carrying amount of the plant and equipment as a replacement if the recognition criteria are satisfied. All other repair and maintenance costs are recognised in profit or loss as incurred. No decommissioning liabilities are expected or be incurred on the assets of plant and equipment.

Expenditure directly relating to construction activity is capitalised. Indirect expenditure incurred during construction period is capitalised as part of the construction costs to the extent the expenditure can be attributable to construction activity or is incidental there to, income earned during the construction period is deducted from the total of the indirect expenditure.

Depreciation is calculated on pro-rate basis so a written down value. Freehold land is not depreciated. The Group is providing depreciation at the following useful life:

Asset class	Useful lives
Plant and equipment	5 - 35 years
Office equipments	5 - 7 years
Furniture and fixtures	10 years
Computers	3 years





The Group, based on technical assessment made by technical expert and management estimate, depreciates certain items of plant and equipment over estimated useful lives which are different from the useful life prescribed in Schedule II to the Companies Act, 2013 which is applicable to the subsidiary companies. The management believes that these estimated useful lives are realistic and reflect fair approximation of the year over which the assets are likely to be used.

An item of property, plant and equipment and any significant part initially recognised is derecognised upon disposal or when no future economic benefits are expected from its use or disposal. Any gain or loss arising on derecognition of the asset (calculated as the difference between the net disposal proceeds and the carrying amount of the asset) is included in the statement of profit or loss when the asset is derecognised,

The residual values, useful lives and methods of depreciation of property, plant and equipment are reviewed at each financial year end and adjusted prospectively, if appropriate.

h) Borrowing costs

Borrowing costs directly attributable to the acquisition, construction or production of an asset that necessarily takes a substantial year of time to get ready for its intended use or sale are capitalised as part of the cost of the asset. All other borrowing costs are expensed in the year in which they occur. Borrowing costs consist of interest and other costs that the Group incurs in connection with the borrowing of funds. Borrowing cost also includes exchange differences to the extent regarded as an adjustment to the borrowing costs.

i) Impairment of non current financial assets

The Group assesses, at each reporting date, whether there is an indication that an asset may be impaired. If any indication exists, or when annual impairment testing for an asset is required, the Group estimates the asset's recoverable amount. An asset's recoverable amount is the higher of an asset's or cash-generating unit's (CGU) fair value less costs of disposal and its value in use. Recoverable amount is determined for an individual asset, unless the asset does not generate cash inflows that are largely independent of those from other assets or groups of assets. When the carrying amount of an asset or CGU exceeds its recoverable amount, the asset is considered impaired and is written down to its recoverable amount.

In assessing value in use, the estimated future cash flows are discounted to their present value using a discount rate that reflects current market assessments of the time value of money and the risks specific to the asset. In determining fair value less costs of disposal, recent market transactions are taken into account, if no such transactions can be identified, an appropriate valuation model is used. These calculations are corroborated by valuation multiples, quoted share prices for publicly traded companies or other available fair

The Group bases its impairment calculations on detailed budget and forecast calculations. These budgets are prepared for the entire project life,

Impairment losses of continuing operations are recognised in the statement of profit and loss.

An assessment is made at each reporting date to determine whether there is an indication that previously recognised impairment losses no longer exist or have decreased. If such indication exists, the Group estimates the asset's or CGU's recoverable amount, A previously recognised impairment loss is reversed only if there has been a change in the assumptions used to determine the asset's recoverable amount since the last impairment loss was recognised, The reversal is limited so that the carrying amount of the asset does not exceed its recoverable amount, no exceed the carrying amount that would have been determined, net of depreciation, had no impairment loss been recognised for the asset in prior years. Such reversal is recognised in the statement of profit or loss unless the asset is carried at a revalued amount, in which case, the reversal is treated as a revaluation increase.

In determining fair value measurement, the impact of potential climate-related matters, including legislation, which may affect the fair value measurement of assets and liabilities in the financial statements has been considered. These risks in respect of climate-related matters are included as key assumptions where they materially impact the measure of recoverable amount, These assumptions have been included in the cash-flow forecasts in assessing value-in-use amounts.

At present, the impact of climate-related matters is not material to the Group's financial statements.

j) Provisions, contingent liabilities and contingent assets

Provisions are recognised when the Group has a present obligation (legal or constructive) as a result of a past event, it is probable that an outflow of resources embodying economic benefits will be required to settle the obligation and a reliable estimate can be made of the amount of the obligation.

When the Group expects some or all of a provision to be reimbursed, for example, under an insurance contract, the reimbursement is recognised as a separate asset, but only when the reimbursement is virtually certain. The expense relating to a provision is presented in the statement of profit or loss net of any reimbursement.

If the effect of the time value of money is material, provisions are discounted using a current pre-tax rate that reflects, when appropriate, the risks specific to the liability. When discounting is used, the increase in the provision due to the passage of time is recognised as a finance cost,

Contingent liability is disclosed for, (i) Possible obligations which will be confirmed only by future events not wholly within the control of the Group, or (ii) Present obligations arising from past events where it is not probable that an outflow of resources will be required to settle the obligation or a reliable estimate of the amount of the obligation cannot be made.

Contingent assets are not recognised in the financial statements,

k) Retirement and other employee benefits

Retirement benefit in the form of provident fund is a defined contribution scheme. The Group has no obligation, other than the contribution payable to the provident fund. The Group recognizes contribution payable to the provident fund scheme as an expense, when an employee renders the related service. If the contribution payable to the scheme for service received before the balance sheet date exceeds the contribution already paid, the deficit payable to the scheme is recognized as a liability after deducting the contribution already paid, If the contribution already paid exceeds the contribution due for services received before the balance sheet date, then excess is recognized as an asset to the extent that the pre-payment will lead to, for example, a reduction in future payment or a cash refund.

The cost of providing benefits under the defined benefit plan is determined using the projected unit credit method.

Remeasurements, comprising of actuarial gains and losses, excluding amounts included in net interest on the net defined benefit liability and the return on plan assets (excluding amounts included in net interest on the net defined benefit liability), are recognised immediately in the balance sheet with a corresponding debit or credit to retained earnings through OCI in the year in which they occur. Remeasurements are not reclassified to profit or loss in subsequent years.

Net interest is calculated by applying the discount rate to the net defined benefit liability or asset. The Group recognises the following changes in the net defined benefit obligation as an expense in the Consolidated statement of profit and loss:

Service costs comprising current service costs, past-service costs, gains and losses on curtailments and non-routine settlements; and

Net interest expense or income

Accumulated leave, which is expected to be utilized within the next 12 months, is treated as short-term employee benefit. The Group measures the expected cost of such absences as the additional amount that it expects to pay as a result of the unused entitlement that has accumulated at the reporting date. The Group recognizes expected cost of short-term employee benefit as an expense, when an employee renders the related service.

The Group treats accumulated leave expected to be carried forward beyond twelve months, as long-term employee benefit for measurement purposes. Such long-term compensated absences are provided for based on the actuarial valuation using the projected unit credit method at the reporting date. Actuarial gains/losses are immediately taken to the statement of profit and loss and are not deferred.

The group operates defined benefit gratuity plan in india

The Code on Social Security, 2020 ('Code') relating to employee benefits during employment and post-employment benefits received Presidential assent on 28 September 2020. The Code has been published in the Gazette of India. While section 142 of the Code pertaining to mandatorily registering Aadhar by beneficiaries has come into force on 03 May 2021, however, the date on which the entire Code will come into effect has not been notified and the final rules/interpretation have not yet been issued. The Group will assess the impact of the Code when it comes into effect and will record any related impact in the period the Code becomes effective.





Notes to consolidated financial statements for the year ended March 31, 2023

All amounts in Rupees million unless otherwise stated

Financial instruments

A financial instrument is any contract that gives rise to a financial asset of one entity and a financial liability or equity instrument of another entity.

Financial assets

Initial recognition and measurement

All financial assets are recognised initially at fair value plus, in the case of financial assets not recorded at fair value through profit or loss, transaction costs that are attributable to the acquisition of the financial asset. Purchases or sales of financial assets that require delivery of assets within a time frame established by regulation or convention in the market place (regular way trades) are recognised on the trade date, i.e., the date that the Group commits to purchase or sell the asset.

Subsequent measurement

For purposes of subsequent measurement, financial assets are classified in four categories:

i. Debt instruments at amortised cost

- ii, Debt instruments at fair value through other comprehensive income (FVTOCI)
- iii, Debt instruments, derivatives and equity instruments at fair value through profit or loss (FVTPL)
- iv. Equity instruments measured at fair value through other comprehensive income (FVTOCI)

Financial assets at amortised cost (debt instruments)

A 'financial asset' is measured at the amortised cost if both the following conditions are met:

- a) The asset is held within a business model whose objective is to hold assets for collecting contractual cash flows, and
- b) Contractual terms of the asset give rise on specified dates to cash flows that are solely payments of principal and interest (SPPI) on the principal amount outstanding.

After initial measurement, such financial assets are subsequently measured at amortised cost using the effective interest rate (EIR) method. Amortised cost is calculated by taking into account any discount or premium on acquisition and fees or costs that are an integral part of the EIR. The EIR amortisation is included in finance income in the statement of profit or loss. The losses arising from impairment are recognised in the statement of profit or loss.

Financial assets at fair value through OCI (FVTOCI) (debt instruments)

- A 'financial asset' is classified as the FVTOCI if both of the following criteria are met:
- a) The objective of the business model is achieved both by collecting contractual cash flows and selling the financial assets, and
- b) The asset's contractual cash flows represent SPPI,

Debt instruments included within the FVTOCI category are measured initially as well as at each reporting date at fair value. Fair value movements are recognized in the other comprehensive income (OCI). However, the Group recognizes interest income, impairment losses and reversals and foreign exchange gain or loss in the statement of profit or loss. On derecognizion of the asset, cumulative gain or loss previously recognized in OCI is reclassified from the equity to statement of profit or loss. Interest earned whilst holding FVTOCI debt instrument is reported as interest income using the EIR method.

Financial assets designated at fair value through OCI (equity instruments)

Upon initial recognition, the Group can elect to classify irrevocably its equity investments as equity instruments designated at fair value through OCI when they meet the definition of equity under Ind AS 32 Financial Instruments: Presentation and are not held for trading. The classification is determined on an instrument-by-instrument basis. Equity instruments which are held for trading and contingent consideration recognised by an acquirer in a business combination to which Ind AS 103 applies are classified as at FVTPL.

Gains and losses on these financial assets are never recycled to profit or loss. Dividends are recognised as other income in the statement of profit and loss when the right of payment has been established, except when the benefits from such proceeds as a recovery of part of the cost of the financial asset, in which case, such gains are recorded in OCI. Equity instruments designated at fair value through OCI are not subject to impairment assessment.

Financial assets at fair value through profit or loss

Financial assets at fair value through profit or loss are carried in the balance sheet at fair value with net changes in fair value recognised in the statement of profit and loss.

Derecognition

- A financial asset (or, where applicable, a part of a financial asset or part of a group of similar financial assets) is primarily derecognised (i.e. removed from the Group's Consolidated balance sheet) when:
- . The rights to receive cash flows from the asset have expired, or
- The Group has transferred its rights to receive cash flows from the asset or has assumed an obligation to pay the received cash flows in full without material delay to a third party under a
 pass-through arrangement; and either (a) the Group has transferred substantially all the risks and rewards of the asset, or (b) the Group has neither transferred nor retained substantially all
 the risks and rewards of the asset, but has transferred control of the asset.

When the Group has transferred its rights to receive cash flows from an asset or has entered into a pass-through arrangement, it evaluates if and to what extent it has retained the risks and rewards of ownership. When it has neither transferred nor retained substantially all of the risks and rewards of the asset, nor transferred control of the asset, the Group continues to recognise the transferred asset to the extent of the Group's continuing involvement, in that case, the Group also recognises an associated liability. The transferred asset and the associated liability are measured on a basis that reflients the rights and obligations that the Group has retained.

Impairment of financial assets

Majority of the financial assets of the Group pertain to Trade and other receivables. Considering the nature of business, the Group does not foresee any credit risk on its trade and other receivables which may cause an impairment. As per the TSA, the receivables are covered by clause of payment security mechanism which ensures receipt of all trade receivables. Also, the Group does not have any past history of impairment of Trade and other receivables.

Financial liabilities

initial recognition and measurement

Financial liabilities are classified, at initial recognition, as financial liabilities at fair value through profit or loss, loans and borrowings, payables, or as derivatives designated as hedging instruments in an effective hedge, as appropriate.

All financial liabilities are recognised initially at fair value and, in the case of loans and borrowings and payables, net of directly attributable transaction costs. The Group's financial liabilities include borrowings and related costs, trade and other payables, and derivative financial instruments.

Subsequent measuremen

For purposes of subsequent measurement, financial liabilities are classified in two categories:

- · Financial liabilities at fair value through profit or loss
- Financial liabilities at amortised cost (loans and borrowings)

Financial liabilities at fair value through profit or loss

Financial liabilities at fair value through profit or loss include financial liabilities held for trading and financial liabilities designated upon initial recognition as at fair value through profit or loss. Financial liabilities are classified as held for trading if they are incurred for the purpose of repurchasing in the near term. This category also includes derivative financial instruments entered into by the Group that are not designated as hedging instruments in hedge relationships as defined by Ind AS 109. Separated embedded derivatives are also classified as held for trading unless they are designated as effective hedging instruments. Gains or losses on liabilities held for trading are recognised in the profit or loss.

Financial liabilities at amortised cost (Loans and borrowings)

This is the category most relevant to the Group. After initial recognition, interest-bearing loans and borrowings are subsequently measured at amortised cost using the EIR method. Gains and losses are recognised in profit or loss when the liabilities are derecognised as well as through the EIR amortisation process.

Amortised cost is calculated by taking into account any discount or premium on acquisition and fees or costs that are an integral part of the EIR. The EIR amortisation is included as finance costs in the statement of profit or loss,

ASSES A

This category generally applies to borrowings, For more information refer Note 11.



Notes to consolidated financial statements for the year ended March 31, 2023 All amounts in Rupees million unless otherwise stated

Derecognition

A financial liability is derecognised when the obligation under the liability is discharged or cancelled or expires. When an existing financial liability is replaced by another from the same lender on substantially different terms, or the terms of an existing liability are substantially modified, such an exchange or modification is treated as the derecognition of the original liability and the recognition of a new liability. The difference in the respective carrying amounts is recognised in the statement of profit or loss.

Reclassification of financial assets

The Group determines classification of financial assets and liabilities on initial recognition, After initial recognition, no reclassification is made for financial assets which are equity instruments and financial liabilities. For financial assets which are debt instruments, a reclassification is made only if there is a change in the business model for managing those assets. Changes to the business model are expected to be infrequent, The Group's senior management determines change in the business model as a result of external or internal changes which are significant to the Group's operations. Such changes are evident to external parties. A change in the business model occurs when the Group either begins or ceases to perform an activity that is significant to its operations. If the Group reclassifies financial assets, it applies the reclassification prospectively from the reclassification date which is the first day of the immediately next reporting year following the change in business model. The Group does not restate any previously recognised gains, losses (including impairment gains or losses) or interest.

The following table shows various reclassification and how they are accounted for:

Original classification	Revised classification	Accounting treatment
Amortised cost	FVTPL	Fair value is measured at reclassification date. Difference between previous amortized cost and fair value is recognised in profit or loss.
FVTPL	Amortised Cost	Fair value at reclassification date becomes its new gross carrying amount, EIR is calculated based on the new gross carrying amount.
Amortised cost	Fv10a	Fair value is measured at reclassification date. Difference between previous amortised cost and fair value is recognised in OCI. No change in EIR due to reclassification.
PVTOCI	Amortised cost	Fair value at reclassification date becomes its new amortised cost carrying amount. However, cumulative gain or loss in OCI is adjusted against fair value. Consequently, the asset is measured as if it had always been measured at amortised rost.
FVTPL	FVTOCI	Fair value at reclassification date becomes its new carrying amount. No other adjustment is required.
FVTOCI	FVTPL	Assets continue to be measured at fair value, Cumulative gain or loss previously recognized in OCI is reclassified from equity to profit or loss the reclassification date.

Offsetting of financial instruments

Financial assets and financial liabilities are offset and the net amount is reported in the Consolidated balance sheet if there is a currently enforceable legal right to offset the recognised amounts and there is an intention to settle on a net basis, to realise the assets and settle the liabilities simultaneously.

m) Cash and cash equivalents

Cash and cash equivalent in the balance sheet comprise cash at banks and on hand and short-term deposits with an original maturity of three months or less, which are subject to an insignificant risk of changes in value.

For the purpose of the Consolidated statement of cash flows, cash and cash equivalents consist of cash and short-term deposits, as defined above, net of outstanding bank overdrafts as they are considered an integral part of the Group's cash management.

n) Cash distribution to unit holders

The Group recognises a liability to make cash distributions to unit holders when the distribution is authorised and a legal obligation has been created. As per the InvIT Regulations, a distribution is authorised when it is approved by the Board of Directors of the Investment Manager, A corresponding amount is recognised directly in equity,

o) Earnings per unit

Basic earnings per unit is calculated by dividing the net profit or loss attributable to unit holders of the Trust (after deducting preference dividends and attributable taxes if any) by the weighted average number of units outstanding during the period. The weighted average number of units outstanding during the period is adjusted for events such as bonus issue, bonus element in a rights issue, split, and reverse split (consolidation of units) that have changed the number of units outstanding, without a corresponding change in resources.

For the purpose of calculating diluted earnings per unit, the net profit or loss for the period attributable to unit holders of the Trust and the weighted average number of units outstanding during the period are adjusted for the effects of all dilutive potential units.

p) Recent accounting pronouncements

The Ministry of Corporate Affairs ("MCA") notifies new standard or amendments to the existing standards. There is no such notification which would have been applicable from April 01, 2022 having material impact on these financial statements. There is no impact of standard or amendment that has been issued but is not yet effective.

[This space is intentionally left blank]





Anzen India Energy Yield Plus Trust Notes to consolidated financial statements for the year ended March 31, 2023 All amounts in Rupees million unless otherwise stated

(3) Property, plant and equipment

Particulars	Freehold land	Plant and equipment	Furniture and fixtures	Office equipment	Computers	Total
Gross Block						
As at November 01, 2021 (Refer Note 35)		-	-	*		
Additions during the period		*	-	-	-	
Disposals during the period			-		- 1	
As at March 31, 2022	-	•	-	+	-	- 1
Addition on account of acquisition (refer note 32)	78.39	21,664.80	0.60	2.39	0.58	21,746.76
Additions during the year	.		-	0.09	-	0.09
Disposals during the year	- 1	*	-	-	-	
As at March 31, 2023	78.39	21.664.80	0.60	2.48	0.58	21,745.85
Accumulated depreciation						
As at November 01, 2021 (Refer Note 35)	- 1	-		*	-	, 1
Depreciation for the period					- 1	<u>.</u>
Disposals during the period	- 1		-	-	-	- 1
As at March 31, 2022	-	•			~	-
Depreciation for the year		769,33	0.07	0.54	0.19	770.13
Disposals during the year		-	-	-	-	-
As at March 31, 2023	-	769.33	0.07	0.54	0.19	770.13
Net Black						
As at March 31, 2022	-	-				- 1
As at March 31, 2023	78.39	20,895.47	0.53	1.94	0.39	20,976.72



[This space is intentionally left blank]



Notes to consolidated financial statements for the year ended March 31, 2023 All amounts in Rupees million unless otherwise stated

(4) Other financial assets

N	on	_	Cur	rent	٠

Particulars	As at March 31, 2023	As at March 31, 2022 (Refer Note 35)	
(Unsecured, considered good)			
Security deposits	7.37		
Total	7.37		
Current			
(Unsecured, considered good)			
Unbilled revenue*	555.45		
Interest accrued on fixed deposit	0.16	•	
Fixed deposit having remaining maturity of less than twelve months	0.36	**	
Othe receivables	0.65	•	
Total	656.62	*	

^{*}Unbilled revenue is the transmission charges for the last quarter of period and incentive billed to transmission utilities in the next month subsequent to year end.

(5) Investments Current

Particulars	As at March 31, 2023	As at March 31, 2022 (Refer Note 35)
Investments in mutual funds (valued at fair value through Profit or Loss)		
ICICI Prudential Liquid fund-Direct Plan Growth(1,904,747.211 units)	634.64	-
ABSL Liquid fund-Growth-Direct Plan (900,428.322 units)	326.93	
Axis Liquid Fund-Direct Growth(120,494.916 units)	301.34	
েন্দ্র Prudential Liquid Fund - Direct Plan -Growth - overnight(25,088.682 units)	30.32	
ABSE Overnight Fund-Growth-Direct Plan(10,879:295 units)	13.19	
Total	1,306.42	

Aggregate value of quoted investments Aggregate value of unquoted investments

1,306.42

(6) Other assets

Particulars	As at March 31, 2023	As at March 31, 2022 (Refer Note 35)	
(Unsecured, considered good)			
Prepaid expenses	30,98		
Advances recoverable in cash or in kind	0.15		
Total	31.13	•	

(edge) ccctappics		
Particulars	As at March 31, 2023	As at March 31, 2022 (Refer Note 35)
(Unsecured, considered good)		
Trade receivables	12.03	
Total	12.03	-

No trade or other receivable are due from directors or other officers of the Group either severally or jointly with any other person. Nor any trade or other receivable are due from firms or private

companies respectively in which any director is a partner, a director or a memeber.

Trade receivables are non-interest bearing and are generally on terms of 60 days. See Note 24(a) on credit risk of trade receivables, which explains how the Group manages and measures credit quality of trade receivables that are neither past due nor impaired.

Trade Receivables ageing schedule as at March 31, 2023:

Ageing Schedule as at 31 March 2023	Less than 6 months	6 months - 1 year	1-2 years	2-3 years	Moré than 3 years	Total
Unidisputed Trade Receivables - considered good	12.03		-	-	-	12.03
Underpoted Trade Receivables – which have significant increase in credit risk	-		-	. 1		
Undispured Trade receivable – credit impaired	-		٠.			
Disputed Trade receivables - considered good	-		١.			-
Disputed Trade receivables – which have significant increase in credit risk			-			
Disputed Trade receivables – credit impaired						_
Total	12.03		-		-	12.03





Anzen India Energy Yield Plus Trust

Notes to consolidated financial statements for the year ended March 31, 2023

All amounts in Rupees million unless otherwise stated

(8A) Cash and cash equivalents

Particulars	As at March 31, 2023	As at March 31, 2022 (Refer Note 35)
Cash and cash equivalents		
Cash in hand		-
Balances with banks in current accounts	65.35	-
Total	65.35	-

Balances with bank on current account does not earn interest.

(88) Balances with bank on current account does not earn interest. Short-term deposits are made for

Particulars	As at March 31, 2023	As at March 31, 2022 (Refer Note 35)
Other bank balances		
Deposits with original maturity more than 3 months but less than 12 months	21.24	
Balances with bank held as margin money or security against borrowings, guarantees and other	155.00	
commitments#		
Total	176,24	-

#Fixed deposits with banks of Rs. 155.00 million as at March 31, 2023 (March 31, 2022: Nil) and interest accrued thereon of Rs. Nil are lien marked with Catalyst Trusteeship Limited (debenture trustee).

Short-term deposits are made for varying periods of between one day and three months, depending on the Immediate cash requirements of the trust, and earn interest at the respective short-term deposit rates.



[This space is intentionally left blank]



Notes to consolidated financial statements for the year ended March 31, 2023

All amounts in Rupees million unless otherwise stated

(9) Unit capital

one capital	As at Mari	As at March 31, 2023		ch 31, 2022
Particulars	No. of units in million	Amount	No. of units in million	Amount
Issued, subscribed and fully paid up: Units of Rs. 100 each	158.00	15,800.00	-	-
Less: Issue expenses		(175.21) 15,624.79		

Note:

- (a) Anzen India Energy Yield Plus Trust has made an initial issue of 75,000,000 units, for cash at a price of Rs 100.00 per unit, aggregating to Rs. 7500 Million to the eligible unitholders (as defined in the Final Placement Memorandum) (the "Issue") on private placement basis, in accordance with the Securities and Exchange Board of India (Infrastructure Investment Trust) Regulations, 2014 including the circulars and guidelines issued thereunder. The issue opened on November 10, 2022 and closed on November 11,2022. Additionally, pursuant to the share purchase agreement with Edelweiss infrastructure Yield Plus Trust ("EIYP"), EIYP was allotted 83,000,000 units of Anzen.
 - The InvIT Committee of Edelweiss Real Assets Managers Limited (Investment Manager of Anzen), considered and approved allotment of 1,58,000,000 units to the eligible unitholders of Anzen on November 11, 2022.
- (b) Issue expenses of Rs.175,21 Million incurred in connection with issue of units have been reduced from the Unitholders capital in accordance with Ind AS 32 Financial Instruments; Presentation

(i) Terms/Rights attached to the equity capital

The Trust has only one class of Units having a par value of Rs. 100 per Unit. Each Unit represents an undivided beneficial interest in the Trust. Each holder of unit is entitled to one vote per unit. The Unitholders have the right to receive at least 90% of the Net Distributable Cash Flows of the Trust at least once in every year in accordance with the InVIT Regulations. The Investment Manager approves dividend distributions. The distribution will be in proportion to the number of units held by the unitholders. The Trust declares and pays dividends in Indian rupees.

A Unitholder has no equitable or proprietary interest in the projects of the Trust and is not entitled to any share in the transfer of the projects (or any part thereof) or any interest in the projects (or any part thereof) of the Trust. A Unitholder's right is limited to the right to require due administration of the Trust in accordance with the provisions of the Trust Deed and the Investment Management Agreement,

(ii) Details of Unitholders holding more than 5% units in the Trust

	As at Marc	As at March 31, 2023 As at March 3		h 31, 2022	
Particulars	No. of units in million	% holding	No. of units in million	% holding	
Edelweiss Infrastructure Yield Plus	93.80	59.37%			
Sekura Energy Private Limited	23 80	15.06%	-	-	
Larsen & Toubro Limited	15,20	9.62%			
	132.80	84.05%			

(iii) Reconciliation of units outstanding at the beginning and at the end of the reporting period

	As at March 31, 2023 As at March		ch 31, 2022	
Particulars	No. of units in million	Amount	No. of units in million	Amount
At the beginning of the year		-	+	•
Add: Issued during the year	158.00	15,800.00	-	•
Less: Issue expenses (refer note (b) above)		(175.21)	*	•
Outstanding at the end of the year	158.00	15,624.79	-	

The Trust issued its units amounting to Rs.8,300 million to EIYP in exchange of 100% equity stake in DMTCL and NRSS respectively and Rs. 7,500 million for Cash consideration.

(iv) The Trust has not allotted any fully paid up units by way of bonus units nor has it bought back any class of units from the date of incorporation till the balance sheet date.

[10] Other equity

other equity		
Particulars	As at	As at
	March 31, 2023	March 31, 2022
Loss for the year	(319.26)	
Other comprehensive income	(0.01)	~
Less: Distribution to Unit Holders	(195.92)	
Closing balance	(515.19)	
Total	(515.19)	•

Retained earnings are the profits earned by the Trust till date, less distribution paid to unitholders, if any,





(11) Borrowings

Non - current

Particulars	Effective Interest Rate As at March 31, 2023		As at March 31, 2022 (Refer Note 35)
Borrowings at amortised cost			
A. Secured			
8.01% Series A Non convertible debentures	8.47%	4,450.33	*
(4,500 debentures of Rs.1,000,000 each fully paid up) **	·		
8.34% Series B Non convertible debentures	8.70%	2,965.91	
(3,000 debentures of Rs.1,000,000 each fully paid up) **			r.
Less: current maturities of debentures			
		7,416.24	•

^{**}Net of ancillary borrowing costs amounting to Rs. 83.76 million for Series A and Series B.

Aggregate non-current borrowings Aggregate current borrowings

7,415.24

(a) Terms of borrowings

On December 01, 2022 the Trust has issued and allotted 7,500 secured, rated, listed, redeemable, non-convertible debentures of face value of Rs. 1,000,000 each for an aggregate consideration of Rs. 750.00 million on private placement basis.

Repayment schedule of NCD

Particulars		
	Amount	Maturity date
Series A	4,500.00	01-12-2025
Series B	3,000.00	01-12-2027

(b) Security

- (i) a first pari passu charge by way of hypothecation on all the Issuer's current assets and other assets (excluding DSR and DSRA), both present and future, including: (i) all the receivables, right, title, interest, benefits, claims and demands whatsoever of the Issuer in, to and under all the loans and advances extended by the Issuer to the SPVs and HoldCo(s), present and future (collectively, the "Issuer Loans"); (ii) the receivables, right, title and interest and benefits of the Issuer in, to and under all the financing agreements, deeds, documents and agreements or any other instruments (both present and future) which are now executed or may hereafter be executed by the Issuer with respect to the Issuer Loans; Step in rights on the Loans shall be with the Common security Trustee. (iii) all bank accounts of the Issuer, including but not limited to the Escrow Account and the Sub-Accounts (including Cash Trap Sub Account) (if any) (excluding the distribution account and the accounts opened to meet the debt service reserve requirements in respect of any Additional Debt) or any accounts in substitution thereof that may be opened in accordance with the Debt Securities Documents, and in all funds from time to time deposited therein (including the reserves), all designated account opened with designated banks and the Permitted Investments or other securities representing all amounts credited to the Escrow Account;
- (ii) a first and exclusive charge on the DSR and DSRA to be created in favour of the Common Security Trustee for benefit of Debt Securities under this Deed, and all amounts lying therein;
- (iii) a first pari passu pledge over 100% (one hundred percent) of the equity share capital, compulsorily convertible debentures, optionally convertible debentures, non-convertible debentures and securities held by the Issuer in all the Project SPVs.
- (iv) pari passu pledge over unencumbered equity share capital, compulsorily convertible debentures, optionally convertible debentures and securities held by the Issuer and Holdco(s) in all the Other SPVs and Holdco(s) (as applicable).

(c) Interest

Interst shall accrue at the end of every quarter and shall be payable on the last date of each quarter.





Anzen India Energy Yield Plus Trust Notes to consolidated financial statements for the year ended March 31, 2023 All amounts in Rupees million unless otherwise stated

(12) Provisions

Particulars	As at March 31, 2023	As at March 31, 2022 (Refer Note 35)
Non-current:		•
Provision for employee benefits		
Gratuity (refer note 31)	1.31	- 1
Compensated absences	0.58	
Total	1.89	

Particulars	As at March 31, 2023	As at March 31, 2022 (Refer Note 35)
Current:		
Provision for employee benefits		
Gratuity (refer note 31)	0.15	-
Compensated absences	0.47	
Total	0.63	*

(13) Trade payable:

Particulars	As at March 31, 2023	As at March 31, 2022 (Refer Note 35)
Trade payables		
Total outstanding dues of micro enterprises and small enterprises	4.72	•
Total outstanding dues of creditors other than micro enterprises and small enterprises	58.42	
	63.14	-
Trade payables		
- to related parties	42.65	
- to others	20.49	
	63.14	

Trade payables ageing schedule as at March 31, 2023

	Outstanding fo	or following years from the	date of trans	action	
Particulars	Less than 1 year	1-2 years	2-3 years	More than 3 years	Total
As at March 31, 2023					
Total outstanding dues of micro and small enterprises	4.72			. !	4.72
ತ್ಯಾಪ outstanding dues of creditors other than micro enterprises and small enterprises	58 19	0.21		0.02	58.42
Disputed dues of micro and small enterprises	~	.	٠.	-	- [
Disputed dues of creditors other than micro enterprises and small enterprises		٠		-	
Tatal	62.91	0.21		0.02	63.14
As at March 31, 2022					
Total outstanding dues of micro and small enterprises			-		- 1
্ৰিক্ষা outstanding dues of creditors other than micro enterprises and small enterprises	~. }	•	*	^	
Disputed dues of micro and small enterprises				-	
Disputed dues of creditors other than micro enterprises and small enterprises	~		٠	- 1	~
Total	~	-	-	-	-



[This space is intentionally left blank]



Anzen India Energy Yield Plus Trust Notes to consolidated financial statements for the year ended March 31, 2023 All amounts in Rupees million unless otherwise stated

Details of dues to Micro, Small, and Medium Enterprises under the Micro, Small and Medium Enterprises Development Act, 2006 (MSMED Act):

Particulars	As at March 31, 2023
The principal amount and the interest due thereon remaining unpaid to any supplier as at the end of each accounting year	4.73
Principal amount due to micro and small enterprises	
interest due on above	ļ ;
The amount of interest paid by the buyer in terms of section 16 of the MSMED Act 2006 along with the amounts of the payment made to the supplier beyond the appointed day during each accounting year	
The amount of interest due and payable for the period of delay in making payment (which have been paid but beyond the appointed day during the year) but without adding the interest specified under the MSMED Act 2006.	•
The amount of interest accrued and remaining unpaid at the end of each accounting year]
The amount of further interest remaining due and payable even in the succeeding years, until such date when the interest dues as above are actually paid to the small enterprise for the purpose of disallowance as a deductible expenditure under section 23 of the MSMED Act 2006	

Trade payables are not-interest bearing and are normally settled on 30-90 days terms

For explanation on the Group's risk management policies, refer note 24

(14) Other financial liabilities

Particulars .	As at March 31, 2023	As at March 31, 2022 (Refer Note 35)
Current		
Payable to related parties (refer note 29)	628.93	
interest accrued but not due on borrowings	1.67	•
Payable for purchase of property, plant and equipment	0.28	wi-
Payable to employees	2.11	
	632.99	

(15) Other liabilities

Particulars	As at March 31, 2023	As at March 31, 2022 (Refer Note 35)
Current		
Advance from customer	1.55	*
Statutory dues	30.20	•
	31.75	

[This space is intentionally left blank]





(16) Revenue from contracts with customers

Particulars	Year ended March 31, 2023	For the period from November 01, 2021 to March 31, 2022 (Refer Note 35)
Income from transmission charges	930.64	~
Income from operation and maintenance	6.05	
	936.69	*

Revenue from contracts with customers comprises of revenue from power transmission services rendered in India to Long Term Transmission Customers (LTTCs) pursuant to the respective Transmission Services Agreements (TSAs) executed by the respective SPVs with LTTCs. The TSAs are executed for a period of 35 years and have fixed tariff charges as approved by CERC (except some incentives/penalties relating to transmission assets availabilities). Under the TSAs, the Group's performance obligation is to provide power transmission services. The Group is required to ensure that the transmission assets meet the minimum availability criteria under the respective TSAs failing which could result in certain disincentives/penalties. The performance obligation is satisfied over-time as the customers receive and consume the benefits provided by the Group's' performance as the Group perform. The payment is generally due within 60 days upon receipt of quarterly invoice by the customer. The Group receives payments as per the pooling arrangements specified under the Central Electricity Regulatory Commission (Sharing of Inter State Transmission Charges and Losses) Regulations ('Pooling Regulations'). In the Point of Connection (PoC) mechanism, the transmission charges to be recovered from the entire system are allocated between users based on their location in the grid. Under the PoC mechanism, all the charges collected by the Central Transmission Utility (i.e. Power Grid Corporation of India Limited) from LTTCs are disbursed pro-rata to all Transmission Service Providers from the pool in proportion of the respective billed amount.

Applying the practical expedient as given in Ind AS 115, the Group has not disclosed the remaining performance obligation related disclosures since the revenue recognized corresponds directly with the value to the customer of the entity's performance completed to date.

(a) Disaggregated revenue information

Particulars	Year ended March 31, 2023	For the period from November 01, 2021 to March 31, 2022
Income from transmission charges Income from operation and maintenance	930.64 6.05	
Total	936.69	*

(b) Assets and liabilities related to contracts with customers

Particulars		As at March 31, 2023	As at March 31, 2022 (Refer Note 35)
Trade receivable	***************************************	12.03	-
Unbilled revenue		655.45	-
Contract liabilities		1.55	•

Trade receivables are non-interest bearing and are generally on terms of 60 days. Contract liabilities include advances

(c) Project wise break up of revenue from contracts with customers

Particulars	'As at March 31, 2023	As at March 31, 2022 (Refer Note 35)
Darbhanga - Motihari Transmission Company Limited	544.51	•
NRSS XXXI (B) Transmission Limited	392.18	
Total	936.69	

(d) Reconciling the amount of revenue recognised in the statement of profit and loss with the contracted price

Particulars	Year ended March 31, 2023	For the period from November 01, 2021 to March 31, 2022 (Refer Note 35)
Revenue as per contracted price	936.69	-
Add : Surcharge	·	-
Less : Rebate	-	-
,	936.69	•





Anzen India Energy Yield Plus Trust Notes to consolidated financial statements for the year ended March 31, 2023 All amounts in Rupees million unless otherwise stated

(e) Reconciliation of contract assets and liabilities

Particulars		Year ended March 31, 2023	For the period from November 01, 2021 to March 31, 2022 (Refer Note 35)
Opening balance			
Unbilled revenue		-1	-
Trade receivable		-	.7
Contract liabilities		-	
	(A)	-	•
Amounts billed to customers		12.03	-
Power transmission services provided, but remaining unbilled as at year end		655.45	~
Advance received from customer		(1.55)	*
	(B)	665.93	•
Closing balance		**************************************	
Unbilled revenue		655.45	
Trade receivable		12.03	+
Contract liabilities		(1.55)	ù.
	+8)	665.93	

(17) Employee benefit expense

Particulars	Year ended March 31, 2023	For the period from November 01, 2021 to March 31, 2022 (Refer Note 35)
Salaries, wages and bonus	5.99	
Gratuity expenses (refer note 31)	0.16	*
Contribution to provident and other funds (refer note 31)	0.28	
Staff welfare expenses	0.36	~
	6.79	*

(18) Finance costs

Particulars	Year ended March 31, 2023	For the period from November 01, 2021 to March 31, 2022 (Refer Note 35)
Interest on Secured Non-convertible debentures	439.20	
	439.20	+

(19) Other expenses

Particulars	Year ended March 31, 2023	For the period from November 01, 2021 to March 31, 2022 (Refer Note 35)
Rates and taxes	1.05	•
Membership charges	0.27	*
Power and fuel	1.69	
Travelling and conveyance expenses	1.77	
Rent (Expense relating to leases of low-value assets)	0.20	-
Miscellaneous expenses	2.84	-
	7.82	

- (a) Pursuant to the Project Implementation and Management Agreement dated November 1, 2022, Project Manager is entitled to fees @ 15% of gross operation and maintenance expenses (excluding insurance and statutory costs) incurred by each SPV per annum plus Goods and Service tax at rate as applicable effective from November 11, 2022. Consolidated Statement of Profit and Loss for the year ended March 31, 2023 includes amount of Rs 10.53 Million towards Project Manager fees. There are no changes during the year in the methodology for computation of fees paid to Project Manager.
- (b) Pursuant to the Investment Management Agreement dated December 8, 2021, Investment Manager is entitled to fees of Rs. 55 million per annum plus Goods and Service tax at rate as applicable which is allocated to each project SPV equally. Consolidated statement of Profit and Loss for the year ended March 31, 2023 includes amount of Rs. 24.18 Million towards Investment Manager Fees. There are no changes during the year in the methodology for computation of fees paid to Investment Manager.

[This space is intentionally left blank]





Anzen India Energy Yield Plus Trust Notes to consolidated financial statements for the year ended March 31, 2023 All amounts in Rupees million unless otherwise stated

(20) Capital and other commitments

(a) Capital Commitments

The Group has no capital commitments for the year ended March 31, 2023.

(b) Other Commitments

The Group has entered into transmission services agreements (TSA) with long term transmission customers for the period of 35 (thirty five) years pursuant to which the Group have committed to transmit power of contracted capacity and ensure minimum availability of transmission line over the period of TSA. The TSA contains provision for penalties in case of certain defaults.

(21) Contingent liabilities

Particulars	As at March 31, 2023	As at March 31, 2022 (Refer Note 35)
Other matters	78.43	
Total	78.43	

- i. During the financial year 2016-17, land owners had filed a case with the District Court, Ludhiana, Punjab towards compensation for the value of land over which the transmission line is passing. The Group is of the view that required amount of compensation to these landowners have already been paid and no further compensation is payable. Based on the legal advice, the Group does not anticipate any liability against the same and has disclosed a contingent liability of Rs. 61.65 million. Accordingly, no provision for any liability has been made in these financial statements.
- ii. During the financial year 2020-21, land owners had filed a case with the Civil Court, Pehowa, Haryana towards compensation for costs incurred on account of transmission line passing. The Group is of the view that required amount of compensation to these landowners have already been paid and no further compensation is payable. Based on the legal advice, the Group does not anticipate any liability against the same and has disclosed a contingent liability of Rs. 2.00 million. Accordingly, no provision for any liability has been made in these financial statements.
- iii. During the financial year FY 2018-19 and FY 2019-20, Power Grid Corporation of India Limited claimed recovery of Interest During Construction ("IDC"), Incidental Expenses During Construction ("IEDC") and transmission charges respectively on account of delay in commissioning of transmission lines by the Group. The Group is of the view that the delay in commissioning of transmission lines was due to force majeure events which were beyond the control of the Company. Central Electricity Regulatory Commission concluded in another matter through order dated 29/03/2019 passed in Petition No. 195/MP/2017 that delay in commissioning was not due to reasons attributable to the Company. Based on the legal advice, the Group does not anticipate any liability against the same and has disclosed a contingent liability of Rs. 14.78 million. Accordingly, no provision for any liability has been made in these financial statements.

(22) Financial Instruments by category

Set out below is a comparison, by class, of the carrying amounts and fair value of the Group's financial instruments as of March 31, 2023

Particulars ·	Amortised cost	Fair value through profit and loss	Fair value through other comprehensive income	Total carrying value	Total fair value
Financial assets					
Cash and cash equivalents	65.3,5		[•]	65.35	65.3\$
investments in mutual funds	•	1,306.42	- 1	1,305.42	1,306.42
Other bank balances	176.24	*	~	176.24	176.24
Trade receivables	12.03	•		12.03	12.03
Other financial assets	663.99	*	- 1	663.99	663.99
Tota!	917.61	1,306.42	•	2,224.03	2,224.03
Financial llabilities					
Borrowings	7,416.24			7,416.24	7,394.03
Trade payables	63.14	•		63.14	63.14
Other financial liabilities	632.99			632.99	632.99
Total	8,112.37	~	-	8,112.37	8,090.16

Set out below is a comparison, by class, of the carrying amounts and fair value of the Trust's financial instruments as of March 31, 2022:

Particulars	Amortised cost	Fair value through profit and loss	Fair value through other comprehensive income	Total carrying value	Total fair value
Financial assets					
Cash and cash equivalents	•			-	-
investments		•	~		
Loans			~	-	-
Other bank balances		~	-	-	
Other financial assets		•	- 1		
Total		*	-		-
Financial Babilities					
Borrowings				~	-
Trade payables	*		-	-	-
Other financial liabilities	*			· · · · · · · · · · · · · · · · · · ·	Ŧ .
Total	*	Α	-	~	-

Carrying values of trade receivables, other financial assets, trade payables and other financial liabilities approximate their fair values.





(23) Fair value hierarchy

The following table presents fair value bigrarchy of assets and liabilities as of

Particulars	Fair value measurer	Fair value measurement at end of the reporting year using			
	Quoted prices in active markets (Level 1)	Significant observable inputs (Level 2)	Significant unobservable inputs (Level 3)		
Assets measured at fair value					
March 31, 2022					
Quoted investments - Investment in mutual funds	- 1		<u> </u>		
March 31, 2023					
Quoted investments - Investment in mutual funds	1,306.42				
Asset for which fair value disclosures are given					
March 31, 2022			•		
Property, plant and equipment*	:	•			
March 31, 2023					
Property, plant and equipment*	- 1	•	22,560-88		
Liabilities for which fair value disclosures are given					
March 31, 2022	1				
Borrowings		•	<u> </u>		
March 31, 2023					
8orrowings	- 1	7,394.03			

There have been no transfers among Level 1, Level 2 and Level 3.

Investment in mutual funds though unlisted, are quoted on recognised stock exchanges at their previous day NAVs which is the quote for the day.

*Statement of net asset at fair value and statement of total returns at fair value require disclosures regarding fair value of assets (liabilities at considered at book values). Since the fair values of assets other than property, plant and equipment approximate their book values, hence only property, plant and equipment has been disclosed above.

The Trust is required to present the Statement of total assets at fair value and Statement of total returns at fair value as per SEBI Circular No. CIR/IMD/DF/114/2016 dated 20 October 2016 as a part of these financial statements - Refer Statement of Net assets at fair value and Statement of Total Returns at fair value.

The inputs to the valuation models for computation of fair value of transmission assets for the above mentioned statements are taken from observable markets where possible, but where this is not feasible, a degree of judgement is required in establishing fair values. Judgements include considerations of inputs such as WACC, Tax rates, Inflation rates, etc.

The significant unobservable inputs used in the fair value measurement required for disclosures categorised within Level 3 of the fair value hierarchy together with a quantitative sensitivity analysis as at March 31, 2023 are as shown below:

Description of significant unobservable inputs to valuation:

Significant unobservable inputs	Input for March 31, 2023	Sensitivity of input to the fair value	increase /(decrease) in fair value March 31, 2023
WACC	7.50% to 8.55%	0,50%	(1,204,00)
		-0.50%	1,355.00
Tax rate (normal tax and MAT)	MAT - 17.47%	2.00%	(402.00)
•	Normal tax - 25.17%	-2.00%	389.00
Inflation rate for expenses	2.5% to 5%	20.00%	(220.02)
*	1	-20.00%	184.42

(24) Financial risk management objectives and policies

The Group's principal financial liabilities comprise borrowings, trade and other payables and other financial liabilities. The main purpose of these financial liabilities is to finance the Group's operations. The Group's principal financial assets include investments, loans, trade receivables, cash and short-term deposits and other financial assets that derive directly from its operations.

The Group is exposed to market risk, credit risk and liquidity risk. The Investment manager oversees the management of these risks. The management reviews and agrees policies for managing each of these risks, which are summarised below.

The Risk Management policies of the Group are established to identify and analyse the risks faced by the Group, to set appropriate risk limits and controls and to monitor risks and adherence to limits. Risk management policies and systems are reviewed regularly to reflect changes in market conditions and the Group's activities.

 $Management\ has\ overall\ responsibility\ for\ the\ establishment\ and\ oversight\ of\ the\ Group's\ risk\ management\ framework.$





Anzen India Energy Yield Plus Trust Notes to consolidated financial statements for the year ended March 31, 2023 All amounts in Rupees million unless otherwise stated

(a) Credit risk on financial assets

Credit risk is the risk that a counterparty will not meet its obligations under a financial instrument or customer contract, leading to a financial loss. The Group is exposed to credit risk from its operating activities (primarily trade receivables) and from its financing activities, including deposits with banks and other financial instruments. As at March 31, 2023 the credit risk is considered low since substantial transactions of the group are with its subsidiaries.

The Group through its subsidiaries is engaged in transmission business under 800M (Build, Own, Operate and Maintain) model and currently derive its revenue primarily from 800M contracts with long term transmission customers ("LTTC"). Being transmission licensee, the Group receives payments as per the pooling arrangements specified under the Central Electricity Regulatory Commission (Sharing of Inter State Transmission Charges and Losses) Regulations, 2010 (Pooling Regulations'). In the PoC method, the transmission charges to be recovered from the entire system are allocated between users based on their location in the grid, Under the PoC mechanism, all the charges collected by the Central Transmission Utility ("CTU") from LTTC's are disbursed pro-rate to all Transmission Service Providers ("TSPs') from the pool in proportion of the respective billed amount. Due to this, the TSPs are shielded against any potential default by a particular customer, If a particular customer delays or defaults, the delay or shortfall is prorated amongst all the TSPs. Based on past history of payments, payments due have always been paid and there have been no write-off's for due amounts.

Due to the payment mechanism explained above as well as due to no history of any write-off's of payments which were due, the Group has not considered any expected credit loss on the financial assets in the nature of trade receivables. During the various periods presented, there has been no change in the credit risk of trade receivables. Credit risk from balances deposited/invested with banks as well as investments made in mutual funds, is managed by the Group's senior management in accordance with the Group's Treasury policy approved by the Board of Directors. Investments of surplus funds are made only with approved counterparties and within limits assigned to each counterparty. Counterparty limits are reviewed by the top management on an annual basis, and may be updated throughout the year subject to approval of the Board of Directors. The limits are set to minimise the concentration of risks and therefore mitigate financial loss through a counterparty; potential failure to make payments. Based on this policy, the Group does not foresee any risk on account of credit losses, either in the scheduled commercial bank deposits which are made with AA+ rated banks and also in regard to mutual funds which is primarily debt oriented funds. No loss allowances have been provided for any trade receivables, or other receivables from financing activities like cash and bank deposits, mutual funds and other similar deposits, Also, there have been no modifications in contractual cash flows on financial assets.

The Group's maximum exposure to credit risk for the components of the Balance Sheet as at March 31, 2023 is the carrying amounts of investments, Trade Receivables, Cash and bank balances and Other Assets as disclosed in Note 5, 7, 8, and 4 respectively. However, the credit risk is low due to reasons mentioned above.

(b) Market risk

Market risk is the risk that the fair value of future cash flows of a financial instrument will fluctuate because of changes in market prices. Market risk comprises three types of risk interest rate risk, currency risk and other price risk such as equity price risk. Financial instruments affected by market risk include loans and borrowings and investments.

Interest rate risk

Interest rate risk is the risk that the fair value or future cash flows of a financial instrument will fluctuate because of changes in market interest rates. The Trust's borrowings are at fixed rate, hence the Trust is not exposed to interest rate risk.

Foreign currency risi

Foreign currency risk is the risk that the fair value or future cash flows of an exposure will fluctuate because of changes in foreign exchange rates. The Trust did not have any exposure in foreign currency as at March 31, 2023.

Equity price risk

The Trust's investments in equity shares of subsidiaries are susceptible to market price risk arising from uncertainties about future values of those investments. Reports on the equity portfolio are submitted to the senior management on a regular basis. The Board of Directors of the Investment Manager reviews and approves all equity investment decisions. The Trust did not have any exposure of equity price risk as at March 31, 2023,

[This space is intentionally left blank]





Anzen India Energy Yield Plus Trust. Notes to consolidated financial statements for the year ended March 31, 2023 All amounts in Rupees million unless otherwise stated

(c) Liquidity risk

Liquidity risk is the risk that the Group may encounter difficulty in meeting its present and future obligations associated with financial fiabilities that are required to be settled by delivering cash or another financial asset. The Trust's objective is to, at all times maintain optimum levels of liquidity to meet its cash and collateral obligations. The Group requires funds both for short term operational needs as well as for long term investment programs mainly in growth projects. The Group closely monitors its liquidity position and deploys a robust cash management system. It aims to minimise these risks by generating sufficient cash flows from its current operations, which in addition to the available cash and cash equivalents, liquid investments and sufficient committed fund facilities, will provide liquidity.

provide liquidity.

The liquidity risk is managed on the basis of expected maturity dates of the financial liabilities. The average credit year taken to settle trade payables is about 30 days. The other payables are with short term durations. The carrying amounts are assumed to be reasonable approximation of fair value. The table below summarises the maturity profile of the Group's financial liabilities based on contractual undiscounted payments:

Particulars	On demand	Less than 3 months	3 months to 1 year	1 year to 5 years	more than 5 years	Total
As at March 31, 2023						
Non convertible debentures (Secured)	-	-		7,416.24		7,415,24
Trade payables		63.14	^ 1		,	63,14
Other financial liabilities		511.18	121.81			632.99
Interest on borrowings		152.24	459.66	1,530.96		2,142.86
	-	726.56	581.47	8,947.20	. *	10,255.23
As at March 31, 2022			·			
Non convertible debentures (Secured)			v	•	-	
Trade payables		,		*		
Other financial liabilities				• .		
	•			•		

[This space is intentionally left blank]





Anzen India Energy Yield Plus Trust Notes to consolidated financial statements for the year ended March 31, 2023 All amounts in Rupees million unless otherwise stated

(25) Capital management

For the purpose of the Group's capital management, capital includes issued unit capital and all other equity reserves attributable to the unit holders of the Trust. The primary objective of the Trust's capital management is to ensure that it maintains a strong credit rating and healthy capital ratios in order to support its business and maximise unitholder value.

The Group manages its capital structure and makes adjustments to it in light of changes in economic conditions and the requirements of the financial covenants. To maintain or adjust the capital structure, the Trust may adjust the distribution to unitholders (subject to the provisions of InvIT regulations which require distribution of at least 90% of the net distributable cash flows of the Trust to unit holders), return capital to unitholders or issue new units. The Trust monitors capital using a gearing ratio, which is net debt divided by total capital plus net debt. The Trust's policy is to keep the gearing ratio optimum. The Trust includes within net debt, interest bearing loans and borrowings, trade and other payables less cash and cash equivalents, other bank balances excluding discontinued operations.

Particulars	As At March 31, 2023	As at March 31, 2022 (Refer Note 35)
Borrowings	7,416.24	.**
Trade Payables	63.14	
Other financial liabilities	632.99	4
Less: Cash and other bank balances	(241.59)	
Net debt [A]	7,870.78	*
Unit capital	15,624.79	*
Other equity	(515.19)	
Total equity capital [B]	15,109.60	-
Capital and net debt [C=A+B]	22,980.38	
Gearing ratio (%) [A/C]	0.34	*

In order to achieve this overall objective, the Group's capital management, amongst other things, aims to ensure that it meets financial covenants attached to the interest-bearing loans and borrowings that define capital structure requirements. There have been no breaches in the financial covenants of the Non convertible debentures.

No changes were made in the objectives, policies or processes for managing capital during the year ended March 31, 2023.

(26) Tax expense

The major components of income tax expense for the year are:

Profit or loss section

Particulars	Year ended March 31, 2023	For the period from November 01, 2021 to March 31, 2022 (Refer Note 35)
Current income tax:		
Current income tax charge	(37.84)	•
Adjustments in respect of current income tax of previous year	· .	
Deferred tax:		
MAT credit entitlement for current year	• *	-
Relating to origination and reversal of temporary differences	-	•
Income tax expense reported in the statement of profit or loss	(37.84)	*

The reconciliation between the provision of income tax and amounts computed by applying the Indian statutory income tax rate to profit before tax is as follows:

Particulars	Year ended March 31, 2023	For the period from November 01, 2021 to March 31, 2022 (Refer Note 35)
Loss before tax	(357.08)	•
Enacted income tax rate in India	25.17%	· -
Computed expected tax	(89.88)	* '
Effect of:		
impact of exemption u/s 10(23FC) of the income Tax Act, 1961 available to the Trust	į į	•
Non recognition of deferred tax on unabsorbed depreciation and other timing differences	52.04	•
Income tax expense recognised in the statement of profit and loss	(37.84)	•





Anzen India Energy Yield Plus Trust Notes to consolidated financial statements for the year ended March 31, 2023 All amounts in Rupees million unless otherwise stated

(27) Deferred Tax Liability (net)

Particulars	As at 31 March 2023	As at March 31, 2022 (Refer Note 35)
Deferred Tax Assets ·		
Tax losses	2,292.38	•
Gratuity payable	0.43	-
Leave encashment payable	0.31	-
Total	2,293.12	-
Deferred Tax Liabilities		
Property, plant and equipment: Impact of difference between tax depreciation and depreciation for	1,567.11	
Ancillary borrowing cost	- 1	*
Total	1,567.11	*
Net deferred tax asset recognised (DTA restricted to the extent of DTL)		•.

For the computation of deferred tax assets/liabilities, the Group has not considered tax holiday available under the Income Tax Act. The management based on estimated cash flow workings, believes that since there will be losses in the initial years of the SPVs, no benefit under the Income tax Act would accrue to in respect of the tax holiday. Management will re-assess this position at each balance sheet date. Tax losses represents unabsorbed depreciation. Unabsorbed depreciation can be carried forward indefinitely.

(28) Earnings per unit

Basic EPU amounts are calculated by dividing the profit for the year attributable to unit holders by the weighted average number of units outstanding during the year.

Diluted EPU amounts are calculated by dividing the profit for the year attributable to unit holders by the weighted average number of units outstanding during the year plus the weighted average number of units that would be issued on conversion of all the dilutive potential units into unit capital.

Particulars	Year ended March 31, 2023	For the period from November 01, 2021 to March 31, 2022 (Refer Note 35)
Loss-after tax for calculating basic and diluted earnings per unit attributable to unitholders (Rs. million)	(319.25)	•
Weighted average number of units in calculating basic and diluted earnings per unit (No. in million)	61.04	
Face value per unit (in Rs.)	100	*
Basic and diluted earnings per unit (In Rs.)	(5.23)	



[This space is intentionally left blank]



Anzen India Energy Yield Plus Trust

Notes to consolidated financial statements for the year ended March 31, 2023 All amounts in Rupees million unless otherwise stated

(29) Related Party Disclosures

- I. List of related parties as per the requirements of Ind-AS 24 Related Party Disclosures
- a) Entity with control over the Trust Edelweiss Infrastructure Yield Plus (EIYP)

b) Entity with significant influence over the Trust

Sekura Energy Private Limited (SEPL) - Sponsor and Project Manager Edelweiss Real Assets Managers Limited (ERAML) - Investment Manager Edelweiss Financial Services Limited - Ultimate holding company of ERAML

- II. List of related parties as per Regulation 2(1)(zv) of the InvIT Regulations
- a) Parties of Anzen India Energy Yield Plus Trust

Sekura Energy Private Limited (SEPL) - Sponsor and Project manager Edelweiss Real Assets Managers Limited (ERAML) - Investment Manager Axis Trustee Services Limited (ATSL) - Trustee of Anzen India Energy Yield Plus Trust

b) Promoters of the parties to specified in (a) above

Edelweiss Infrastructure Yield Plus
Edelweiss Alternative Asset Advisors Limited (wef March 29, 2023)
Edelweiss Securities and Investments Private Limited (upto March 29, 2023)
Axis Bank Limited

c) Directors of the parties specified in (a) above

i) Directors of SEPL

Avinash Prabhakar Rao Sushant Sujir Nayak Tharuvai Venugopal Rangaswami

ii) Directors of ERAML

Venkatchalam Ramaswamy Subahoo Chordia Sunil Mitra Prabhakar Panda (ceased to be director w.e.f. April 1, 2023) Ranjita Deo Shiva Kumar Bala C Deshpande (appointed as director w.e.f. April 1, 2023)

iii) Key Managerial Personnel of ERAML

Ranjita Deo (Whole Time Director and Chief Investment Officer) Vaibhav Doshi (Chief Financial Officer) (w.e.f. 1 February 2023) Jalpa Parekh (Company Secretary)

iv) Directors of ATSL

Deepa Rath Rajesh Kumar Dahiya Ganesh Sankaran Promoters of SEPL Promoters of ERAML Promoters of ERAML Promoters of ATSL

[This space is intentionally left blank]





III. Related party transactions:

Related party transactions: Particulars	Year ended March 31, 2023	For the period from November 01, 2021 to March 31, 2022 (Refer Note 35)
Issue of units		
Edelweiss Infrastructure Yield Plus		
Sekura Energy Private Limited		0.00
Axis Bank Limited	50	- 0.00
Issue of NCD	-	
Axis Bank Limited	3,00	00.00
Interest expense on NCD		
Axis Bank Limited		9.66
Project Implementation and Management Sekura Energy Private Limited		.0.53
Shared service cost Sekura Energy Private Limited		.8.83
Unit placement fees Edelweiss Financial Services Limited		1.09
Arranger fees for NCD facilities Axis Bank Limited	11 11 11 11 11 11 11 11 11 11 11 11 11	8.89
Distribution to unit holders		
Edelweiss Infrastructure Yield Plus	3	6.31
Sekura Energy Private Limited		29.51
Axis Bank Limited		3.97
Reimbursement of expenses		
Sekura Energy Private Limited	16	2.45
Edelweiss Alternative Asset Advisors Limited		0.05
Avinash Prabhakar Rao	30.00 m	0.07
Investment management fees Edelweiss Real Assets Managers Limited		24.18
Trustee fees	·	
Axis Trustee Services Limited	**	0.26

IV. Related party balances:

Particulars	As at March 31, 2023 (Receivable/ (payable))	As at March 31, 2022 (Refer Note 35)
Trade payables		
Sekura Energy Private Limited	(31.85)	
Edelweiss Real Assets Managers Limited	(10.49)	*
Axis Trustee Services Limited	(0.26)	
Edelweiss Alternative Asset Advisors Limited	(0.05)	· ·
Other financial liabilities		
Edelweiss Infrastructure Yield Plus	(628.93)	•
Interest accrued but not due on borrowings		
Áxis Bank Limited	(0.66)	•

Details in respect of related party transactions involving acquisition of InvIT assets as required by Para 4.4(b)(iv) of Section A of Annexure A to SEBI Circular dated 20 October 2016 are as follow:

For the year ended March 31, 2023:

No acquisition during the year ended 31 March 2023.





(30) Significant accounting judgements, estimates and assumptions

The preparation of the Trust's Consolidated financial statements requires management to make judgments, estimates and assumptions that affect the reported amounts of revenue, expenses, assets and liabilities and the accompanying disclosures and the disclosure of contingent liabilities. Uncertainty about these assumptions and estimates could result in outcomes that require a material adjustment to the carrying amount of assets or liabilities affected in future years.

Judgements

In the process of applying the Trust's accounting policies, management has made the following judgements, which have the most significant effect on the amounts recognised in the financial statements.

(a) Applicability of Appendix D - Service Concession Arrangements of Ind AS 115 Revenue from contracts with customers

The Group through its subsidiaries acts as a transmission licensee under the Electricity Act, 2003 holding valid licenses for 25 years. The subsidiaries have entered into Transmission Services Agreements ("TSA") with Long Term Transmission Customers ("LTTC") through a tariff based bidding process to Build, Own, Operate and Maintain ("BOOM") the transmission infrastructure for a period 35 years. The management of the Company is of the view that the grantor as defined under Appendix D of Ind A5 115 ("Appendix D") requires transmission licensee to obtain various approvals under the regulatory framework to conduct its operations both during the period of the license as well as at the end of the license period. However, in the view of management, the grantor's involvement and approvals are to protect public interest and are not intended to control, through ownership, beneficial entitlement or otherwise, any significant residual interest in the transmission infrastructure at the end of the term of the arrangement. Accordingly, management is of the view that Appendix D to Ind A5 115 is not applicable to the Group.

(b) Classification of Unitholders' funds

Under the provisions of the InviT Regulations, Anzen is required to distribute to Unitholders not less than ninety percent of the net distributable cash flows of Anzen for each financial year. Accordingly, a portion of the unitholders' funds contains a contractual obligation of the Trust to pay to its Unitholders cash distributions. The Unitholders' funds could therefore have been classified as compound financial instrument which contain both equity and liability components in accordance with Ind AS 32 - Financial Instruments: Presentation. However, in accordance with SEBI Circulars (No. CIR/IMD/DF/114/2016 dated 20-Oct-2016 and No. CIR/IMD/DF/127/2016 dated 29-Nov-2016) issued under the InvIT Regulations, the unitholders' funds have been classified as equity in order to comply with the mandatory requirements of Section H of Annexure A to the SEBI Circular dated 20-Oct-2016 dealing with the minimum disclosures for key financial statements. In line with the above, the dividend payable to unit holders is recognised as liability when the same is approved by the Investment Manager.

(c) Acquisition of Transmission SPVs classified as asset acquisitions

The Group acquires operational transmission SPVs. The purchase consideration primarily pertains to the fair value of the transmission assets. All such assets are operational assets with fixed tariff revenues under the Transmission Services Agreements (TSAs) for 35 years. The only key activity for these SPVs is the maintenance of the transmission assets which is outsourced to third parties. There are few employees in these entities and no other significant processes are performed for earning tariff revenues.

Based on evaluation of the above fact pattern vis-a-vis the guidance on definition of business under Ind AS and also keeping in view the relevant guidance on similar fact pattern available under accounting standards applicable in other jurisdictions, the management has classified the acquisition of transmission SPVs as asset acquisition.

Estimates and assumptions

The key assumptions concerning the future and other key sources of estimation uncertainty at the reporting date, that have a significant risk of causing a material adjustment to the carrying amounts of assets and liabilities within the next financial year, are described below. The Trust based its assumptions and estimates on parameters available when the financial statements were prepared, Existing circumstances and assumptions about future developments, however, may change due to market changes or circumstances arising that are beyond the control of the Trust. Such changes are reflected in the assumptions when they occur.

(a) Fair valuation and disclosures

SEBI Circulars issued under the InvT Regulations require disclosures relating to net assets at fair value and total returns at fair value (refer note 23A and 23B). In estimating the fair value of investments in subsidiaries (which constitute substantial portion of the net assets), the Trust engages independent qualified external valuers to perform the valuation. The management works closely with the valuers to establish the appropriate valuation techniques and inputs to the model. The management reports the valuation report and findings to the Board of the Investment Manager quarterly to explain the cause of fluctuations in the fair value of the transmission projects. The inputs to the valuation models are taken from observable markets where possible, but where this is not reasible, a degree of judgement is required in establishing fair values. Judgements include considerations of inputs such as VACC, Tax rates, Inflation rates, etc. Changes in assumptions about these factors could affect the fair value.

(b) Defined benefit plans

The cost of the defined benefit gratuity plan and the present value of the gratuity obligation are determined using actuarial valuation. An actuarial valuation involves making various assumptions that may differ from actual developments in the future. These include the determination of the discount rate, future salary increases and mortality rates. Due to the complexities involved in the valuation and its long-term nature, a defined benefit obligation is highly sensitive to changes in these assumptions. All assumptions are reviewed at each reporting date.

Further details about gratuity obligation are given in Note 31.

(c) Impairment of non-financial assets

Non-financial assets of the Trust primarily comprise of property, plant and equipment. The provision for impairment/(reversal) of impairment of property, plant & equipment and service concession receivable is made based on the difference between the carrying amounts and the recoverable amounts. The recoverable amount of the property, plant & equipment and service concession receivable has been computed by external independent valuation.

experts based on value in use calculation for the underlying projects (based on discounted cash flow model). On a periodic basis, according to the recoverable amounts of individual portfolio assets computed by the valuation experts, the Trust tests impairment on the amounts invested in the respective subsidiary companies. The valuation exercise so carried out considers various factors including cash flow projections, changes in interest rates, discount rates, risk premium for market conditions, Based on the valuation exercise so carried out, there is no impairment for the year ended March 31, 2023. The key assumptions used to determine the recoverable amount for the underlying projects are disclosed and further explained in Note





(d) Taxe

Deferred tax assets are recognised for unused tax losses to the extent that it is probable that taxable profit will be available against which the losses can be utilised. Significant management judgement is required to determine the amount of deferred tax assets that can be recognised, based upon the likely timing and the level of future taxable profits together with future tax planning strategies. For the calculation of deferred tax assets/liabilities, the Trust has not considered tax holiday available under the Income Tax Act. The management based on estimated cash flow workings for the SPVs, believes that since there will be losses in the initial years of the SPVs, no benefit under the Income tax Act would accrue to those SPVs in respect of the tax holiday,

(31) Disclosures for Employee Benefits

a. Defined benefit plan - gratuity

The Trust has a defined benefit plan (Gratuity) for its employees. The gratuity plan is governed by the Payment of Gratuity Act, 1972. Under the Act, employee who has completed five years of service is entitled to specific benefit. The level of benefits provided depends on the member's length of service and salary at retirement age. Every employee who has completed five years or more of service gets a gratuity on departure at 15 days salary (last drawn) for each completed year of service as per the provisions of the Payment of Gratuity Act, 1972. The said gratuity plan is unfunded. The Trust performs actuarial valuation of gratuity liability on an annual basis.

The following table sets out the components of net gratuity benefit expense recognised in Statement of Profit and Loss and amounts recognised in the Balance Sheet for the respective clans:

Pa	rticulars	Year ended March 31, 2023	For the period from November 01, 2021 to March 31, 2022 (Refer Note 35)
1	Expense recognized in Statement of Profit & Loss for the year (included in Note 20 Employee Benefit Expense)		· · · · · · · · · · · · · · · · · · ·
	Service cost:	 	
	Current service cost	0.12	
	Interest cost	0.12	
	}	0.16	
	Total expense charged to Statement of Profit and Loss	0.16	
ij	Expense recognized in Other Comprehensive Income for the year		
	Components of actuarial losses / (gains) on obligations:		
	Due to changes in demographic assumptions	- 1	÷
	Due to changes in financial assumptions	-	
	Due to changes in experience adjustments	0,01	×
	Total expense recognised in Other Comprehensive Income	0.01	
iii	Reconciliation of defined benefit obligation		
	Opening Balance of defined benefit obligation on account of acquisition	. 1,32	~
	Current service cost	0,12	
	Interest cost	0.04	
	Benefits paid		
	Actuarial loss / (gain) from changes in demographic assumptions		
	Actuarial less / (gain) from changes in financial assumption	(0,01)	
	Actuarial (ps.) (gain) from experience over past years	i	
	Closing Balance of defined benefit obligation	1.47	
	Second descript of activity of the control of the c	<u> </u>	
		à	
v	The principal assumptions used in determining above defined benefit obligations for the Group's plan are as under:	Year ended March 31, 2023	For the period from November 01, 2021 to March 31, 2022 (Refer Note 35)
įv		March 31, 2023	November 01, 2021
v	Group's plan are as under: Discount Rate (p. a)	March 31, 2023 7.10%	November 01, 2022 to March 31, 2022
v	Group's plan are as under:	March 31, 2023 7.10% 10.00%	November 01, 2022 to March 31, 2022 (Refer Note 35)
v	Group's plan are as under: Discount Rate (p. a) Expected rate of increase in saidry (p. a)	March 31, 2023 7.10%	November 01, 2021 to March 31, 2022 (Refer Note 35)
	Group's plan are as under: Discount Rate (p.a) Expected rate of increase in salary (p.a) Withdrawal rates	7.10% 10.00% 15.00% Indian Assured Lives Mortality (2012-14) ULT	November 01, 2021 to March 31, 2022 (Refer Note 35)
	Group's plan are as under: Discount Rate (p.a) Expected rate of increase in saidry (p.a) Withdrawal rates Mortality Rates Expected average remaining working life Sensitivity analysis of impact on Defined benefit obligation (DBO) for changes in significant	7.10% 10.00% 15.00% Indian Assured Lives Mortality (2012:14) ULT 5.5 years	November 01, 2023 to March 31, 2022 (Refer Note 35)
	Group's plan are as under: Discount Rate (p.a) Expected rate of increase in saiary (p.a) Withdrawal rates Mortality Rates Expected average remaining working life	7.10% 10.00% 15.00% Indian Assured Lives Mortality (2012:14) ULT 5.5 years Year ended	November 01, 2023 to March 31, 2022 (Refer Note 35)
	Group's plan are as under: Discount Rate (p.a) Expected rate of increase in saidry (p.a) Withdrawal rates Mortality Rates Expected average remaining working life Sensitivity analysis of impact on Defined benefit obligation (DBO) for changes in significant	7.10% 10.00% 15.00% Indian Assured Lives Mortality (2012:14) ULT 5.5 years	November 01, 202: to March 31, 2022 (Refer Note 35)
٧	Group's plan are as under: Discount Rate (p.a) Expected rate of increase in saidry (p.a) Withdrawal rates Mortality Rates Expected average remaining working life Sensitivity analysis of impact on Defined benefit obligation (DBO) for changes in significant assumptions is as under:	7.10% 10.00% 15.00% Indian Assured Lives Mortality (2012:14) ULT 5.5 years Year ended	November 01, 2023 to March 31, 2022 (Refer Note 35)
٧	Group's plan are as under: Discount Rate (p.a) Expected rate of increase in salary (p.a) Withdrawal rates Mortality Rates Expected average remaining working life Sensitivity analysis of impact on Defined benefit obligation (DBO) for changes in significant assumptions is as under: Expected rate of increase in salary	March 31, 2023 7.10% 10.00% 15.00% Indian Assured Lives Mortality (2012-14) ULT 5.5 years Year ended March 31, 2023	November 01, 2021 to March 31, 2022 (Refer Note 35) For the period from November 01, 2021 to March 31, 2022 (Refer Note 35)
٧	Group's plan are as under: Discount Rate (p.a) Expected rate of increase in saidry (p.a) Withdrawal rates Mortality Rates Expected average remaining working life Sensitivity analysis of impact on Defined benefit obligation (DBO) for changes in significant assumptions is as under: Expected rate of increase in salary 100 basis point increase	7.10% 10.00% 15.00% 15.00% Indian Assured Lives Mortality (2012:14) ULT S.5 years Year ended March 31, 2023	November 01, 2023 to March 31, 2022 (Refer Note 35) For the period from November 01, 2023 to March 31, 2022 (Refer Note 35)
٧	Group's plan are as under: Discount Rate (p.a) Expected rate of increase in salary (p.a) Withdrawal rates Mortality Rates Expected average remaining working life Sensitivity analysis of impact on Defined benefit obligation (DBO) for changes in significant assumptions is as under: Expected rate of increase in salary	March 31, 2023 7.10% 10.00% 15.00% Indian Assured Lives Mortality (2012-14) ULT 5.5 years Year ended March 31, 2023	November 01, 2021 to March 31, 2022 (Refer Note 35) For the period from November 01, 2021 to March 31, 2022 (Refer Note 35)
٧	Group's plan are as under: Discount Rate (p.a) Expected rate of increase in salary (p.a) Withdrawal rates Mortality Rates Expected average remaining working life Sensitivity analysis of impact on Defined benefit obligation (DBO) for changes in significant assumptions is as under: Expected rate of increase in salary 100 basis point increase 100 basis point decrease Discount Rate	7.10% 10.00% 15.00% 15.00% Indian Assured Lives Mortality (2012:14) ULT S.5 years Year ended March 31, 2023	November 01, 2023 to March 31, 2022 (Refer Note 35) For the period from November 01, 2023 to March 31, 2022 (Refer Note 35)
٧	Group's plan are as under: Discount Rate (p.a) Expected rate of increase in saidry (p.a) Withdrawal rates Mortality Rates Expected average remaining working life Sensitivity analysis of impact on Defined benefit obligation (DBO) for changes in significant assumptions is as under: Expected rate of increase in salary (DB basis point increase 100 basis point decrease Discount Rate 100 basis point increase	7.10% 10.00% 15.00% 15.00% Indian Assured Lives Mortality (2012:14) ULT 5.5 years Year ended March 31, 2023 0.10 (0.09)	November 01, 2021 to March 31, 2022 (Refer Note 35) For the period from November 01, 2021 to March 31, 2022 (Refer Note 35)
٧	Group's plan are as under: Discount Rate (p.a) Expected rate of increase in saidry (p.a) Withdrawai rates Mortality Rates Expected average remaining working life Sensitivity analysis of impact on Defined benefit obligation (DBO) for changes in significant assumptions is as under: Expected rate of increase in salary 100 basis point increase 100 basis point decrease Discount Rate 100 basis point increase 100 basis point increase 100 basis point increase	7.10% 10.00% 15.00% Indian Assured Lives Mortality (2012-14) ULT 5.5 years Year ended March 31, 2023 0.10 (0.09)	November 01, 2021 to March 31, 2022 (Refer Note 35) For the period from November 01, 2021 to March 31, 2022 (Refer Note 35)
٧	Group's plan are as under: Discount Rate (p.a) Expected rate of increase in salary (p.a) Withdrawal rates Mortality Rates Expected average remaining working life Sensitivity analysis of impact on Defined benefit obligation (DBO) for changes in significant assumptions is as under: Expected rate of increase in salary 100 basis point increase 100 basis point increase Discount Rate 100 basis point increase 100 basis point increase 100 basis point decrease Withdrawal rate	7.10% 10.00% 15.00% Indian Assured Lives Mortality (2012:14) ULT 5.5 years Year ended March 31, 2023 0.10 (0.09) (0.10); 0.11	November 01, 2021 to March 31, 2022 (Refer Note 35) For the period from November 01, 2021 to March 31, 2022 (Refer Note 35)
٧	Group's plan are as under: Discount Rate (p.a) Expected rate of increase in salary (p.a) Withdrawal rates Mortality Rates Expected average remaining working life Sensitivity analysis of impact on Defined benefit obligation (DBO) for changes in significant assumptions is as under: Expected rate of increase in salary (DD basis point increase 100 basis point decrease Discount Rate 100 basis point decrease 100 basis point decrease 100 basis point decrease 100 basis point increase 100 basis point decrease	7.10% 10.00% 15.00% 15.00% Indian Assured Lives Mortality (2012:14) ULT 5.5 years Year ended March 31, 2023 0.10 (0.09)	November 01, 2021 to March 31, 2022 (Refer Note 35) For the period from November 01, 2021 to March 31, 2022 (Refer Note 35)
V	Group's plan are as under: Discount Rate (p.a) Expected rate of increase in saidry (p.a) Withdrawal rates Mortality Rates Expected average remaining working life Sensitivity analysis of impact on Defined benefit obligation (DBO) for changes in significant assumptions is as under: Expected rate of increase in salary 100 basis point increase 100 basis point decrease Discount Rate 100 basis point increase	March 31, 2023 7.10% 10.00% 15.00% Indian Assured Lives Mortality (2012-14) ULT 5.5 years Year ended March 31, 2023 0.10 (0.09) (0.10); 0.11	November 01, 2021 to March 31, 2022 (Refer Note 35) For the period from November 01, 2021 to March 31, 2022 (Refer Note 35)
V	Group's plan are as under: Discount Rate (p.a) Expected rate of increase in salary (p.a) Withdrawal rates Mortality Rates Expected average remaining working life Sensitivity analysis of impact on Defined benefit obligation (DBO) for changes in significant assumptions is as under: Expected rate of increase in salary (DD basis point increase 100 basis point decrease Discount Rate 100 basis point decrease 100 basis point decrease 100 basis point decrease 100 basis point increase 100 basis point decrease	March 31, 2023 7.10% 10.00% 15.00% Indian Assured Lives Mortality (2012-14) ULT 5.5 years Year ended March 31, 2023 0.10 (0.09) (0.10); 0.11	November 01, 2021 to March 31, 2022 (Refer Note 35) For the period from November 01, 2021 to March 31, 2022 (Refer Note 35)

b. Defined Contribution Plans

The Group makes Provident Fund to defined contribution plans for qualifying employees. Under the schemes, the group is required to contribute a specified percentage of payroll costs to fund the benefits. The Group has recognised provident fund contribution including administration charges for the year ended March 31, 2023 of Rs. 0.21 million as expense and contribution to pension fund for the year ended March 31, 2023 of Rs. 0.07 million in Note 17 under the head "Contributions to Provident and Other Funds".







(32) List of subsidiaries which are included in consolidation and Anzen's effective holding therein are as under:

	1	Ownership interest%		
Name of subsidiary	Country of incorporation	As At March 31, 2023	As at March 31, 2022 (Refer Note 35)	
Directly held by the Trust:		1000		
Darbhanga - Motihari Transmission Company Limited ("DMTCL")	India	100%	•	
NRSS XXXI (B) Transmission Limited ("NRSS")	India	100%		

Acquisition of Transmission Assets

- During the year, Anzen acquired 100% of the equity share capital of DMTCL and NRSS pursuant to the Securities Purchase Agreement dated November 01, 2022 viz.1,62,96,667 equity shares of face value Rs. 10 each of DMTCL and 98,32,143 equity shares of face value Rs. 10 each of NRSS from EYP in exchange of 83 million units issued by Anzen to EYP and subsequent closing on November 11, 2022.
 (b) As per the Securities Purchase Agreement, any amounts due to Darbhanga - Motihari Transmission Company Limited ('DMTCL') and NRSS XXXI(B) Transmission Limited ('NRSS')
- pursuant to any future order passed by any competent authority pursuant to claims or appeals filed by Darbhanga Mothari Transmission Company Limited ('DMTCL') and NRSS XXXI(B) Transmission Limited ('NRSS') until the Closing Date (including any claims or appeals filed in relation to the CERC Order such as the appeal filed by DMTCL dated June 24, 2022) ("Future Receivables") Anzen India Energy Yield Plus Trust/Darbhanga - Motihari Transmission Company Limited ('DMTCL') and NRSS XXXI(B) Transmission Limited ('NRSS') shall pursuant to the receipt of final, non-appealable orders of a court of competent jurisdiction, be transferred to Edelweiss Infrastructure Yield Plus. Based on the management assessment of the possible outcome of these matters and timing thereof, the same is not considered as contingent consideration as per Ind AS 103 Business Combination.

(33) Segment reporting

The Trust's activities comprise of owning and investing in transmission and renewable energy assets to generate cash flows for distribution to unitholders. Based on the guiding principles given in Ind A5 - 108 "Operating Segments", this activity falls within a single operating segment and accordingly the disclosures of Ind A5 -108 have not separately been

Under Point of Connection (PoC) mechanism, Power Grid Corporation of India Limited ('PGCIL') is designated as central transmission utility with the responsibility for billing and collecting of usage charges from Inter-State Transmission Services (ISTS) users. Hence the entire amount of trade receivables pertaining to transmission Charges is receivable

On May 25, 2023, the Board of directors of the Investment Manager approved a dividend of Rs. 2.42 per unit for the period January 1, 2023 to March 31, 2023 to be paid on or before 15 days from the date of declaration.

(35) Previous year figures

The Trust was registered as on irrevocable trust under the Indian Trusts Act, 1882 on November 1, 2021 and as an Infrastructure Investment Trust under the Securities and Exchange Board of India (Infrastructure Investment Trusts) Regulations, 2014 on January 18, 2022. However there were no transactions during the period ended November 1, 2021 to March 31, 2022. The financial statements of the Trust for the year ended March 31, 2022 included as comparative financial information in these financial statements, have been approved by the Investment Manager's Board of Directors, but have not been subject to audit

For S R B C & CO LLP

artered Accountants

m Registrati No: 324982E/E300003

&

FOACCOU

peNAmit Singh Partner

Membership Number: 408869

Place : Pune

Date: May 25, 2023

For and on behalf of the Board of Directors of

Edelweiss Real Assets Managers Limited

(As Investment Manager to Anzen India Energy Yield Plus Trust)

Phy Banjita Deo

CIO & Whole-time Director

DIN No.: 09609160

Vaibhay Doshi Chief Financial Officer

Pareick

Jalpo Parekh Company Secretary

Membership Number: A44507

Place: Mumbai

Date: May 25, 2023





Ground Floor Panchshil Tech Park, Yerwada (Near Don Bosco School) Pune - 411 006, India

Tel: +91 20 6603 6000

Independent Auditor's Report on the Quarterly and Year to Date Audited Standalone Financial Results of the Trust Pursuant to the Regulation 23 of the SEBI (Infrastructure Investment Trusts) Regulations, 2014, as amended

To
The Board of Directors of
Edelweiss Real Assets Managers Limited,
(as Investment Manager of Anzen India Energy Yield Plus Trust)
Unit 101, First Floor,
Windsor Village, Kole Kalyan Off CST Road,
Vidyanagari Marg, Santacruz (East)
Mumbai - 400098

Report on the audit of the Standalone Financial Results

Opinion

We have audited the accompanying statement of quarterly and year to date standalone financial results of Anzen India Energy Yield Plus Trust ("the InvIT") consisting of the Statement of Profit or Loss, explanatory notes thereto and the additional disclosures as required in paragraph 6 of Annexure A to the SEBI Circular No. CIR/IMD/DF/127/2016 dated November 29, 2016 ("SEBI Circular") for the quarter ended March 31, 2023 and for the year ended March 31, 2023 ('the Statement'), attached herewith being submitted by the InvIT pursuant to the requirement of Regulation 23 of the SEBI (Infrastructure Investment Trusts) Regulations, 2014, as amended from time to time read with the SEBI circular.

In our opinion and to the best of our information and according to the explanations given to us, the Statement:

- is presented in accordance with the requirements of Regulation 23 of the SEBI (Infrastructure Investment Trusts) Regulations, 2014, as amended from time to time read with the SEBI Circular No. CIR/IMD/DF/127/2016 dated November 29, 2016 in this regard; and
- ii. gives a true and fair view in conformity with the applicable accounting standards and other accounting principles generally accepted in India, of the net profit and other comprehensive income and other financial information of the InvIT for the quarter ended March 31, 2023 and for the year ended March 31, 2023.

Basis for Opinion

We conducted our audit in accordance with the Standards on Auditing (SAs), issued by the Institute of Chartered Accountants of India. Our responsibilities under those Standards are further described in the "Auditor's Responsibilities for the Audit of the Standalone Financial Results" section of our report. We are independent of the InvIT in accordance with the Code of Ethics issued by the Institute of Chartered Accountants of India and we have fulfilled our other ethical responsibilities in accordance with the Code of Ethics. We believe that the audit evidence obtained by us is sufficient and appropriate to provide a basis for our opinion.

Management's Responsibilities for the Standalone Financial Results

The Statement has been prepared on the basis of the standalone annual financial statements. The Management of Edelweiss Real Assets Managers Limited ('the Management') is responsible

SRBC&COLLP

Chartered Accountants

for the preparation and presentation of the Statement that gives a true and fair view of the net profit and other comprehensive income and other financial information of the InvIT in accordance with the requirement of SEBI (Infrastructure Investment Trusts) Regulations, 2014, as amended from time to time ("the InvIT Regulations"), Indian Accounting Standards as defined in Rule 2(1)(a)of the Companies (Indian Accounting Standards) Rules, 2015 (as amended) and other accounting principles generally accepted in India, to the extent not inconsistent with the InvIT Regulations. This responsibility includes design, implementation and maintenance of adequate controls, that were operating effectively for ensuring the accuracy and completeness of the accounting records, relevant to the preparation and presentation of the Statement that give a true and fair view and are free from material misstatement, whether due to fraud or error.

In preparing the Statement, the Management is responsible for assessing the InvIT's ability to continue as a going concern, disclosing, as applicable, matters related to going concern and using the going concern basis of accounting unless the Management either intends to liquidate the InvIT or to cease operations, or has no realistic alternative but to do so.

The Management is also responsible for overseeing the InvIT's financial reporting process.

Auditor's Responsibilities for the Audit of the Standalone Financial Results

Our objectives are to obtain reasonable assurance about whether the Statement as a whole is free from material misstatement, whether due to fraud or error, and to issue an auditor's report that includes our opinion. Reasonable assurance is a high level of assurance but is not a guarantee that an audit conducted in accordance with SAs will always detect a material misstatement when it exists. Misstatements can arise from fraud or error and are considered material if, individually or in the aggregate, they could reasonably be expected to influence the economic decisions of users taken on the basis of the Statement.

As part of an audit in accordance with SAs, we exercise professional judgment and maintain professional skepticism throughout the audit. We also:

- Identify and assess the risks of material misstatement of the Statement, whether due to
 fraud or error, design and perform audit procedures responsive to those risks, and obtain
 audit evidence that is sufficient and appropriate to provide a basis for our opinion. The risk
 of not detecting a material misstatement resulting from fraud is higher than for one
 resulting from error, as fraud may involve collusion, forgery, intentional omissions,
 misrepresentations, or the override of internal control.
- Obtain an understanding of internal control relevant to the audit in order to design audit
 procedures that are appropriate in the circumstances but not for the purpose of
 expressing an opinion on the effectiveness of the InvIT's internal controls.
- Evaluate the appropriateness of accounting policies used and the reasonableness of accounting estimates and related disclosures made by the Management.
- Conclude on the appropriateness of the Management's use of the going concern basis of
 accounting and, based on the audit evidence obtained, whether a material uncertainty
 exists related to events or conditions that may cast significant doubt on the InvIT's ability
 to continue as a going concern. If we conclude that a material uncertainty exists, we are
 required to draw attention in our auditor's report to the related disclosures in the financial
 results or, if such disclosures are inadequate, to modify our opinion. Our conclusions are



Chartered Accountants

based on the audit evidence obtained up to the date of our auditor's report. However, future events or conditions may cause the InvIT to cease to continue as a going concern.

Evaluate the overall presentation, structure and content of the Statement, including the
disclosures, and whether the Statement represents the underlying transactions and
events in a manner that achieves fair presentation.

We communicate with those charged with governance regarding, among other matters, the planned scope and timing of the audit and significant audit findings, including any significant deficiencies in internal control that we identify during our audit.

We also provide those charged with governance with a statement that we have complied with relevant ethical requirements regarding independence, and to communicate with them all relationships and other matters that may reasonably be thought to bear on our independence, and where applicable, related safeguards.

Other Matter

The Statement includes the standalone financial results for the quarter ended March 31, 2023 being the balancing figure between the audited figures in respect of the full financial year ended March 31, 2023 and the published unaudited year-to-date figures up to the third quarter of the current financial year, which were subjected to a limited review by us, as required under Regulation 23 of the SEBI (Infrastructure Investment Trusts) Regulations, 2014 as amended from time to time read with SEBI Circular No CIR/IMD/DF/127/2016 dated November 29, 2016.

The financial results for the period ended from November 1, 2021 to March 31, 2022 included as comparative financial information in the accompanying standalone financial results, have been approved by the Investment Manager's Board of Directors, but have not been subject to audit.

For S R B C & CO LLP Chartered Accountants

ICAI Firm Registration Number: 324982E/E300003

per Amit Singh Partner

Membership No.: 408869

UDIN: 23408869BGXKKR3152

Place: Pune

Date: May 25, 2023

Anzen India Energy Yield Plus Trust

SEBI Registration Number: IN/InvIT/21-22/0020

AUDITED STANDALONE FINANCIAL RESULTS FOR THE QUARTER AND YEAR ENDED 31 MARCH 2023

(All amounts in INR millions, except as stated) Sr. No Particulars Quarter ended Quarter ended (Refer note 2) (Refer note 2) (Refer note 2) 31-Mar-2023 31-Dec-2022 31-Mar-2023 Audited Unaudited Audited 1 Income 524.84 143.45 668.29 9.28 Interest income on investment in fixed deposits 4.21 13.49 3.78 20.55 Income from investment in mutual funds 24.33 Total income 532.83 173.28 706.11 Expenses 156.56 53.75 210 31 Finance costs Legal and professional fees 0.66 0.45 1.11 Annual listing fee 2.62 2.62 2.66 2.66 Rating fee Valuation expenses 0.29 0.61 0.90 Trustee fee 0.30 0.34 0.64 Audit fees - Statutory audit fees 0.61 2.36 2.97 Other services (including certification) 0.15 0.15 0.91 0.91 Other expenses Total expenses 159.48 62.79 222.27 Profit before tax and exceptional item (1-2) 373.35 110.49 483.84 Exceptional items Profit before tax (3 ± 4) 373.35 110.49 5 483.84 Tax expense (i) Current tax 3.11 11.94 15.05 (ii) Deferred tax 7 Net profit for the period/year after tax (5 ± 6) 370.24 98.55 468.79 8 Other Comprehensive Income Items that will not be reclassified to profit or loss 9 Total Comprehensive Income for the period/year (7 ± 8) 370.24 98.55 468.79 10 Unit Capital (net of issue expenses) (Face value of Rs. 100 per unit) 15.624.79 15,624.79 15,624.79 11 Earnings Per Unit (Rs. per unit) (refer note D under additional disclosures) i) Basic 6.07 7.68 1.61 ii) Diluted 6.07 1.61 7.68

Additional disclosure as per SEBI/HO/DDHS/DDHS/CIR/P/2018/71 dated April 13, 2018

Sr. No.	Particulars	Quarter ended (Refer note 2)	Quarter ended (Refer note 2)	Year ended (Refer note 2)
		31-Mar-2023	31-Dec-2022	31-Mar-2023
		Audited	Unaudited	Audited
1	Debt Equity Ratio (in times) (Refer note 10)	0.47	0.47	0.47
2	Debt Service Coverage Ratio (in times) (Refer note 10)	3.38	3.06	3.30
3	Interest Service Coverage Ratio (in times) (Refer note 10)	3.38	3.06	3.30
4	Asset cover ratio [Refer note 10]	3.13	3.13	3.13
5 .	Net worth [Refer note 10]	15,897.66	15,721.63	15,897.66
				1

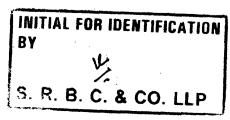
INITIAL FOR IDENTIFICATION BY

S. R. B. C. & CO. LLP



Notes

- 1 The above Audited standalone financial results for the quarter ended 31 March 2023 and year ended 31 March 2023 has been reviewed by the Audit Committee and approved by the Board of Directors of Edelweiss Real Assets Managers Limited ('Investment Manager') at their respective meetings held on 25 May 2023.
- 2 The audited standalone financial results comprises of the standalone Statement of Profit and Loss, explanatory notes thereto and the additional disclosures as required in paragraph 6 of Annexure A to the SEBI Circular No. CIR/IMD/DF/127/2016 dated 29 November 2016 ("SEBI Circular") of Anzen India Energy Yield Plus Trust (the "InvIT" or "Trust") for the quarter and year ended 31 March 2023 ("standalone financial results") being submitted by the Trust pursuant to the requirements of Regulation 23 of the SEBI (Infrastructure Investment Trusts) Regulations, 2014, as amended from time to time read with SEBI Circular ("InvIT Regulations). There are no transactions in Statement of Profit and Loss between 1 November 2021 to 10 November 2022 and accordingly comparative periods are not presented. The quarter ended 31 March 2023 standalone financial results are the derived figures between the audited figures in respect of the year ended 31 March 2023 and the published year-to-date figures up to 31 December 2022, being the date of the end of nine months of the current financial year, which were subject to limited review. The financial results for the period ended from November 1, 2021 to March 31, 2022 included as comparative financial information in the accompanying standalone financial results, have been approved by the Investment Manager's Board of Directors, but have not been subject to audit.
- 3 The Trust has acquired the entire equity share capital of Darbhanga Motihari Transmission Company Limited ('DMTCL') and NRSS XXXI(B) Transmission Limited ('NRSS') from Edelweiss Infrastructure Yield Plus ('EIYP') pursuant to share purchase agreement dated on 1 November 2022 and subsequent closing on 11 November 2022. The Trust issued its units amounting to INR 4,700 million and INR 3,600 million to EIYP in exchange of 100% equity stake in DMTCL and NRSS respectively.
- 4 The Board of Directors of the Investment Manager approved a distribution of Rs. 2.42 per unit for the quarter ended 31 March 2023 to be paid on or before 15 days from the date of declaration.
- 5 The Trust raised funds of INR 7.500 million through initial issue of units on 11 November 2022 on private placement basis.
- 6 The Trust has allotted 7500 Secured, Rated, Listed, Redeemable, Non-Convertible Debentures of face value of INR 1 million each for an aggregate amount of INR 7,500 million on 1 December 2022 on private placement basis.
- 7 The Trust was registered as an irrevocable trust under the Indian Trusts Act, 1882 on 1 November 2021 and as an Infrastructure Investment Trust under the Securities and Exchange Board of India (Infrastructure Investment Trusts) Regulations, 2014 on 18 January 2022
- 8 The listed Non-Convertible Debentures are secured by the following
 - (a) a first pari passu charge by way of hypothecation on all the Issuer's current assets and other assets (excluding DSR and DSRA), both present and future, including: (i) all the receivables, right, title, interest, benefits, claims and demands whatsoever of the Issuer in, to and under all the loans and advances extended by the Issuer to the SPVs and HoldCo(s), present and future (collectively, the "Issuer Loans"); (ii) the receivables, right, title and interest and benefits of the Issuer in, to and under all the financing agreements, deeds, documents and agreements or any other instruments (both present and future) which are now executed or may hereafter be executed by the Issuer with respect to the Issuer Loans; Step in rights on the Loans shall be with the Common Security Trustee. (iii) all bank accounts of the Issuer, including but not limited to the Escrow Account and the Sub-Accounts (including Cash Trap Sub Account) (if any) (excluding the distribution account and the accounts opened to meet the debt service reserve requirements in respect of any Additional Debt) or any accounts in substitution thereof that may be opened in accordance with the Debt Securities Documents, and in all funds from time to time deposited therein (including the reserves), all designated account opened with designated banks and the Permitted Investments or other securities representing all amounts credited to the Escrow Account:
 - (b) a first and exclusive charge on the DSR and DSRA to be created in favour of the Common Security Trustee for benefit of Debt Securities under this Deed, and all amounts lying therein;
 - (c) a first pari passu pledge over 100% (one hundred percent) of the equity share capital, compulsorily convertible debentures, optionally convertible debentures, non-convertible debentures and securities held by the Issuer in all the Project SPVs.
 - (d) pari passu pledge over unencumbered equity share capital, compulsorily convertible debentures, optionally convertible debentures, non-convertible debentures and securities held by the Issuer and Holdco(s) in all the Other SPVs and Holdco(s) (as applicable).
- 9 The Trust retained its credit ratings of "CRISIL AAA/Stable" from CRISIL as on 6 April 2023 and "IND AAA/Stable" from India Ratings as on 20 April 2023.
- 10 Formulae for computation of ratios are as follows:
- i. Asset cover = Total Assets having Pari-Passu charge/(Long Term Borrowings + Interest accrued on Long term debt)
- ii. Debt Equity Ratio = Long Term Borrowings/ (Unitholders' Equity + Retained Earnings)
- iii. Debt Service Coverage Ratio = Earnings before Interest and Tax / (Interest Expense + Principal Repayments made during the period)
- iv. Interest Service Coverage Ratio = Earnings before Interest and Tax / Interest expense
- v. Net worth = Unitholders' Equity + Retained Earnings






A) Statement of Net Distributable Cash Flows (NDCFs) of Anzen India Energy Yield Plus Trust

Description	Quarter ended (Refer note 2)	Quarter ended (Refer note 2)	Year ended (Refer note 2)	
	31-Mar-2023	31-Dec-2022	31-Mar-2023	
	Audited	Unaudited	Audited	
	200			
Inflow from Project SPV Distributions				
Cash flows received from SPVs in the form of interest / accrued interest / additional	527.40	185.47	712.87	
interest Add: Cash flows received from SPVs in the form of dividend		.		
Add: Cash flows from the SPVs towards the repayment of the debt provided to the		626.00	626.00	
SPVs by the Anzen Trust and/ or redemption of debentures issued by SPVs to the			020.00	
Anzen Trust			*.	
Add: Cash flows from the SPVs through capital reduction by way of a buy back or any	.			
other means as permitted, subject to applicable law		1		
Inflow from Investments / Assets				
Add: Cash flows from sale of equity shares or any other investments in SPVs adjusted	-	. 1		
for amounts reinvested or planned to be reinvested				
Add: Cash flows from the sale of the SPVs not distributed pursuant to an earlier plan				
to reinvest, or if such proceeds are not intended to be invested subsequently				
	1			
Inflow from Liabilities				
Add: Cash flows from additional borrowings (including debentures / other	-	15,000.00	15,000.00	
securities), fresh issuance of units, etc.				
Other inflows	***			
Add: Any other income accruing at the Anzen Trust and not captured above, as	7.11	27.98	35.09	
deemed necessary by the investment Manager, including but not limited to interest				
/ return on surplus cash invested by the Anzen Trust				
Total cash inflow at the Anzen Trust level (A)	534,51	15,839.45	16 273 06	
Outflow for Anzen Trust Expenses / Taxes	334,31	13,833.43	16,373.96	
Less: Any payment of fees, interest and expenses incurred at the Anzen Trust,	(321.45)	(117.31)	(438.76	
including but not limited to the fees of the Investment Manager, Project Manager,	(2221.5)	(22,102)	,,,,,,,,,,,,,,,,,,,,,,,,,,,,,,,,,,,,,,,	
Trustee, Auditor, Valuer, Credit Rating Agency, etc.				
Less: Income tax (if applicable) for standalone Anzen Trust and / or payment of other	(3.11)	(11.94)	(15.05	
statutory dues	. /		·	
Outflow for Liabilities ·				
Less: Repayment of third-party debt (principal) / redeemable preference shares /				
debentures, etc., net of any debt raised by refinancing of existing debt				
Less: Net cash set aside to comply with borrowing requirements such as DSRA.	•	(155.00)	(155.00)	
minimum cash balance, etc.	XX CONTRACTOR OF THE CONTRACTO			
Outflow for Assets				
Less: Amount invested in any of the SPVs	- 1	(15,071.00)	(15,071.00)	
Less: Amounts set aside to be invested or planned to be invested, as deemed	*	*		
necessary by the Investment Manager in compliance with the InvIT Regulations		ĺ		
Less: Investments including acquisition of other SPVs			_	
Other Outflows	-		•	
Less: Any provision or reserve deemed necessary by the Investment Manager for	167.20	(269.67)	(102.47)	
expenses which may be due in future	207.20	(203.07)	,	
Add / Less: Amounts added/ retained in accordance with the transaction documents		_	**	
or the loan agreements in relation to the Anzen Trust				
Less: Any other expense of the Anzen Trust not captured herein as deemed	-	- 1	~	
necessary by the Investment Manager				
Add / Less: Any other adjustment to be undertaken by the Board to ensure that	. 1	-	···	
there is no double counting of the same item for the above calculations	. The disease			
Fotal cash outflow/retention at the Anzen Trust level (B)	(157.36)	(15,624.92)	(15,782.28)	
Net Distributable Cash Flows (C) = (A+B)	377.15	214.53	591.68	

^{*} Rs 195.92 million distribution has been made during the year.





B) Contingent liabilities

The Trust has no contingent liabilities as on 31 March 2023.

C) Statement of Commitments

The Trust has no commitments as on 31 March 2023.

D) Statement of Earnings per unit:

Basic earnings per unit amounts are calculated by dividing the profit for the period attributable to Unit holders by the weighted average number of units outstanding during the period.

Diluted earnings per unit amounts are calculated by dividing the profit attributable to unit holders by the weighted average number of units outstanding during the period plus the weighted average number of units that would be issued on conversion of all the dilutive potential units into unit capital.

Particulars	Quarter ended	Quarter ended	Year ended
	(Refer note 2)	(Refer note 2)	(Refer note 2)
	31-Mar-2023	31-Dec-2022	31-Mar-2023
	Audited	Unaudited	Audited
Profit after tax for calculating basic and diluted earnings per unit attributable to unitholders	370.24	98.55	468.79
Weighted average number of units in calculating basic and diluted earnings per unit (No. in million)	61.04	61.04	61.04
Earnings Per Unit			
Basic and diluted (Rupees/unit) (Not annualised for the quarter)	6.07	1.61	7.68

INITIAL FOR IDENTIFICATION BY

برلا

S. R. B. C. & CO. LLP



E) Statement of Related Party Transactions:

- 1. List of related parties as per the requirements of Ind AS 24 Related Party Disclosures
- a) Entity with control over the Trust Edelweiss Infrastructure Yield Plus
- b) Entity with significant influence over the Trust

Sekura Energy Private Limited (SEPL) - Sponsor and Project Manager Edelweiss Real Assets Managers Limited (ERAML) - Investment Manager Edelweiss Financial Services Limited - Ultimate holding Company of ERAML

c) Subsidiaries

Darbhanga - Motihari Transmission Company Limited (DMTCL) NRSS XXXI (B) Transmission Limited (NRSS)

- II. List of related parties as per Regulation 2(1)(zv) of the InvIT Regulations
- a) Parties to Anzen

Sekura Energy Private Limited (SEL) - Sponsor and Project manager Edelweiss Real Assets Managers Limited (ERAML) - Investment Manager Axis Trustee Services Limited (ATSL) - Trustee of Anzen India Energy Yield Plus Trust

b) Promoters of the parties to Anzen specified in (a) above

Edelweiss Infrastructure Yield Plus Edelweiss Alternative Asset Advisors Limited (w.e.f. 29 March 2023) Edelweiss Securities and Investements Private Limited (upto 28 March 2023) Axis Bank Limited Promoters of SEPL Promoters of ERAML Promoters of ERAML Promoters of ATSL

- c) Directors of the parties to Anzen specified in (a) above
- i) Directors of SEPL

Avinash Prabhakar Rao Sushant Sujir Nayak Tharuvai Venugopal Rangaswami

ii) Directors of ERAML


Venkatchalam Ramaswamy
Subahoo Chordia
Sunil Mitra
Prabhakar Panda (ceased to be director w.e.f. 1 April 2023)
Ranjita Deo
Shiva Kumar
Bala C Deshpande (appointed as director w.e.f. 1 April 2023)

iii) Key Managerlal Personnel of ERAML

Ranjità Deo (Whole Time Director and Chief Investment Officer) Vaibhav Doshi (Chief Financial Officer) (w.e.f. 1 February 2023) Jalpa Parekh (Company Secretary)

iv) Directors of ATSL

Deepa Rath Rajesh Kumar Dahiya Ganesh Sankaran





Related party transactions:

Particulars	Name of related party	Quarter ended	Quarter ended	Year ended
		(Refer note 2)	(Refer note 2)	(Refer note 2)
	l i	31-Mar-2023	31-Dec-2022	31-Mar-2023
		Audited	Unaudited	Audited
issue of units	Edelweiss infrastructure Yield Plus	•	9,380.00	9,380.00
issue of units	Sekura Energy Private Limited		2,380.00	2,380.00
issue of units	Axis Bank Limited	÷	500.00	500,00
tissue of NCD	Axis Bank Limited	•	3,000.00	3,000.00
interest expense on NCD	Axis Bank Limited	59.25	20,41	79.66
Interest income on Loan given	Darbhanga - Motificari Transmission Company Limited	259.69	53,56	313.25
Interest income on Loan given	NRSS XXXI (B) Transmission Limited	186 67	. 56.82	243,49
Interest income on OCD	Darbhanga - Motihari Transmission Company Limited	38.93	19,90	58.83
Interest income on OCD	NRSS XXXI (B) Transmission Limited	28.07	4,00	32.07
Interest income on NCD	Darbhanga - Motihari Transmission Company Limited	11.48	9,17	20,65
Loan given:	Darbhanga - Motihari Transmission Company Limited	·	6,910,00	6,910.00
Loangiven	NRSS XXXI (B) Transmission Limited		5,030.00	5,030.00
toan repaid	Darbhanga - Motihari Transmission Company Limited	*	327,50	327.50
Loan repaid	NRSS XXXI (B) Transmission Limited		298,50	298.50
Reimbursement of expenses	Sekura Energy Private Limited	. 14,60	86,99	101_59
Reimbursement of expenses	Edelweiss Alternative Asset Advisors Limited	0.05	4	0,05
Unit placement fees	Edelweiss Financial Services Limited		11.09	11,09
Arranger fees for NCD facilities	Axis Bank Limited	-	8.89	8 89
Trust ne Feo	Axis Trustee Services Limited	0.02	0.24	0.26
Distribution to unit holders	Edelweiss Infrastructure Yield Plus	116,31		116,31
Distribution to unit holders	Sekura Energy Private Limited	29.51	*	29.51
Distribution to unit holders	Axis Bank Limited	3,97	~	3.97
Investment in Equity instruments of DMTCL	Edelweiss Infrastructure Yield Plus		5,453,00	5,453,00
Investment in Equity instruments of NRSS	Edelweiss Infrastructure Yield Plus		4,132.87	4,132.87
Investment in OCD of DMTCL	Edelweiss Infrastructure Yield Plus		877.10	877,10
Investment in OCD of NRSS	Edelweiss Infrastructure Yield Plus	. '	632,44	632,44
Investment in NCD of DMTCL	Edelweiss Infrastructure Yield Plus		291.00	291.00

IV. Related party balances:

Kelateo basty balances:	·		
Particulars	Name of related party		Aş at
		31-Mar-2023	31-Dec-2022
		[Receivable/ (Payable)]	[Receivable/ (Payable)]
	1	(Refer note 2)	(Refer note 2)
		Audited	Unaudited
Loan to subsidiaries	Darbhanga - Motihari Transmission Company Limited	6,582.50	6,582.50
Loan to subsidiaries	NRSS XXXI (B) Transmission Limited	4,731.50	4,731.50
Interest receivable on NCD	Darbhanga - Motihari Transmission Company Limited		2.57
Trade payables	Sekura Energy Private Limited	(19,59)	(86.99)
Trade payables	Edelweiss Financial Services Limited	۸.	(11,09)
Trade payables	Axis Bank Limited		(8 89)
Trade payables	Edelweiss Alternative Asset Advisors Limited	(0.05)	
Trade payables	Axis Trustee Services Limited	(0,26)	(0,24)
Interest accrued but not due on borrowings	Axis Bank Limited	(0.66)	(0. 66)
Outstanding OCD	Darbhanga - Motihari Transmission Company Limited	877.10	877,10
Outstanding OCD	NRSS XXXI (B) Transmission Limited	632.44	632.44
Outstanding NCD	Darbhanga - Motihari Transmission Company Limited	291.00	291.00

Details in respect of related party transactions involving acquisition of InviT assets as required by Para 4.4(b)(iv) of Section A of Annexure A to SEBI Circular dated 20 October 2016 are as follow:

For the quarter and year ended 31 March 2023:

Anzen India Energy Tield Plus Trust has acquired Darbhanga - Motihari Transmission Company Limited ('DMTCL') and NRSS XXXI(B) Transmission Limited ('NRSS') from Edelweiss Infrastructure Yield Plus ('EIYP') pursuant to share purchase agreement dated on 1 November 2022 and subsequent closing on 11 November 2022. The Trust issued its units amounting to Rs. 4,700 million and Rs. 3,600 million to EIYP in exchange of 100% equity stake in DMTCL and NRSS respectively.

iummary of valuation report

Particulars	DMTCL	NRSS
Enterprise value as at 30 June 2022	12,907.00	9,897.00
Mathed of valuation .	Discounted Cash Flow	Discounted Cash Flow
Discount rate (WACC)	8.45%	8.24%

Enterprise value as disclosed above are based solely on the fair valuation report dated 18 October 2022 of the independent valuer appointed by the Investment manager under the InvIT Regulations,

12 Changes in Accounting policies

There is no change in the Accounting policy of the Trust for the quarter and year ended 31 March 2023.

Figures for previous periods have been regrouped / reclassified wherever considered necessary.

For and behalf of the Board of Directors of Edelweiss Real Assets Managers Limited (as Investment Manager of Anzen India Energy Yield Plus Trust)

Ranjita Deo

Whole Time Director and Chief Investment Officer DIN No.: 09609160

Place: Mumbai Date: May 25, 2023



INITIAL FOR IDENTIFICATION BY

S. R. B. C. & CO. LLP



Ground Floor Panchshil Tech Park, Yerwada (Near Don Bosco School) Pune - 411 006, India

Tel: +91 20 6603 6000

Independent Auditor's Report on the Quarterly and Year to Date Consolidated Financial Results of the Trust Pursuant to the Regulation 23 of the SEBI (Infrastructure Investment Trusts) Regulations, 2014, as amended

To
The Board of Directors of
Edelweiss Real Assets Managers Limited,
(as Investment Manager of Anzen India Energy Yield Plus Trust)
Unit 101, First Floor,
Windsor Village, Kole Kalyan Off CST Road,
Vidyanagari Marg, Santacruz (East)
Mumbai - 400098

Report on the audit of the Consolidated Financial Results

Opinion

We have audited the accompanying statement of quarterly and year to date consolidated financial results of Anzen India Energy Yield Plus Trust ("the InvIT") and its Subsidiaries (together "the Group") consisting of the Consolidated Statement of Profit and Loss, explanatory notes thereto and the additional disclosures as required in paragraph 6 of Annexure A to the SEBI Circular No. CIR/IMD/DF/127/2016 dated November 29, 2016 ("SEBI Circular") for the quarter ended March 31, 2023 and for the year ended March 31, 2023 ('the Statement'), attached herewith being submitted by the InvIT pursuant to requirement of Regulation 23 of the SEBI (Infrastructure Investment Trusts) Regulations, 2014, as amended from time to time read with the SEBI circular.

In our opinion and to the best of our information and according to the explanations given to us, the Statement:

- i. includes the results of the following entities;
 - a. Darbhanga Motihari Transmission Company Limited
 - b. NRSS XXXI (B) Transmission Limited
- ii. are presented in accordance with the requirements of Regulation 23 of the SEBI (Infrastructure Investment Trusts) Regulations, 2014, as amended from time to time read with the SEBI Circular No. CIR/IMD/DF/127/2016 dated November 29, 2016 in this regard; and
- iii. gives a true and fair view in conformity with the applicable accounting standards, and other accounting principles generally accepted in India, of the consolidated net loss and other comprehensive income and other financial information of the Group for the quarter ended March 31, 2023 and for the year ended March 31, 2023.

Basis for Opinion

We conducted our audit in accordance with the Standards on Auditing (SAs), issued by the Institute of Chartered Accountants of India. Our responsibilities under those Standards are further described in the "Auditor's Responsibilities for the Audit of the Consolidated Financial Results" section of our report. We are independent of the Group in accordance with the 'Code of Ethics' issued by the Institute of Chartered Accountants of India and we have fulfilled our other ethical responsibilities in accordance with the Code of Ethics. We believe that the audit evidence obtained by us is sufficient and appropriate to provide a basis for our opinion.



Management's Responsibilities for the Consolidated Financial Results

The Statement has been prepared on the basis of the consolidated annual financial statements. The Management of Edelweiss Real Assets Managers Limited ('the Management') is responsible for the preparation and presentation of the Statement that gives a true and fair view of the consolidated net loss and other comprehensive income and other financial information of the Group in accordance with the requirement of InvIT Regulations, Indian Accounting Standards as defined in Rule 2(1)(a)of the Companies (Indian Accounting Standards) Rules, 2015 (as amended) and other accounting principles generally accepted in India, to the extent not inconsistent with the InvIT Regulations. The respective Board of Directors of the companies included in the Group are responsible for maintenance of adequate accounting records for safeguarding of the assets of the Group and for preventing and detecting frauds and other irregularities; selection and application of appropriate accounting policies; making judgments and estimates that are reasonable and prudent; and the design, implementation and maintenance of adequate internal financial controls, that were operating effectively for ensuring the accuracy and completeness of the accounting records, relevant to the preparation and presentation of the Statement that give a true and fair view and are free from material misstatement, whether due to fraud or error, which have been used for the purpose of preparation of the Statement by the Management, as aforesaid.

In preparing the Statement, the respective Board of Directors of the companies included in the Group are responsible for assessing the ability of the Group to continue as a going concern, disclosing, as applicable, matters related to going concern and using the going concern basis of accounting unless the respective Board of Directors either intends to liquidate the Group or to cease operations, or has no realistic alternative but to do so.

The respective Board of Directors of the companies included in the Group are also responsible for overseeing the financial reporting process of the Group.

Auditor's Responsibilities for the Audit of the Consolidated Financial Results

Our objectives are to obtain reasonable assurance about whether the Statement as a whole is free from material misstatement, whether due to fraud or error, and to issue an auditor's report that includes our opinion. Reasonable assurance is a high level of assurance, but is not a guarantee that an audit conducted in accordance with SAs will always detect a material misstatement when it exists. Misstatements can arise from fraud or error and are considered material if, individually or in the aggregate, they could reasonably be expected to influence the economic decisions of users taken on the basis of the Statement.

As part of an audit in accordance with SAs, we exercise professional judgment and maintain professional skepticism throughout the audit. We also:

- Identify and assess the risks of material misstatement of the Statement, whether due
 to fraud or error, design and perform audit procedures responsive to those risks, and
 obtain audit evidence that is sufficient and appropriate to provide a basis for our
 opinion. The risk of not detecting a material misstatement resulting from fraud is
 higher than for one resulting from error, as fraud may involve collusion, forgery,
 intentional omissions, misrepresentations, or the override of internal control.
- Obtain an understanding of internal control relevant to the audit in order to design audit procedures that are appropriate in the circumstances but not for the purpose of expressing an opinion on the effectiveness of entity's internal control.

SRB



- Evaluate the appropriateness of accounting policies used and the reasonableness of accounting estimates and related disclosures made by the Management.
- Conclude on the appropriateness of the Management's use of the going concern basis
 of accounting and, based on the audit evidence obtained, whether a material
 uncertainty exists related to events or conditions that may cast significant doubt on the
 ability of the Group to continue as a going concern. If we conclude that a material
 uncertainty exists, we are required to draw attention in our auditor's report to the
 related disclosures in the Statement or, if such disclosures are inadequate, to modify
 our opinion. Our conclusions are based on the audit evidence obtained up to the date of
 our auditor's report. However, future events or conditions may cause the Group to
 cease to continue as a going concern.
- Evaluate the overall presentation, structure and content of the Statement, including the disclosures, and whether the Statement represent the underlying transactions and events in a manner that achieves fair presentation.
- Obtain sufficient appropriate audit evidence regarding the financial results/financial information of the entities within the Group of which we are the independent auditors, to express an opinion on the Statement. We are responsible for the direction, supervision and performance of the audit of the financial information of such entities included in the Statement of which we are the independent auditors. For the other entities included in the Statement, which have been audited by other auditors, such other auditors remain responsible for the direction, supervision and performance of the audits carried out by them. We remain solely responsible for our audit opinion.

We communicate with those charged with governance of the InvIT and such other entities included in the Statement of which we are the independent auditors regarding, among other matters, the planned scope and timing of the audit and significant audit findings, including any significant deficiencies in internal control that we identify during our audit. We also provide those charged with governance with a statement that we have complied with relevant ethical requirements regarding independence, and to communicate with them all relationships and other matters that may reasonably be thought to bear on our independence, and where applicable, related safeguards.

Other Matter

The Statement includes the consolidated financial results for the quarter ended March 31, 2023 being the balancing figures between the audited figures in respect of the full financial year ended March 31, 2023 and the published unaudited year-to-date figures up to the end of the third quarter of the current financial year, which were subjected to a limited review by us, as required under the Regulation 23 of SEBI (Infrastructure Investments Trusts) Regulations, 2014 as amended from time to time read with SEBI Circular No CIR/IMD/DF/127/2016 date November 29, 2016.

[THIS SPACE INTENTIONALLY LEFT BLANK]



SRBC&COLLP

Chartered Accountants

The financial results for the period ended from November 1, 2021 to March 31, 2022 included as comparative financial information in the accompanying consolidated financial results, have been approved by the Investment Manager's Board of Directors, but have not been subject to audit.

For S R B C & CO LLP Chartered Accountants

ICAI Firm Registration Number: 324982E/E300003

per Amit Singh

Partner

Membership No.: 408869 UDIN: 23408869BGXKKT5790

Place: Pune

Date: May 25, 2023

Anzen India Energy Yield Plus Trust SEBI Registration Number: IN/InvIT/21-22/0020 AUDITED CONSOLIDATED FINANCIAL RESULTS FOR THE QUARTER AND YEAR ENDED 31 MARCH 2023

(All amounts in INR million, except as stated)

	, · · · · · · · · · · · · · · · · · · ·	,	(All amounts in INR in		
Sr. No	Particulars	Quarter ended			
	,	(Refer note 2 and 3)	(Refer note 2 and 3)	(Refer note 2 and 3	
		31-Mar-2023	31-Dec-2022	31-Mar-2023	
		Audited	Unaudited	Audited	
1	Income				
	Revenue from contracts with customers	597,84	338.85	936.6	
	Income from investment in mutual fund	24.46	26.91	51.3	
	Interest income on investment in fixed deposits	4.22	4.40	8.6	
	Other income	1.78	0.74	2.5	
	Total income	628.30	370.90	999.2	
2	Expenses				
	Operation and maintenance expense	23.31	7,29	30.	
	Employee benefits expense	4.59	2.20	6.	
	Finance costs	156.12	283.08	439.	
	Depreciation expense	491.62	278.51	770.	
	Investment management fees	16.00	8.18	24.	
	Project management fees	5.17	5.36	. 10.	
	Insurance expenses	14.99	5.88	20.	
	Legal and professional fees	25.08	10.51	35.	
	Annual listing fee	23.00	2.62	2.	
		•	2.62	2.	
	Rating fee				
	Valuation expenses	0.28	0.62	0	
	Trustee fee	0.30	0.34	. 0.	
	Payment to auditors		2.50	_	
	- Statutory audit fees	1.23	2.50	3	
	- Other services (including certifications)	0.02	<u>*</u>	, 0	
1	Other expenses	4.95	2.87	7.	
	Total expenses	743.66	612.62	1,356.	
3	Loss before tax and exceptional item (1-2)	(115.36)	(241.72)	(357.0	
4	Exceptional items	-			
5	Loss before tax (3 ± 4)	(115.36)	(241.72)	· (357.0	
6	Tax expense	0000			
	(i) Current tax	(26,21)	(11.63)	(37.8	
	(ii) Deferred tax	-			
	Net loss for the period/year after tax (5 \pm 6)	(89.15)	(230.09)	(319.	
8	Other Comprehensive Income				
	Items that will not be reclassified to profit or loss	(0.03)	0.02	(0.0	
	Total Comprehensive Income for the period/year (7 ± 8)	(89.18)	(230.07)	(319.)	
	Loss for the period/year				
	Attributable to :				
3	Unit holders	(89.15)	(230.09)	(319.	
	Non-Controlling interest	(05.13)	(230.03)		
	Total comprehensive income for the period/year:				
	Attributable to :		·		
- 1	Unit holders	(89.18)	(230.07)	(319.2	
ì	Non- Controlling interest	(83.12)	(230.07)	(313.	
,	Foreigner par unit /De par unit				
	Earnings per unit (Rs. per unit)				
l	(refer note E under additional disclosures)				
i	-Basic	(1.46) (1.46)	(3.77) (3.77)	(5.2	
	-Diluted			· (5.2	

Additional disclosure as per SEBI circular SEBI/HO/DDHS/DDHS/CIR/P/2018/71 dated April 13, 2018

Sr. No.	Particulars	Quarter ended Quarter ended (Refer note 2 and 3)		Year ended (Refer note 2 and 3)
		31-Mar-2023	31-Dec-2022	31-Mar-2023
		Audited	Unaudited	Audited
1	Asset Cover (in times) (Refer note 10)	3.14	3.28	3.14
2	Debt Equity Ratio (in times) (Refer note 10)	0.49	0.48	0.49
3	Debt Service Coverage Ratio (in times) (Refer note 10)	3.41	1.13	1.94
4	Interest Service Coverage Ratio (In times) (Refer note 10)	3.41	1.13	1.94
5	Net worth (INR in Million) (Refer note 10)	15,109.60	15,393.01	15,109.60

INITIAL FOR IDENTIFICATION BY




S. R. B. C. & CO. LLP



Notes

- 1 The above Audited consolidated financial results for the quarter ended 31 March 2023 and period ended from 11 November 2022 to 31 March 2023 has been reviewed by the Audit Committee and approved by the Board of Directors of Edelweiss Real Assets Managers Limited ('Investment Manager') at their respective meetings held on 25 May, 2023.
- The audited consolidated financial results comprises of the consolidated Statement of Profit and Loss, explanatory notes thereto and the additional disclosures as required in paragraph 6 of Annexure A to the SEBI Circular No. CIR/IMD/DF/127/2016 dated 29 November 2016 ("SEBI Circular") of Anzen India Energy Yield Plus Trust (the "InvIT" or "Trust") for the quarter ended 31 March 2023 and period ended 11 November 2022 to 31 March 2023 ("consolidated financial results") being submitted by the Trust pursuant to the requirements of Regulation 23 of the SEBI (Infrastructure Investment Trusts) Regulations, 2014, as amended from time to time read with SEBI Circular ("InvIT Regulations)." The quarter ended 31 March 2023 consolidated financial results are the derived figures between the audited figures in respect of period ended from 11 November 2022 and 31 March 2023 and the published year to date figures upto 31 December 2022, which were subjected to limited review. The financial results for the period ended from November 1, 2021 to March 31, 2022 included as comparative financial information in the accompanying consolidated financial results, have been approved by the Investment Manager's Board of Directors, but have not been subject to audit.
- 3 Anzen India Energy Yield Plus Trust has acquired the entire equity share capital of Darbhanga Motihari Transmission Company Limited ('DMTCL') and NRSS XXXI(B) Transmission Limited ('NRSS') from Edelweiss Infrastructure Yield Plus ('EIYP') pursuant to share purchase agreement dated on 1 November 2022 and subsequent closing on 11 November 2022. Accordingly, the audited consolidated financial information is presented for the year ended 31 March 2023 and comparative periods are not presented.
- 4 Pursuant to the approval of Board of Directors of the Investment Manager, the Trust has appointed Sekura Energy Private Limited ('SEPL') as Project Manager for all Project SPVs. As per the Project Implementation and Management Agreement dated 1 November 2022, the Project Manager is entitled to fees at 15% of gross operation and maintenance expenses (excluding insurance and statutory costs) incurred by each SPV per annum plus Goods and Services Tax at rate as applicable effective from the closing date i.e. 11 November 2022. There are no changes in the methodology of computation of fees paid to Project Manager.
- 5 Investment manager fee has been considered based on the Investment Management Agreement dated 8 December 2021. The Investment manager fee is INR 55 million per annum plus Goods and Services Tax at rate as applicable which is allocated to each Project SPV equally. There are no changes in the methodology of computation of fees paid to Investment Manager.
- 6 The Board of Directors of the Investment Manager approved a distribution of Rs. 2.42 per unit for the quarter ended 31 March 2023 to be paid on or before 15 days from the date of declaration.
- 7 The Trust raised funds of INR 7,500 million through initial issue of units on 11 November 2022 on private placement basis.
- 8 The Trust has allotted 7500 Secured, Rated, Listed, Redeemable, Non-Convertible Debentures of face value of INR 1 million each for an aggregate amount of INR 7,500 million on 1 December 2022 on private placement basis.
- 9 The Trust was registered as an irrevocable trust under the Indian Trusts Act, 1882 on 1 November 2021 and as an Infrastructure Investment Trust under the Securities and Exchange Board of India (Infrastructure Investment Trusts) Regulations, 2014 on 18 January 2022.
- 10 Formulae for computation of ratios are as follows:
 - i. Asset cover = Total Assets/(Long Term Borrowings + Interest accrued on Long term debt)
- ii. Debt Equity Ratio = Long Term Borrowings/ (Unitholders' Equity+Retained Earnings)
- iii. Debt Service Coverage Ratio = Earnings before Interest, Depreciation and Tax / (Interest Expense + Principal Repayments made during the period)
- iv. Interest Service Coverage Ratio = Earnings before Interests, Depreciation and Tax / Interest Expense
- v. Net worth = Unitholders' Equity+Retained Earnings





A) Statement of Net Distributable Cash Flows (NDCFs) of Anzen India Energy Yield Plus Trust

(All amounts in INR million, except as stated)

	1	An amounts in live mi	····
Description	Quarter ended (Refer	Quarter ended	Year ended
	note 2 and 3)	(Refer note 2 and 3)	(Refer note 2 and 3)
	31-Mar-2023	31-Dec-2022	31-Mar-2023
	Audited	Unaudited	Audited
Inflow from Draiget CDV Distributions			****
Inflow from Project SPV Distributions	527.40	185.47	747 07
Cash flows received from SPVs in the form of interest / accrued interest / additional interest	527.40	103.47	712.87
Add: Cash flows received from SPVs in the form of dividend	~	675.00	525.00
Add: Cash flows from the SPVs towards the repayment of the debt provided to the SPVs by the Anzen	~	626.00	626.00
Trust and/ or redemption of debentures issued by SPVs to the Anzen Trust			
Add: Cash flows from the SPVs through capital reduction by way of a buy back or any other means as	-	, -	*
permitted, subject to applicable law	1		
Inflow from Investments / Assets	+		
Add: Cash flows from sale of equity shares or any other investments in SPVs adjusted for amounts	*	. ~	-
reinvested or planned to be reinvested			
Add: Cash flows from the sale of the SPVs not distributed pursuant to an earlier plan to reinvest, or if		-	-
such proceeds are not intended to be invested subsequently			
Inflow from Liabilities	-		
Add: Cash flows from additional borrowings (including debentures / other securities), fresh issuance of	-	15,000.00	15,000.00
units, etc.			
Other Inflows			
Add: Any other income accruing at the Anzen Trust and not captured above, as deemed necessary by	1	27.98	35.09
the Investment Manager, including but not limited to interest / return on surplus cash invested by the			
Anzen Trust			
Total cash inflow at the Anzen Trust level (A)	534.51	15,839.45	16,373.96
Outflow for Anzen Trust Expenses / Taxes			
Less: Any payment of fees, interest and expenses incurred at the Anzen Trust, including but not limited		(117.31)	(438.76)
to the fees of the Investment Manager, Project Manager, Trustee, Auditor, Valuer, Credit Rating			
Agency, etc.			
Less: Income tax (if applicable) for standalone Anzen Trust and / or payment of other statutory dues	(3.11)	(11.94)	(15.05)
Dublian for Labilities			
Outflow for Liabilities			
Less: Repayment of third-party debt (principal) / redeemable preference shares / debentures, etc., net of any debt raised by refinancing of existing debt	-		•
Less: Net cash set aside to comply with borrowing requirements such as DSRA, minimum cash balance,		(155.00)	(155.00)
etc.		(123.00)	(155.00)
Outflow for Assets			
Less: Amount invested in any of the SPVs		(15,071.00)	(15,071.00)
Less: Amounts set aside to be invested or planned to be invested, as deemed necessary by the		(15,071.00)	(13,671.00)
Investment Manager in compliance with the InvIT Regulations	-		
Less: Investments including acquisition of other SPVs		_	_
Other Outflows			
Less: Any provision or reserve deemed necessary by the Investment Manager for expenses which may	167.20	(269.67)	(102.47)
be due in future	107.20	(205.07)	(102.47)
Add / Less: Amounts added/ retained in accordance with the transaction documents or the loan agreements in relation to the Anzen Trust		1	
			·
Less: Any other expense of the Anzen Trust not captured herein as deemed necessary by the Investment Manager	-	-	-
Add / Less: Any other adjustment to be undertaken by the Board to ensure that there is no double	*	•	-
counting of the same item for the above calculations	(157.36)	(15,624.92)	/1E 702 201
Not Distributable Cash Flows (C) = (A+P)	<u> </u>	<u> </u>	(15,782.28)
Net Distributable Cash Flows (C) = (A+B)	377.15	214.53	591.68

^{*} Rs 195.92 million distribution has been made during the year.

INITIAL FOR IDENTIFICATION BY

S. R. B. C. & CO. LLP

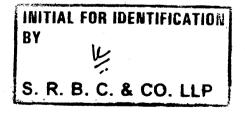


B) Statement of Net Distributable Cash Flows (NDCFs) of underlying SPVs

i) Darbhanga - Motihari Transmission Company Limited ('DMTCL')

Description	Quarter ended	Quarter ended	Year ended
	31-Mar-2023	31-Dec-2022	31-Mar-2023
,	Audited	Unaudited	Audited
Profit after tax as per profit and loss account (standalone) (A)	(136.89)	(111.81)	(248.70)
Reversal of Distributions charged to P&L	-		
Add: Interest (including interest on unpaid interest, if any) on loans availed from / debentures issued	310.10	81.84	391.94
to the Anzen Trust, as per profit and loss account			
Adjustment of Non-cash items	1		
Add: Depreciation, impairment (in case of impairment reversal, same will be deducted) and	157.65	89.31	246.96
amortisation as per profit and loss account.	1		
Add / less: Any other item of non-cash expense / non-cash income (net of actual cash flows for these	•	*	•
items), including but not limited to			
Any decrease/increase in carrying amount of an asset or a liability recognised in profit and loss	(8.17)	(0.64)	(8.81)
account on measurement of the asset or the liability at fair value;			
• Interest cost as per effective interest rate method (difference between accrued and actual paid);	(1.68)	75.26	73.58
Deferred tax, lease rents, provisions, etc.	(0.19)	3.69	3.50
Adjustments for Assets on Balance Sheet	w		
Add / less: Decrease / increase in working capital	101.72	287.26	388.98
Add / less: Loss / gain on sale of assets / investments	(4.85)	(3.67)	(8.52)
Add: Net proceeds (after applicable taxes) from sale of assets / investments adjusted for proceeds	-	-	÷ ·
reinvested or planned to be reinvested.			
Add: Net proceeds (after applicable taxes) from sale of assets / investments not distributed pursuant	- ·	-	~,
to an earlier plan to reinvest, if such proceeds are not intended to be invested subsequently.		A STATE OF S	
Less: Capital expenditure, if any.	(2.93)	(4.09)	(7.02)
Less: Investments made in accordance with the investment objective, if any.	-	-	-
Adjustments for Liabilities on Balance Sheet	-]		
Less: Repayment of third-party debt (principal) / redeemable preference shares / debentures, etc., net	_	-	•
of any debt raised by refinancing of existing debt.	1		
Less: Net cash set aside to comply with borrowing requirements such as DSRA, minimum cash balance,	- 1	-]	
etc.		1	
Add: Proceeds from additional borrowings (including debentures / other securities), fresh issuance of	- 1	- 1	-
equity shares / preference shares, etc.			
Less: Payment of any other liabilities (not covered under working capital)		.	-
Other Adjustments	- 1		
Less: Any provision or reserve deemed necessary by the Investment Manager for expenses / liabilities	-	- 1	
which may be due in future.			
Add / less: Amounts added or retained in accordance with the transaction documents or the loan	(104.56)	(280.77)	(385.33)
agreements in relation to the SPVs.			•
Add / less: Any other adjustment to be undertaken by the Board to ensure that there is no double	-	*	-
counting of the same item for the above calculations.		erreces	
Add: Such portion of the existing cash balance available, if any, as deemed necessary by the	- 1	-	-
Investment Manager in line with the InvIT Regulations.			
Total Adjustments (B)	447.09	248.19	695.28
Net Distributable Cash Flows (C) = (A+B)	310.20	136.38	446.58

During the period, amount being at least 90% has already been distributed to Anzen.





ii) NRSS XXX1(B) Transmission Limited ('NRSS')

Description	Quarter ended	Quarter ended	Year ended
	31-Mar-2023	31-Dec-2022	31-Mar-2023
	Audited	Unaudited	Audited
Profit after tax as per profit and loss account (standalone) (A)	(77.95)	(89.41)	(167.36)
Reversal of Distributions charged to P&L	,,,,,,,,,,,,,,,,,,,,,,,,,,,,,,,,,,,,,,,	((20/100)
Add: Interest (including interest on unpaid interest, if any) on loans availed from / debentures issued	214.74	72.73	287.47
to the Anzen Trust, as per profit and loss account			
Adjustment of Non-cash items	- 1		
Add: Depreciation, impairment (in case of impairment reversal, same will be deducted) and	89.41	50.67	140.08
amortisation as per profit and loss account.			
Add / less: Any other item of non-cash expense / non-cash income (net of actual cash flows for these	.		
items), including but not limited to			
Any decrease/increase in carrying amount of an asset or a liability recognised in profit and loss	(3.73)	0.37	(3.36)
account on measurement of the asset or the liability at fair value;			, ,
• Interest cost as per effective interest rate method (difference between accrued and actual paid);	-	58.50	58.50
Deferred tax, lease rents, provisions, etc.	(0.13)	1.19	1.06
Adjustments for Assets on Balance Sheet	· · · · · · · · · · · · · · · · · · ·		
Add / less: Decrease / increase in working capital	31.45	167.62	199.07
Add / less: Loss / gain on sale of assets / investments	(3.93)	(2.42)	(6.35)
Add: Net proceeds (after applicable taxes) from sale of assets / investments adjusted for proceeds	. 1	`.	· · · · · · · · · · · · · · · · · · ·
reinvested or planned to be reinvested.			
Add: Net proceeds (after applicable taxes) from sale of assets / investments not distributed pursuant			
to an earlier plan to reinvest, if such proceeds are not intended to be invested subsequently.			
Less: Capital expenditure, if any.		~	
Less: Investments made in accordance with the investment objective, if any.		· .	-
Adjustments for Liabilities on Balance Sheet	· •		
Less: Repayment of third-party debt (principal) / redeemable preference shares / debentures, etc., net	-	•	
of any debt raised by refinancing of existing debt.			
Less: Net cash set aside to comply with borrowing requirements such as DSRA, minimum cash balance,	-	-	•
etc.			,
Add: Proceeds from additional borrowings (including debentures / other securities), fresh issuance of	•		-
equity shares / preference shares, etc.			
Less: Payment of any other liabilities (not covered under working capital)	-	-	
Other Adjustments	~		
Less: Any provision or reserve deemed necessary by the Investment Manager for expenses / liabilities	-	*	•
which may be due in future.			
Add / less: Amounts added or retained in accordance with the transaction documents or the loan	(54.16)	(142.47)	(196.63)
agreements in relation to the SPVs.			
Add / less: Any other adjustment to be undertaken by the Board to ensure that there is no double	-		•
counting of the same item for the above calculations.			
Add: Such portion of the existing cash balance available, if any, as deemed necessary by the	- '	•	
Investment Manager in line with the InvIT Regulations.			
Total Adjustments (B)	273.65	206.19	479.84
Net Distributable Cash Flows (C) = (A+B)	195.70	116.78	312.48

During the period, amount being at least 90% has already been distributed to Anzen.

INITIAL FOR IDENTIFICATION BY

S. R. B. C. & CO. LLP



C) Contingent liabilities

Particulars		As at	As at
·	Γ	31-Mar-2023	31-Dec-2022
		Audited	Unaudited
Other matters (refer note below)		78.43	78.43
	.		

- During the financial year 2016-17, land owners have filed a case with the District Court, Ludhiana, Punjab towards compensation for the value of land over which the transmission line is passing. The Group is of the view that required amount of compensation to these landowners have already been paid and no further compensation is payable. Based on the legal advice, the Group does not anticipate any liability against the same and has disclosed a contingent liability of INR 61.65 million.
- ii) During the financial year 2020-21, land owners have filed a case with the Civil Court, Pehowa, Haryana towards compensation for costs incurred on account of transmission line passing. The Group is of the view that required amount of compensation to these landowners have already been paid and no further compensation is payable. Based on the legal advice, the Group does not anticipate any liability against the same and has disclosed a contingent liability of INR 2 million.
- During the financial year FY 2018-19 and FY 2019-20, Power Grid Corporation of India Limited claimed recovery of Interest During Construction ("IEDC"), Incidental Expenses During Construction ("IEDC") and transmission charges respectively on account of delay in commissioning of transmission lines by the Group. The Group is of the view that the delay in commissioning of transmission lines was due to force majeure events which were beyond the control of the Company. Central Electricity Regulatory Commission concluded in another matter through order dated 29/03/2019 passed in Petition No. 195/MP/2017 that delay in commissioning was not due to reasons attributable to the Company. Based on the legal advice, the Group does not anticipate any liability against the same and has disclosed a contingent liability of INR 14.78 million.

D) Statement of Commitments

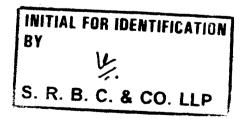
The Group has entered into transmission services agreement (TSA) with long term transmission customers pursuant to which the Group has to transmit power of contracted capacity and ensure minimum availability of transmission line over the period of the TSA. The TSA contains provision for penalties in case of certain defaults.

E) Statement of Earnings per unit:

Basic earnings per unit amounts are calculated by dividing the loss for the period attributable to Unit holders by the weighted average number of units outstanding during the period.

Diluted earnings per unit amounts are calculated by dividing the loss attributable to unit holders by the weighted average number of units outstanding during the period plus the weighted average number of units that would be issued on conversion of all the dilutive potential units into unit capital.

Quarter ended	Quarter ended	Year ended
(Refer note 2 and 3)	(Refer note 2 and 3)	(Refer note 2 and 3)
31-Mar-2023	31-Dec-2022	31-Mar-2023
Audited	Unaudited	Audited
(89.15)	(230.09)	(319.24)
61.04	61.04	61.04
(1.46)	(3.77)	(5.23)
	(Refer note 2 and 3) 31-Mar-2023 Audited (89.15) 61.04	(Refer note 2 and 3) (Refer note 2 and 3) 31-Mar-2023 31-Dec-2022 Audited Unaudited (89.15) (230.09)





F) Statement of Related Party Transactions:

I. List of related parties as per the requirements of Ind-AS 24 - Related Party Disclosures

a) Entity with control over the Trust

Edelweiss Infrastructure Yield Plus

b) Entity with significant influence over the Trust

Sekura Energy Private Limited (SEPL) - Sponsor and Project Manager Edelweiss Real Assets Managers Limited (ERAML) - Investment Manager Edelweiss Financial Services Limited - Ultimate holding company of ERAML

II. List of related parties as per Regulation 2(1)(zv) of the InvIT Regulations

a) Parties of Anzen India Energy Yield Plus Trust

Sekura Energy Private Limited (SEPL) - Sponsor and Project manager Edelweiss Real Assets Managers Limited (ERAML) - Investment Manager Axis Trustee Services Limited (ATSL) - Trustee of Anzen India Energy Yield Plus Trust

b) Promoters of the parties to specified in (a) above

Edelweiss Infrastructure Yield Plus Edelweiss Alternative Asset Advisors Limited (w.e.f 29 March 2023) Edelweiss Securities and Investments Private Limited (upto 28 March 2023) Axis Bank Limited Promoters of SEPL Promoters of ERAML Promoters of ERAML Promoters of ATSL

c) Directors of the parties specified in (a) above

i) Directors of SEPL

Avinash Prabhakar Rao Sushant Sujir Nayak Tharuvai Venugopal Rangaswami

ii) Directors of ERAML

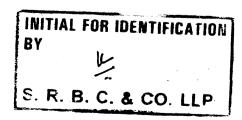
Venkatchalam Ramaswamy
Subahoo Chordia
Sunil Mitra
Prabhakar Panda (ceased to be director w.e.f. 1 April 2023)
Ranjita Deo
Shiva Kumar
Bala C Deshpande (appointed as director w.e.f. 1 April 2023)

iii) Key Managerial Personnel of ERAML

Ranjita Deo (Whole Time Director and Chief Investment Officer) Vaibhav Doshi (Chief Financial Officer) (w.e.f. 1 February 2023) Jalpa Parekh (Company Secretary)

iv) Directors of ATSL

Deepa Rath Rajesh Kumar Dahiya Ganesh Sankaran





III. Related party transactions:

(All amounts in INR million, except as stated)

Particulars	Quarter ended	Quarter ended	Year ended
	(Refer note 2 and 3)	(Refer note 2 and 3)	(Refer note 2 and 3)
	31-Mar-23	31-Dec-22	31-Mar-23
	Audited	Unaudited	Audited
Issue of units			
Edelweiss Infrastructure Yield Plus	-	9,380.00	9,380.00
Sekura Energy Private Limited		2,380.00	2,380.00
Axis Bank Limited	-	500.00	500.00
Issue of NCD	·		
Axis Bank Limited	~	3,000.00	3,000.00
Interest expense on NCD			,
Axis Bank Limited	59.25	20.41	79.66
Project Implementation and Management			
Sekura Energy Private Limited	5.17	5.36	10.53
Shared service cost			
Sekura Energy Private Limited	13.60	5.23	18.83
Unit placement fees			•
Edelweiss Financial Services Limited	*	11.09	11.09
Arranger fees for NCD facilities			
Axis Bank Limited	•	8.89	8.89
Distribution to unit holders			
Edelweiss Infrastructure Yield Plus	116.31		116.31
Sekura Energy Private Limited	29.51	-	29.51
Axis Bank Limited	3.97	•	3.97
Reimbursement of expenses			
Sekura Energy Private Limited	15.31	87.14	102.45
Edelweiss Alternative Asset Advisors Limited	0.05	•	0.05
Avinash Prabhakar Rao	0.07	0.00*	0.07
Investment management fees			
Edelweiss Real Assets Managers Limited	16.00	8.18	24.18
Trustee fees	·		
Axis Trustee Services Limited	0.02	0.24	0.26

INITIAL FOR IDENTIFICATION BY

S. R. B. C. & CO. LLP



IV. Related party balances:

Particulars	As at	As at	
	31-Mar-23	31-Dec-22 (Receivable/ (payable))	
	(Receivable/ (payable))		
	Audited	Unaudited	
Trade payables			
Sekura Energy Private Limited	(31.85)	(102.53)	
Edelweiss Real Assets Managers Limited	(10.49)	(8.18)	
Axis Trustee Services Limited	(0.26)	(0.24)	
Edelweiss Alternative Asset Advisors Limited	(0.05)	*	
Unit placement fees	111111111111111111111111111111111111111		
Edelweiss Financial Services Limited	•	(11.09)	
Other financial liabilities			
Edelweiss Infrastructure Yield Plus	(628.93)	(1,116.67)	
Interest payable on NCD	1		
Axis Bank Limited	(0.66)	(0.66)	
	1	-	

^{*} amounts below INR 0.01 million

Details in respect of related party transactions involving acquisition of InvIT assets as required by Para 4.4(b)(iv) of Section A of Annexure A to SEBI Circular dated 20 October 2016 are as follow:

For the year ended March 31, 2023:

No acquisition during the year ended 31 March 2023.

12 Changes in Accounting policies

There is no change in the Accounting policy of the Group for the year ended 31 March 2023.

13 Figures for previous periods have been regrouped / reclassified wherever considered necessary.

For and behalf of the Board of Directors of Edelweiss Real Assets Managers Limited (as Investment Manager of Anzen India Energy Yield Plus Trust)



Whole Time Director and Chief Investment Officer

DIN No.: 09609160 Place: Mumbai Date: May 25, 2023



